

Stock Code: 3259

## Solid State System Co., Ltd.

# 2021 Annual Report

Published on: April 30, 2022

Check the Annual Report at:http://mops.tse.com.tw Company Website:http://www.3system.com.tw  I. Name, Title, Telephone Number and Email of Spokesperson and Acting Spokesperson Spokesperson: Tim Hu Title: President Tel.:(03)552-6533 Email:spokesman@3system.com.tw

Acting Spokesperson: Cheng Liu Title: Vice President of R&D Tel.:(03)552-6568 Email:spokesman@3system.com.tw

- II. Company Address and Telephone Number Company Address: 5F.-1, No.22, Taiyuan St., Tai Yuen Hi-Tech Industrial Park, Zhubei City, Hsinchu County, 30288, Taiwan (R.O.C.) Tel.:(03)552-6568 Fax:(03)552-6560
- III. Name, Address, Website and Telephone Number of the Share Registrar: Name: The Brokerage Registry and Transfer Services Department of Master Link Securities Corp.
  Address: 1F Underground., No. 35, Ln. 11, Guangfu N. Rd., Songshan Dist., Taipei City 105410, Taiwan (R.O.C.) Tel.:(02)2768-6668
  Website:http://www.masterlink.com.tw
- IV. The Name of CPAs, the Name, Address, Website and Telephone Number of the Accounting Firm for the Most Recent Annual Financial Report
  Name of CPA: Grace Lu and Alen Yu
  Name of Accounting Firm: KPMG Taiwan
  Address: No. 11, Prosperity Road I, Hsinchu Science Park, Hsinchu City 300091, Taiwan (R.O.C.)
  Tel.:(03)579-9955
  Website:http://www.kpmg.com.tw
- V. The Name of Any Exchanges where the Company's Securities are Traded Offshore, and the Method by which to Access Information on Said Offshore Securities: None
- VI. Company Website: http://www.3system.com.tw

## Table of Contents

Chap	pter 1. Letter to Shareholders	1
Chap	oter 2. Company Profile	3
I.	Date of Incorporation	3
II.	Company History	3
Chap	oter 3. Corporate Governance Report	6
I.	Organizational System	6
II.	Information on the Directors, President, Vice Presidents, Assistant Vice Presidents, and Heads of Divisions and Branch Units	8
III.	Remuneration Paid During the Most Recent Fiscal Year to Directors (Including Independent Directors), the President and Vice Presidents	18
IV.	Implementation of Corporate Governance	24
V.	Information on CPA Professional Fees	60
VI.	Information on Replacement of CPAs	60
VII.	The Company's Chairman, President or any Managerial Officer in Charge of Finance or Accounting Matters Has in the Most Recent Year Held a Position at the Accounting Firm of Its Certified Public Accountant or at an Affiliated Enterprise of Such Accounting Firm	60
VIII.	The State of Any Transfer of Equity Interests And/or Pledge of or Change in Equity Interests by a Director, Supervisor, Managerial Officer, or Shareholder with a Stake above More than 10 Percent During the Most Recent Fiscal Year or During the Current Fiscal Year up to the Date of Publication of the Annual Report	61
IX.	Relationship Information, if Among the Company's 10 Largest Shareholders Any One is A Related Party or A Relative Within the Second Degree of Kinship of Another	62
Х.	Total Number of Shares and Total Equity Stake Held in Any Single Enterprise by the Company, Its Directors, Managerial Officers, and Any Companies Controlled Directly or Indirectly by the Company	63
Chap	oter 4. Capital Overview	64
I.	Capital and Shares	64
II.	Issuance of Corporate Bonds	71
III.	Issuance of Preferred Shares	71
IV.	Issuance of Global Depository Receipts	71
V.	Employee Share Subscription Warrants	71
VI.	New Restricted Employee Shares	71
VII.	Issuance of New Shares in Connection with Mergers or Acquisitions or with Acquisitions of Shares of Other Companies	71
VIII.	Capital Utilization Plan and Its Implementation	71
Chap	oter 5. Operational Highlights	73
I.	Business Activities	73
II.	Overview of Market, Production and Sale	88

III.	Information on Employees for the Most Recent Two Fiscal Years and during the Current Fiscal Year Up to the Date of Publication of the Annual Report	100
IV.	Disbursements for Environmental Protection	101
V.	Labor Relations	101
VI.	Cyber Security Management	103
VII.	Important Contracts	104
Chaj	pter 6. Financial Overview	105
I.	Condensed Balance Sheets and Statements of Comprehensive Income for the Most Recent Five Fiscal Years	105
II.	Financial Analysis for the Most Recent Five Fiscal Years	109
III.	Audit Committee's Review Report on Financial Statements for the Most Recent Fiscal Year	113
IV.	Financial Statements for the Most Recent Fiscal Year	113
V.	Parent Company Only Financial Statements for the Most Recent Year Audited and Attested by CPAs	113
VI.	If the Company or its Affiliates have Experienced Financial Difficulties in the Most Recent Fiscal Year or During the Current Fiscal Year up to the Date of Publication of the Annual Report, the Annual Report shall Explain how Said Difficulties will Affect the Company's Financial Situation	113
Chaj	pter 7. Review and Analysis of Financial Position and Financial Performance, and Risk Issues	114
I.	Analysis of Financial Position	114
II.	Analysis of Financial Performance	114
III.	Cash Flow Analysis	115
IV.	Effect on Financial Operations of Any Major Capital Expenditures during the Most Recent Fiscal Year	115
V.	Reinvestment Policy for the Most Recent Fiscal Year, Main Reasons for Profits/Losses Generated Thereby, Plan for Improving Reinvestment Profitability, and Investment Plans for the Coming Year	115
VI.	Risk Analysis and Assessment	116
VII.	Other Important Matters	122
Chaj	pter 8. Special Disclosure	123
I.	Information on Affiliates	123
II.	Private Placement of Securities during the Most Recent Fiscal Year and during the Current Fiscal Year Up to the Date of Publication of the Annual Report	124
III.	Holding or Disposal of Shares in the Company by Subsidiaries during the Most Recent Fiscal Year and during the Current Fiscal Year Up to the Date of Publication of the Annual Report	124
IV.	Other Supplementary Information	124
V.	Any Event That Has A Significant Impact on Shareholders' Equity or Securities Prices as Prescribed by Article 36, Paragraph 3, Subparagraph 2 of the Securities and II	124

Exchange Act That Have Occurred in the Most Recent Fiscal Year Up to the Date of Publication of the Annual Report

#### Chapter 1. Letter to Shareholders

The company's revenue for the year 2021 was NT\$692,352 thousand, with an overall gross margin of approximately 33% and net profit after tax of NT\$1,158 thousand. Looking back on 2021, the sales of Audio products increased as the demand for working from home increased due to the impact of the COVID-19 pandemic. However, the sales of USB Flash Controller and MEMS microphone grew little resulting from the shortage of wafers and the impact from the end market. As a result, the overall operating income increased slightly by 6% compared with 2020; Operating expenses decreased by 18% compared with 2020 due to the joint efforts of all employees for cost saving; Overall, 2021 operation result is break even.

In terms of NAND Flash controller IC, the company will launch a new generation of costcompetitive USB3.2 Gen I controller IC this year, which can meet the specification requirements of future advanced generations of 3D NAND. In terms of NAND Flash SSD solutions, the company will continue supporting next-generation 3D NAND, such as 128 layer and above, for use in SSD solutions with SATA interfaces , and developing SSD solutions with PCIe interfaces adapting advanced generations of 3D NAND such that the company can vigorously expand into a bigger solid-state drive (SSD) application market. As affected by the continuous shortage of foundry wafer supply since the second half of 2020 and the sharp rise in packaging prices and the increase in wafer prices in 2021, the revenue from controller IC-related products was continuously affected adversely, and there was pressure on product margin too. In terms of long-term product development and planning for the NAND Flash application market, the company will continue to make steady progress following the product strategies and marketing strategies of major customers.

In terms of Audio IC, due to the impact of the U.S.-China trade war in the second half of 2021, the sales of products in the overall consumer market suffered a serious decline after Amazon removed many overseas e-commerce companies from its shelves, and experiencing problems of shipping and port congestion. Among which, the audio market in which the company engages in is inevitably affected. However, thanks to our strong vendor/customer relationship and reputation over the years, the company still maintained a good performance in the first half of the year. Although the revenue began to decline in the second half of the year, we finally achieved growth in Audio products in 2021 compared with 2020. In terms of product promotion, the company has launched a new 24 Bit CODEC high-quality audio IC. With our efforts on development and promotion, customers have adopted such IC for the design of future new audio end products, which is expected to lay a foundation for our future revenue. In 2022, the Company expects that the proportion of new product shipments will gradually increase to achieve better product competition position and market reputation. In the face of multiple adverse factors in the market in 2022, the company is expected to recover shipments in the second half of the year according to customers feedback and their forecast of market rebound in the post-pandemic era. In the long run, we will continue to plan and develop IC products for new audio application markets.

In terms of MEMS microphone, we have developed various MEMS Sensor chips with our own technologies, patents and designs, , and corresponding analog PreAmp and digital ASIC chips. For the MEMS Sensor, there are 1100 x 1100um, 850 x 850um and 700 x 700um three types of MEMS sensor in mass production, including MEMS sensor with high anti air pressure structure, and plans to develop 1400 x 1400um MEMS sensor with higher SNR; for the corresponding ASIC, there are standard analog and anti-RF enhanced analog and digital ASIC in mass production, and have completed analog and digital ASIC that meet the automotive AEC-Q100/Q103 specifications, and planed to develop differential interface analog ASIC, high AOP digital ASIC and high SNR digital ASIC . The back-end packaging and testing will deepen the cooperative relationship with existing manufacturers. Since there are many types of product specifications, mass production of packaging will be categoried and distributed to different cooperative manufacturers for higher efficient

production to meet the continuous growth of market demand for different applications. 3S MEMS microphone has earned a good reputation in TWS headset and ANC application market. The sales of 3S MEMS Microphones have experienced significant growth in the Smart TV application market, and there are a couple of designed win cases after some serious promotion to brand name car manufacturers. In addition to continuously optimizing the performance of various application-oriented MEMS Sensor chips and corresponding ASIC chips , 3S will also launch new interface and more cost-effective products according to market demand. As for the promotion progress in the fields of ANC headphones, smart TVs, smart applications, security monitoring, and automotive applications, some customers already adopted 3S MEMS microphoens for use in mass production, while some others are in the sample evaluation stage; so it is expected that the revenue of MEMS microphones this year will increase compared with last year.

In terms of audio products, the company has successively developed Hybrid TWS true wireless Bluetooth and neckband active noise cancelling headset solutions with high noise reduction rate, whose noise reduction performance and production yield are higher than the typical industry level. This year, we aim to win orders from earphone brand customers and earphone ODM manufacturers.

We believe that with the efforts of all our colleagues and the support of our shareholders, the company will strive to grow continuously in 2022 and create benefits to the greatest extend for our shareholders.

Finally, thank you again for your support and encouragement. Thank you!

Chairman Jeffrey Lin President Tim Hu

### Chapter 2. Company Profile

- I. Company Profile Date of establishment: November 26, 1998
- II. Corporate history

orporate histo	1 y
Nov.1998	Company established. Authorized capital: NTD 200,000,000. Paid-in capital: NTD 60,000,000
Dec.1998	Permitted to enter the new-venture incubation center of ITRI and
	started operation.
May.2000	The first product compact flash controller IC started mass
5	production. Write speed is 2.5 times faster than that of the fastest
	solution of all the competitors worldwide
Oct.2000	USB flash disk controller IC mass production
Mar.2002	Worldwide first 4-level cell MLC based NAND compact flash
	controller IC mass production
Dec.2002	Awarded by SBIR plan from Ministry of Economic Affairs
Mar.2003	Public offering approved
Oct.2003	USB 2.0 NAND flash controller IC mass production
Jan.2004	Registration completed in OTC
Mar.2005	Succeeded in design SD card controller IC with company own IP
Jun.2005	Succeeded in design USB 2.0 linear fingerprint sensor controller
	IC by cooperate with Authentec of US
Jul.2005	Audio SoC controller with class-D amplifier started mass
	production
Nov.2007	USB multimedia controller IC started mass production
Dec.2007	Public listed in OTC
Sep.2008	Private placement introduced for bringing in strategic alliances
Oct.2008	43nm MLC flash USB controller IC started mass production
Dec.2008	Certificated TCGA "GC004 General Assessment Criteria for the
	Corporate Governance System"
Jan.2009	43nm MLC flash SD controller IC with 24-bit ECC started mass
	production
Apr.2009	43nm D3 TLC flash SD controller IC with 24-bit ECC started
	mass production
May.2009	Shenzhen branch office established to provide services and
	support to clients in great China
Mar.2010	High speed SD 2.0 controller IC started mass production
Jul.2010	Crystal-free USB 2.0 controller IC started mass production
Oct.2010	Introduced CMOS MEMS microphone in TAITRONICS
Mar.2011	CMOS MEMS microphone was awarded "National Project
	Excellence Award" from NSoC
Jun.2011	CMOS MEMS microphone was awarded "Computex Best
	Choice – Jury's Special Award"

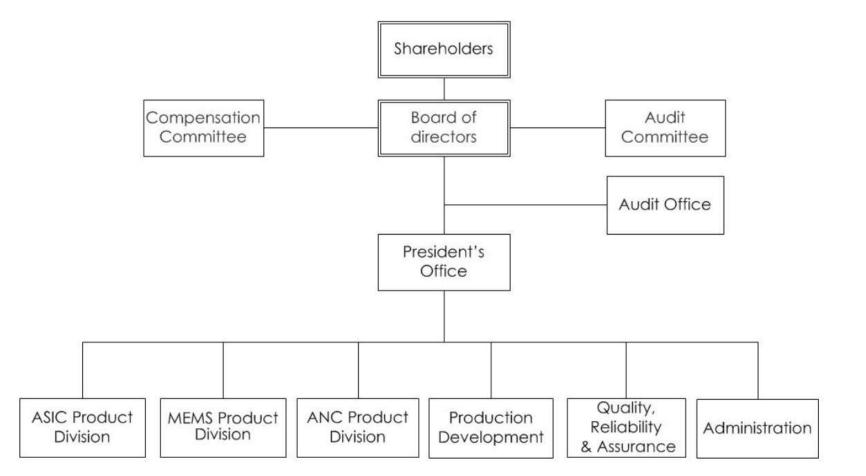
T 1 0 0 1 1	
Jul.2011	"Crystal-Free"USB 2.0 controller with 64-bit ECC started mass
	production
Dec.2011	SD 2.0 controller with 64bit ECC started mass production
Dec.2011	CMOS MEMS microphone awarded "Industrial Innovation
	Achievement Praise" by the Ministry of Economic Affairs
Dec.2011	CMOS MEMS microphone awarded "Taiwan Excellence
	Award"
Dec.2011	Passed TCGA Assessment Certification for the second time
Jun.2012	Succeeded in digital CMOS MEMS microphone prototype
	verification
Dec.2012	2 channels 19nm NAND flash USB3.0 controller IC started mass
	production
Dec.2012	Digital CMOS MEMS microphone awarded "Taiwan Excellence
	Award"
Jul.2013	Digital CMOS MEMS microphone started mass production
Nov.2013	Private placement introduced for bringing in strategic alliances
Nov.2013	USB 3.0 NAND flash controller IC started mass production
Dec.2013	1ynm NAND flash USB controller IC mass production
Jan.2014	High speed SD 3.0 controller IC started mass production
Jul.2014	Awarded "Corporate Information Disclosure Evaluation" of
	OTC
Jul.2014	Launched single chip SAM(Small Array Microphone)
Dec.2014	Single chip SAM(Small Array Microphone) awarded "Taiwan
	Excellence Award"
Dec.2014	15nm NAND flash USB controller IC started mass production
Apr.2015	1.2V low operation voltage CMOS MEMS microphone started
	mass production
Nov.2014	2nd generation package type CMOS MEMS microphone started
	mass production
Jul.2016	Mini CSP analog CMOS MEMS microphone started mass
	production
Sep.2016	DRAM-less SSD NAND controller turnkey solution started mass
	production
Nov.2016	Launched ANC(active noise cancellation) earphone solution
Jul.2017	Mini CSP digital CMOS MEMS microphone started mass
Ju1.201/	production
Nov.2017	Flash controller IC product line fully achieved in supporting 3D
1107.2017	TLC NAND
Apr.2018	DRAM-less SATA SSD 3D NAND controller turn-key solution
1101.2010	started mass production

<b>T 0</b> 010	
Jun.2018	Analog MEMS microphone pre-amplifier ASIC started mass
	production
Jan.2019	1100um x 1100um MEMS sensor started mass production
Jan.2019	2-chips analog MEMS microphone started mass production
Apr.2019	SNR 68dB/AOP 130dB analog MEMS microphone started mass
	production
Apr.2019	SNR 70dB/AOP 124dB analog MEMS microphone started mass
	production
Jun.2019	Digital MEMS microphone pre-amplifier ASIC started mass
	production
Oct.2019	2-chips digital MEMS microphone started mass production
Dec.2019	Launched digital ANC(active noise cancellation) earphone
	solution
Feb.2020	850um x 850um MEMS sensor started mass production
Apr.2020	Built-In Dual Type A/C USB3.0 controller IC started mass
	production
Aug.2020	RF shielded analog MEMS microphone started mass production
Aug.2020	Supporting Intel N18 QLC 3D NAND flash USB3.0 controller
	IC started mass production
Sep.2020	Launched digital hybrid ANC(active noise cancellation)
1	earphone solution
Dec.2020	Automotive application used analog MEMS microphone started
	mass production
Apr.2021	Hi-Res USB Audio controller IC started mass production
May.2021	Launched TWS hybrid ANC(active noise cancellation) earphone
	solution
Jun.2021	700um x 700um MEMS sensor started mass production
Aug.2021	High air pressure endurance MEMS microphone started mass
	production
Dec.2021	Developed USB 2.0 controller IC to support Vccq 1.2V of
	NAND Flash
h	

#### Chapter 3. Corporate Governance Report

#### I. Organizational System

(I) Organization Chart



## (II) Department Functions

Department	Organization Responsibilities
President's Office	Formulate the Company's management policy, quality policy and be responsible for the Company's operation and decision- making. Implement and complete the tasks assigned by the Board of Directors.
Audit Office	<ul> <li>Review and evaluate the appropriateness and effectiveness of internal control systems.</li> <li>Draw up and implement the annual internal audit plan and follow up the improvement results.</li> </ul>
ASIC Product Divison	<ul> <li>Business promotion, product development and testing of ASIC related products</li> </ul>
MEMS Product Divison	<ul> <li>Business promotion, product development and testing of MEMS related products</li> </ul>
ANC Product Divison	<ul> <li>Business promotion, product development and testing of ANC related products</li> </ul>
Production Development	<ul> <li>Test evaluation and mass production planning of new product design and development, and completion of product production cost analysis.</li> <li>Cooperate with the product R&amp;D unit to complete the R&amp;D and mass production plan of product testing technology according to product specifications.</li> <li>Build and improve the testing process, complete the product feature report and improve product yield.</li> <li>Develop and implement production strategies and scheduling plans.</li> </ul>
Quality Reliability & Assurance	<ul> <li>R&amp;D, verification and control of product quality.</li> <li>Establishment and maintenance of ISO quality system.</li> </ul>
Administration	<ul> <li>Finance and Accounting management, tax management, capital management, stock management and business performance related operations.</li> <li>Planning and management of enterprise application system integration, information construction, information technology security and network engineering.</li> <li>Human resource management and organizational development.</li> </ul>

#### II. Information on the Directors, President, Vice Presidents, Assistant Vice Presidents, and Heads of Divisions and Branch Units

#### (I) Information on Directors

Title	Nationality/ Place of Registration	Name	Name	Name	Gender/ Age (Note 2)	Date Elected	Term	Date of First Election	E	lding When lected Shareholding		Shareholding	Spous C	holding by e and Minor hildren Shareholding	N	cholding by ominees	Major (Education) Working Experiences	Other Position Concurrently Held at the Company and Other Companies	O Direo Wł withii of Ki	ther Ex ctors on no Are n the So inship	s; % April 2: xecutives, Supervisors Spouses or econd Degree with Another	Remark
							of Shares		of Shares	Ratio	of Shares	Ratio	of Shares	Ratio		Companies	Title	Name	Relationship			
Chairman	R.O.C.	Jeffrey Lin	Male 61-70	2021.07.08	3 years	1998.11.11	2,270,594	3.51	2,549,277	3.41	12,250	0.02	0	0	Manager, Macronix International Co., Ltd. Department of Electrical Engineering, National Tsing Hua University	Chief Technology Officer, Solid State System Co., Ltd. Chairman, VICHIP Corporation Limited	None	None	None	None		
Director	Japan	KIOXIA Corporation		2021.07.08	3 years	2017.9.22	5,065,847	7.83	5,065,847	6.78	0	0	0	0	None	Director and Supervisor, KIOXIA Semiconducto r Taiwan Corporation Director and Supervisor, KIOXIA Taiwan Corporation Director, Microtops Design Corporation Director, Phison Electronics Corp.	None	None	None	None		
		Representativ e: Hatanaka Kojiro	Male 51-60	2021.07.08	3 years	2017.9.22	0	0	0	0	0	0	0	0	Memory Division NAND System Engineering Dept. Director Senior Manager Department of Electrical Engineering and Computer Science, School of Engineering, Kyushu University	Memory Division NAND System Engineering Dept. Director Senior Manager	None	None	None	None		

Title	Nationality/ Place of Registration	Name	Name	Gender/ Age (Note 2)	Date Elected	Term	Date of First Election			Current Shareholding		Shareholding by Spouse and Minor Children		Shareholding by Nominees		Major (Education) Working Experiences	Other Position Concurrently Held at the Company and Other	O Direc Wł withii of Ki		
							Number of Shares	Shareholding Ratio	Number of Shares	Shareholding Ratio	Number of Shares	Shareholding Ratio	Number of Shares	Shareholding Ratio		Companies	Title	Name	Relationship	
Director	R.O.C./USA	Tim Hu	Male 61-70	2021.07.08	3 years	2003.11.28	398.009	0.62	518,009	0.69	114,852	0.15	0	0	Division Chief, Macronix International Co., Ltd. R&D Chief University of Missouri, Columbia, Master(EECS)Master	President, Solid State System Co., Ltd.	None	None	None	None
Director	USA	Kingston Technology Corporation		2021.07.08	3 years	2012.6.6	4,655,446	7.20	5,231,190	7.00	0	0	0	0	None	Director, Panram Technology Co., Ltd. Director, Kingston Solutions, Inc. Director, Powertech Technology Inc.	None	None	None	None
	R.O.C.	Representativ e: Albert Yang	Male 51-60	2021.07.08	3 years	2014.4.16	0	0	0	0	0	0	0	0	Director of R&D Division, Kingston Solutions, Inc. Department of Electronic Engineering, Feng Chia University	Director of Kingston Flas h Engineering Division	None	None	None	None
Director (Note 1)	R.O.C.	Tien Wang	Male	2021.07.08	3 years	2018.06.08	54,400	0.08	51,756	0.07	986,776	1.32	0	0	Principal, Hsing Fu Hsiang Construction Co., Ltd. Principal, Fu Lin Chu Construction Co., Ltd. Department of Economics, National Taiwan University	Principal, Hsing Fu Hsiang Construction Co., Ltd. Principal, Fu Lin Chu Construction Co., Ltd.	None	None	None	None
Independent Director	R.O.C.	Ken Lin	Male 61-70	2021.07.08	3 years	2015.6.17	73,695	0.11	82,808	0.11	0	0	0	0	CPA of Taiwan/USA Vice President, Solid State System Co., Ltd. President, Foshan T.N.C.Resin Co., Ltd. Master, Institute of College of Management, Fu Jen Catholic University	President, T.N.C. Industrial Co., Ltd. Director, OPALS Chemical Technology Ltd.	None	None	None	None
Independent Director	R.O.C.	Cheermore Huang	Male 51-60	2021.07.08	3 years	2018.6.8	400,800	0.62	450,367	0.60	0	0	0	0	Chairman and President, ILI Technology Corp. Master, Institute of Electrical Engineering, National Tsing Hua University	Director, INT TECH (HK) Co., Ltd.	None	None	None	None

Title	Nationality/ Place of Registration	Name	Gender/ Age (Note 2)	Date Elected	Term	Date of First Election		lding When lected			Current Shareholding		Children		Shareholding by Nominees			Company and	who Are Spouses or within the Second Degree			Remark
							Number of Shares		Number of Shares	Shareholding Ratio	Number of Shares	Shareholding Ratio	Number of Shares	Shareholding Ratio		Other Companies	Title	Name	Relationship			
Independent Director	R.O.C.	James Hou	Male 51-60	2021.07.08	3 years	2018.6.8	0	0	0	0	0	0	0	0	President for Innovative Applications, IBM Taiwan	Chairman, 94BOT Co., Ltd. Chairman, Bo Ku Network Co., Ltd.	None	None	None	None		

Note 1. The director's term of office ended on July 8, 2021, and was not renewed.

Note 2. State the age interval into which the actual age falls.

	Ma	rch 31, 2022; %
Name of Institutional	Major Shareholders of Institutional	Shareholding
Shareholder	Shareholders	Ratio
<b>KIOXIA</b> Corporation	Kioxia Holdings Corporation	100.00%
Vingston Tashnalagu	John Tu, Trustee of the John Tu and Mary Tu Family Trust dated June 16, 1995	50.00%
Kingston Technology Corporation	David Sun and Diana Sun, Co-Trustees of the Sun Family Trust U/D/T dated February 26, 1986	50.00%

Major Shareholders of Institutional Shareholders 1.

2. Major Shareholders of Institutional Shareholders with Juristic Persons as Their Major Shareholders

	Ma	arch 31, 2022; %
Name of Juristic Person	Major Shareholder	Shareholding Ratio
	Toshiba Corporation	40.64%
	BCPE Pangea Cayman, L.P.	25.92%
Kioxia Holdings	BCPE Pangea Cayman2, Ltd.	14.96%
Corporation (Note 1)	BCPE Pangea Cayman 1A, L.P.	9.37%
()	BCPE Pangea Cayman 1B, L.P.	5.99%
	Hoya Corporation	3.13%

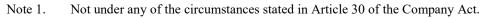
Note (1). The above information comes from the website of Kioxia Holdings Corporation (As of March 31, 2021).

3.	Disclosure of professional qualifica	tions of directors and their i	independence:
Qualifications			Number of Other
			Public Companies
			where the
	Professional Qualification and	Independence Analysis	Individual
	Work Experience	Independence Analysis	Concurrently
			Serves as an
			Independent
Name			Director
Chairman Jeffrey Lin	Mr. Jeffrey Lin has been the Chairman of the Company for over 18 years since November 2003. He graduated with a bachelor degree in Department of Electrical Engineering, National Tsing Hua University. He has the ability in the areas of commerce, technology, finance and operation judgment, and has industry experience required. He has rich experience in IC design field and ever served as manager of Macronix International Co., Ltd. (Note 1)	Shareholding of 2,550,277 shares, accounting for 3.41%; served as a Director.	None

Disclosure of professional qualifications of directors and their independent

Qualifications	Professional Qualification and Work Experience	Independence Analysis	Number of Other Public Companies where the Individual Concurrently Serves as an Independent Director
Director, KIOXIA Corporation Representative: Hatanaka Kojiro	Mr. Hatanaka Kojiro serves as Director and Senior Manager of Memory Division NAND System Engineering Dept. Senior Manager. He holds a degree in Department of Electrical Engineering and Computer Science, School of Engineering, Kyushu University. He has the ability in the areas of commerce, technology, finance and operation judgment, and has industry experience required. (Note 1)	Shareholding of 5,065,847 shares, accounting for 6.78%; serves as Director.	None
Director, Kingston Technology Corporation Representative: Albert Yang	Mr. Yang, Hsu-Pei serves as Director of Kingston Flash Engineering Division, and holds a degree in Department of Electronic Engineering, Feng Chia University. He has the ability in the areas of commerce, technology, finance and operation judgment, and has industry experience required. (Note 1)	Shareholding of 5,231,190 shares, accounting for 7.00%; serves as Director.	None
Director, Tim Hu	Mr. Tim Hu has been the President of the Company for over 15 years since July 2006. He also served as Division Chief of Macronix International Co., Ltd., R&D Chief of Atronics International, Inc. He holds a Master's degree (EECS) from the University of Missouri, Columbia. He has the ability in the areas of commerce, technology, finance and operation judgment, and has industry experience required. (Note 1)	Serves as President of the Company, with shareholding of 518,009 shares, accounting for 0.69%; serves as Director.	None
Independent Director Cheermore Huang	Mr. Cheermore Huang has been a Director of INT TECH (HK) Co., Ltd. Since 2019 and has served as the Chairman and President of ILI Technology Corp. He holds a master's degree from the Institute of Electrical Engineering, National Tsing Hua University. He has the ability in the areas of commerce, technology, finance and operation judgment, and has industry experience required. (Note 1)	Serve as an independent director, conforming to the conditions of independence, including but not limited to the fact that he, his spouse or his relatives within the second degree are not directors, supervisors or employees of the Company or its affiliated enterprises; Shareholding of 450,367 shares, accounting for 0.60%; Not being a director, supervisor or employee of a company having a specified relationship with the Company; No pay received by for any services such as business, legal, financial, or accounting services provided to the Company or any affiliate thereof within the past 2 years.	None

Qualifications	Professional Qualification and Work Experience	Independence Analysis	Number of Other Public Companies where the Individual Concurrently Serves as an Independent Director
Independent Director Ken Lin	degree from the Institute of College of Management, Fu Jen Catholic University, as well as Taiwan and USA CPA	82,808 shares, accounting for	None
Independent Director James Hou	94BOT Co., Ltd. And Bo Ku Network Co., Ltd since 2017, and serves as the Assistant Vice President for Innovative Applications of IBM Taiwan, and Vice President, Provision Information Co., Ltd. He holds a master's degree from both the Information Science of Ohio State University and Department of Computer	Serve as an independent director, conforming to the conditions of independence, including but not limited to the fact that he, his spouse or his relatives within the second degree are not directors, supervisors or employees of the Company or its affiliated	None



- 4. Diversity and independence of the Board of Directors:
  - (I) Diversity of the Board of Directors: Describe the Company's board diversity policy, objectives, and the status of implementation thereof. The diversity policy refers to matters including diversity in the composition or ratios of the board and its members in terms of the standards for election of directors, the required professional qualifications of directors, and their experience, gender,

age, nationality, and culture. Furthermore, describe the Company's specific objectives with regard to the above-mentioned policy, and the status of their achievement.

1. Diversity Policy of Board Members

The Company has established the Procedures for the Election of Directors, Article 2 of which stipulates that the directors of the Company shall generally have the knowledge, skills, and experience necessary to perform their duties. To achieve the ideal goal of corporate governance, the Board of Directors shall possess the following abilities:

- I. Ability to make operational judgments.
- II. Ability to perform accounting and financial analysis.
- III. Ability to conduct management administration.
- IV. Ability to conduct crisis management.
- V. Knowledge of the industry.
- VI. An international market perspective.
- VII. Ability to lead.
- VIII. Ability to make policy decisions.

#### 2. Implementation of Diversity Policy of Board Members

Seniority of Independent Director:

Name	Title	3 years below	3 to 9 years	9 years above
Cheermore Huang	Independent Director		0	
Ken Lin	Independent Director		0	
James Hou	Independent Director		0	

Diversity Item Name	Gender	Ability to Make	Accounting and Financial Analysis Ability	Management Administration Ability			International Market Perspective	Ability to Lead	Ability to Make Policy Decisions
Jeffrey Lin	Male	$\checkmark$	0			$\checkmark$	$\checkmark$	$\checkmark$	$\checkmark$
KIOXIA Corporation Representative: Hatanaka Kojiro	Male	$\checkmark$	0		$\checkmark$	$\checkmark$	$\checkmark$		
Tim Hu	Male	$\checkmark$	0			$\checkmark$			$\checkmark$
Kingston Technology Corporation Representative: Albert Yang	Male	$\checkmark$	0	$\checkmark$	$\checkmark$	$\checkmark$	$\checkmark$	$\checkmark$	$\checkmark$
Cheermore Huang	Male		0						
Ken Lin	Male				$\checkmark$				
James Hou	Male	$\checkmark$	0						

Note: • means to having partial ability.

(II) Independence of the Board of Directors: Specify the number of independent directors on the board and their ratio to the total number of directors. Describe the status of independence of the Board of Directors and give a statement of reasons as to whether the provisions of Article 26-3, paragraphs 3 and 4 of the Securities and Exchange Act are complied with, including a description of any spousal relationship or familial relationship within the second degree of kinship that may exist between any directors, between any supervisors, or between any director(s) and supervisor(s).

There are currently 7 directors in the Company, including 3 independent directors and 2 directors who are also employees of the Company (accounting for 42.8% and 28.6% of all directors, respectively). There is no female director in the Company at present. As of the end of 2021, all the directors are aged from 51 to 60, among which, all independent directors were in compliance with the regulations of the Securities and Futures Bureau of Financial Supervisory Commission on independent directors. Please refer to the section "Information on Directors" in this Annual Report for the information on education background, gender, professional qualification, work experience and diversity of each director.

#### (II) President, Vice Presidents, Assistant Vice Presidents, and Heads of Divisions and Branch Units

Unit: shares; % April 23, 2022

							Shor	es Held by					1		Officer who	5, 2022
								es field by e and Minor	Share	holding by					es or within	
					Sha	reholding	Children		Nominees			Other Position			d Degree of	
Title	Nationality	Name	Gender	Date				reholding	11		Experience	Concurrently Held at			e	Remark
THE	rutionunty	1 vanne	Gender	Elected	Number				Number		(Education)	the Company and				rtomark
					of	Shareholding	of		of	Shareholding		Other Companies	Title	Name	Relationship	
					Shares	Ratio	Shares	Ratio	Shares	Ratio					r	
											Division Chief,					
											Macronix					
											International					
											Co., Ltd.					
											R&D Chief,					
President	R.O.C./USA	Tim Hu	Male	2006.07.07	518,009	0.69	114,852	0.15	0	0	Atronics	None	None	None	None	None
					)		)		-		International,					
											Inc.					
											Master (EECS),					
											University of					
											Missouri, Columbia					
											Manager,					
											Memory					
											Application					
											Department,					
											Macronix					
											International					
<b>T</b> 7'											Co., Ltd.					
Vice	<b>D</b> OG	Cheng	1.1	2001 00 02	00.000	0.12	200	0.00	0	0	Associate		<b>N</b> T	<b>N</b> T	),	N
President	R.O.C.	Liou	Male	2001.09.03	89,822	0.12	208	0.00	0	0	Engineer,	None	None	None	None	None
of R&D											Industrial					
											Technology					
											Research					
											Institute					
											Master, Institute					
											of Electrical					
											Engineering,					

Title	Nationality	Name	Gender	Date Elected		reholding	Spous C Sha	es Held by e and Minor hildren reholding	N	holding by ominees	Experience (Education)	Other Position Concurrently Held at the Company and	Are	Spouse	Officer who es or within Degree of ship	Remark
				Little	Number of Shares	Shareholding Ratio	Number of Shares	Shareholding Ratio	Number of Shares	Shareholding Ratio		Other Companies	Title	Name	Relationship	
											National Tsing Hua University					
Senior Vice President	R.O.C.	Flink Chiu	Male	2017.4.19	205,826	0.28	508	0	0	0	Vice President, PANJIT International Inc. Department of Public Finance, Feng Chia University	Director, VICHIP Corporation Limited President, VICHIP Corporation Limited Independent Director, International Carbide Technology Co., Ltd.	None	None	None	None
Assistant Vice President	R.O.C.	Richard Lin	Male	2019.12.19	90,603	0.12	845	0	0	0	Assistant Vice President, RITEK Corporation Master, School of Electrical and Electronic Engineering, The University of Manchester	None	None	None	None	None
Finance and Accounting Supervisor	R.O.C.	Joepye Tseng	Female	2017.11.2	49,855	0.07	0	0	0	0	Deputy Manager, Finance Department, Solid State System Co., Ltd. Accounting Department, China University of Technology	None	None	None	None	None

## III. Remuneration Paid During the Most Recent Fiscal Year to Directors (Including Independent Directors), the President and Vice Presidents

(I) Remuneration Paid to Directors and Independent Directors

															D	Decem	ber 3	31, 20	21; Ur	it: NT\$ t	housand/the	ousand shares
				R	emuneration I	Paid to Dir	ectors			6 E A	+B+C+D and		evant Remune		eived by Dire ployees	ectors v	who A	Are Al	so		um of +D+E+F+G	
		Base Con	npensation(A)		nt Allowance (Note 1)	Remun	rector eration(C) ote 2)	Allow	vances(D)	1	+B+C+D and Net Income	Salary,	Bonus, and vance (E)	Allov	irement vance(F) ote 1)	(	Comp	ployee ensati ote 2)	on	and Ra	+D+E+F+G atio to Net come	Remuneration from Invested Companies
Title	Name	The Company	All Companies in Consolidated Financial Statements	The Company	Financial	Com	pany	Cons Conse Fin State	All ipanies in olidated ancial ements Stock	The Company	All Companies in Consolidated Financial Statements	Other than Subsidiaries										
Chairman	Jeffrey Lin	0	0	) (	0	0	0	27			0	561	561		0	0	0	) (	) 0	0	0	0
Director	Tim Hu	0	0	) (	0	0	0	27	27	0	0	1,184	1,184	108	108	0	0	) (	0 0	0	0	0
	KIOXIA Corporation Representative: Hatanaka Kojiro	0	0 0	) (	0 0	0	0	21	21	0	0	0	0	0	0	0	0	) (	) 0	0	C	0
Director	Kingston Technology Corporation Representative: Albert Yang	0	0 0	0 0	0 0	0	0	27	27	0	0	0	0	0	0	0	0	) (	) 0	0	C	0
	Tien Wang	0	0 0	) (	0	0	0	6	6	0	0	0	0	0	0	0	0	) (	0 0	0	0	0
Independent Director	Ken Lin	360	360	0	0	0	0	33	33	0	0	0	0	0	0	0	0		0 0	0	C	0
Independent Director	Huang	360	360	0	0	0	0	36	36	0	0	0	0	0	0	0	0	) (	0 0	0	0	0
Independent Director	James Hou	360	360	0	0	0	0	36	36	0	0	0	0	0	0	0	0	) (	0 0	0	C	0

Note 1. It is the pension contributions made according to law.

Note 2. The Company did not distribute earnings for 2021.

Note 3. The policies, systems, standards, and structure for the remuneration of the independent directors, and state the correlation to the remuneration according to the responsibilities, risks time commitment and other factors: The fixed remuneration of independent directors shall be the remuneration prescribed in accordance with the Articles of Incorporation of the Company, shall be proposed by the remuneration committee in consideration of the industry level and submitted to the Board of Directors for conclusion, and shall not include the director's remuneration appropriated from annual profit.

Note 4. Unless disclosed in the above table, remuneration received in the most recent fiscal year by the Directors for providing services (e.g. serving as a non-employee consultant) to the companies in the consolidated financial statements: None.

\* The content of remuneration disclosed in this table is derived based on a concept different from the concept of income stipulated in the Income Tax Act. Therefore, this table is for information disclosure purposes, instead of taxation.

#### (II) Remuneration to the President and Vice Presidents

								2.			··		une metunital un	ousand snares
	Salary(A)		ary(A)		irement e(B)(Note 1)	Bonus and and Allowances(C)		Employee Compensation(D)(Note 2)					+B+C+D and Net Income (%)	Remuneration
Title	Name	The Company	All Companies in Consolidated Financial Statements	The Company	All Companies in Consolidated Financial Statements	The Company	All Companies in Consolidated Financial Statements	Com	he pany Stock		oanies n lidated	Company	All Companies in Consolidated Financial Statements	from Invested Companies Other than Subsidiaries or the Parent Company
President	Tim Hu													
Vice President of R&D Senior Vice President	Cheng Liou Flink Chiu	2,838	2,838	324	324	963	963	0	0	0	0	0	0	0

December 31, 2021; Unit: NT\$ thousand/thousand shares

Note 1. It is the pension contributions made according to law.

Note 2. The Company did not distribute earnings for 2021.

\* The content of remuneration disclosed in this table is derived based on a concept different from the concept of income stipulated in the Income Tax Act. Therefore, this table is for information disclosure purposes, instead of taxation.

	Range of Remuneration	
Range of Remuneration Paid to the President and Vice	Name of Preside	nt and Vice President
Presidents	The Company	All Companies in Consolidated Financial Statements
Less than NT\$1,000,000		
NT\$ 1,000,000 (inclusive) ~ NT\$ 2,000,000 (exclusive)	Flink Chiu; Tim Hu; Cheng Liou	Flink Chiu; Tim Hu; Cheng Liou
NT\$2,000,000 (inclusive) ~ NT\$3,500,000 (exclusive)		
NT\$3,500,000 (inclusive) ~ NT\$5,000,000 (exclusive)		
NT\$5,000,000 (inclusive) ~ NT\$10,000,000 (exclusive)		
NT\$10,000,000 (inclusive) ~ NT\$15,000,000 (exclusive)		
NT\$15,000,000 (inclusive) ~ NT\$30,000,000 (exclusive)		
NT\$ 30,000,000 (inclusive) ~ NT\$ 50,000,000 (exclusive)		
NT\$50,000,000 (inclusive) ~ NT\$100,000,000 (exclusive)		
More than NT\$100,000,000		
Total	3 persons	3 persons

## (III) Remuneration of the Company's Top Five Executives

		Sal	ary(A)		rement e(B)(Note 1)	Bonı Allow	Employee Compensation(D)(Note 2)				Ratio to	+B+C+D and Net Income (%)	Remuneration	
Title	Name	The Company	All Companies in Consolidated Financial Statements	The Company	All Companies in Consolidated Financial Statements	The Company	All Companies in Consolidated Financial Statements	Com	he pany Stock	i Conso Fina	oanies n lidated ncial ments	The Company	All Companies in Consolidated Financial Statements	from Invested Companies Other than Subsidiaries or the Parent Company
Chief Technology Officer	Jeffrey Lin	361	361	0	0	201	201	0	0	0	0	0	0	0
President	Tim Hu	993	993	108	108	191	191	0	0	0	0	0	0	0
Vice President of R&D	Cheng Liou	884	884	108	108	592	592	0	0	0	0	0	0	0
Senior Vice President	Flink Chiu	962	962	108	108	180	180	0	0	0	0	0	0	0
Assistant Vice President	Richard Lin	1,291	1,291	99	99	0	0	0	0	0	0	0	0	0

- (IV) Names of Managerial Officers who Received Employees' Remuneration and Distribution Results: None.
- (V) Separately Compare and Describe Total Remuneration, as A Percentage of Net Income Stated in the Parent Company Only Financial Statements, as Paid by the Company and by Each Other Company Included in the Consolidated Financial Statements During the Past 2 Fiscal Years to Directors, Supervisors, President, and Vice Presidents, and Analyze and Describe Remuneration Policies, Standards, and Packages, the Procedure for Determining Remuneration, and Its Linkage to Operating Performance and Future Risk Exposure:
  - 1. The Company and all companies included in the consolidated report paid the remuneration to Directors, President and Vice Presidents in accordance with Article 17 and Article 21 of the Articles of Incorporation during the past 2 years, respectively as follows:

					Unit: N	T\$ thousand
		2020			2021 (Note)	
Item	Total remunerati on	Net profit after tax	Ratio	Total remunerati on	Net profit after tax	Ratio
Director President Vice President	10,847	(78,355)	N/A	5,655	1,158	N/A

Note: The remuneration has been greatly reduced as a result from the implementation of salary reduction for managers in 2021.

- 2. Remuneration policies, standards, and packages, the procedure for determining remuneration, and its linkage to operating performance and future risk exposure
  - (1) Director remuneration allocation policy

As for director's remuneration, in accordance with Article 21-1 of the Articles of Incorporation, if the Company has accumulated losses from previous year and gained profit in current year, prior to the appropriation of remuneration for employees and directors, a certain amount shall be reserved for loss recovery in advance, and not less than 10% of the remaining earnings shall be appropriated for employees and not more than 2% for directors. The remuneration to independent directors of the Company shall be paid in the form of monthly fixed remuneration, and the distribution as provided in the first paragraph is not applicable.

(2) Manager remuneration allocation policy

The Company regularly checks and compares salaries with those of the same industry or talent competitors every year for the purpose of attracting, motivating and retaining talents. The Company's remuneration includes two parts: fixed and variable. The Company has set the performance target incentive reward for managers to fully reflect the performance of individuals and teams.

The Company's remuneration procedures for directors and managers are based on its performance evaluation methods for the Board of Directors and employee performance appraisal, and paid on a reasonable basis by taking into account the individual's contribution to the Company's performance while referring to the Company's operating performance, future risks, development strategies and industry trends. The performance evaluation and remuneration distribution shall be reviewed and approved by the Remuneration Committee and the Board of Directors in accordance with regulations. The Company will review the remuneration distribution policy in due course in light of the overall environment and its business strategies, so as to achieve a balance between the Company's sustainable operation and the interests of stakeholders.

(3) The Company's remuneration policy is based on the individual's ability, contribution to the Company, and performance, which is positively correlated with business performance. The Company has appropriate control over future risks, and there is also a correlation between remuneration policy and future risk. The overall remuneration package mainly includes base salary, bonuses, employee dividends, and benefits. As for the standards of remuneration, base salary is based on the competitive market situation of the position held by the employee and company policy, while bonuses and employee dividends are based on the achievement of staff, segment objectives or company performance, and benefits are subject to compliance with laws and regulations, taking into account the needs of employees, and shall be designed to be shared among employees.

#### IV. Implementation of Corporate Governance

#### (1) Operations of the Board of Directors

A total of 7 meetings (A) of the Board of Directors have been held in the most recent fiscal year (2021), with the directors' attendance shown as follows:

Title	Name	Attendance in Person(B)	Attendance by Proxy	Rate of Attendance in Person(%) [B/A]	Remark
Chairman	Jeffrey Lin	7	0	100	None
Director	Tim Hu	7	0	100	None
Director	KIOXIA Corporation Representative: Hatanaka Kojiro	5	2		On March 11, 2021 and May 6, 2021, Director Tim Hu was entrusted to attend the meetings as a proxy
Director	Kingston Technology Corporation Representative: Albert Yang	7	0	100	None
Director	Tien Wang	2	0	66	The term of office expired on July 8, 2021 and was not renewed (the Board of Directors held three meetings during the term of office in 2021, and the number of attendance in person is 2)
Independent Director	Ken Lin	6	1		On March 11, 2021, independent director Huang, Chi-Mo was entrusted to attend the meeting as a proxy
Independent Director	Cheermore Huang	7	0	100	None
Independent Director	James Hou	7	0	100	None

Other information required to be disclosed:

- I. If any of the following circumstances exists, specify the board meeting date, meeting session number, content of the motion(s), the opinions of all the independent directors, and the measures taken by the Company based on the opinions of the independent directors:
  - (I) Any matter under Article 14-3 of the Securities and Exchange Act: Please refer to major board resolutions on Page 58 of the Annual Report.
  - (II) In addition to the matters referred to above, any dissenting or qualified opinion of an independent directory that is on record or stated in writing with respect to any board resolution: None.
- II. The status of implementation of recusals of directors with respect to any motions with which they may have a conflict of interest: specify the director's name, the content of the motion, the cause for recusal, and whether and how the director voted.

- (I) The Company convened the Board of Directors on March 11, 2021 to resolve the Company's 2020 annual incentive and reward proposal for managers and performance target setting proposal for 2021. Director Tim Hu, Vice President Cheng Liou, Vice Preside Flink Chiu and Assistant Vice President Richard Lin did not participate in the discussion and resolution of this two proposals due to their recusals of interest.
- (II) The Company convened the Board of Directors on May 6, 2021 to ratify the salary reduction proposal for the Company's managers (above the level of vice president). Chairman Jeffrey Lin, Director Tim Hu and Vice President Cheng Liou did not participate in the discussion and resolution of this proposal due to their recusals of interest.
- (III) The Company convened the Board of Directors on August 10, 2021 to resolve the proposal for appointment of members of the fifth Remuneration Committee of the Company. The three independent directors, Mr. Cheermore Huang, Mr. Ken Lin and Mr. James Hou, did not participate in the discussion and resolution of this proposal due to their recusals of interest.
- (IV)The Company convened the Board of Directors on August 18, 2021 to resolve the proposal for the remuneration to the Company's independent directors. The three independent directors, Mr. Cheermore Huang, Mr. Ken Lin and Mr. James Hou, did not participate in the discussion and resolution of this proposal due to their recusals of interest.
- (V) The Company convened the Board of Directors on August 18, 2021 to resolve the proposal for the stock subscription for capital increase in cash by the Company's managers. Chairman Jeffrey Lin, Director Tim Hu, Vice President Cheng Liou and Assistant Vice President Richard Lin did not participate in the discussion and resolution of this proposal due to their recusals of interest.
- (VI) The Company convened the Board of Directors on December 16, 2021 to resolve the proposals for salary reduction and retention of bonuses for the Company's managers. Chairman Jeffrey Lin, Director Tim Hu, Vice President Cheng Liou and Assistant Vice Preside Richard Linan did not participate in the discussion and resolution of this proposal due to their recusals of interest.
- III. A company listed on the Taiwan Stock Exchange (TWSE) or the Taipei Exchange (TPEx) shall disclose the cycles, periods, scope, method, contents and other matters of the self-evaluation by the board members of themselves (or peers), and state the implementation status of the board members' evaluation in 2021 as the following table (2):
- IV. Evaluation of targets (such as establishing an Audit Committee and enhancing information transparency) for strengthening of the functions of the Board of Directors during the current and immediately preceding fiscal years, and measures taken toward achievement thereof:

Targets for Strengthening of the Functions of the Board of Directors	The Evaluation of Implementation Status
Continue to enhance information	The Company sets a designated unit to be responsible for
transparency	the disclosure of company information and the update of
	information on the company website.
Actively establish communication	The Company has a spokesperson and an acting
with stakeholders	spokesperson, through which stakeholders can use as a
	communication channel. Shareholders' proposals are
	accepted at the annual shareholders' meeting according to
	the schedule. Any shareholder with the right to make a
	proposal may submit an application to the Company
	during the acceptance period, and the Company will

	convene a Board of Directors for review in accordance with relevant regulations.
Enhance the efficiency and decision-making ability of the Board of Directors	The Company has formulated its Rules of Procedure for Board of Directors Meetings to strengthen the implementation of the functions of the Board of Directors
	and promote the benign development of the Board's participation in decision-making.
Enhance professional knowledge	Each year, the Company's directors shall attend training courses for as long as required by the competent authority. The Company encourages board members to participate in various professional courses, and promotes relevant laws and regulations on the board meetings to comply with the laws and regulations.

#### (2) Implementation of evaluations of the Board of Directors in 2021:

Evaluation	Evaluation	Evaluation	Evaluation	
Cycle	Period	Scope	Method	Evaluation Content
Once a year	2021/01/01~ 2021/12/31	Board of Directors	Internal evaluation of the board	<ol> <li>Participation in the operation of the Company</li> <li>Improvement of the quality of the Board of Directors' decision making</li> <li>Composition and structure of the Board of Directors</li> <li>The director's continuing education</li> <li>Internal control</li> </ol>
Once a year	2021/01/01~ 2021/12/31	Individual directors	Self- evaluation by the board members of themselves	<ol> <li>Alignment of the goals and mission of the Company</li> <li>Awareness of the duties of a director</li> <li>Participation in the operation of the Company</li> <li>Management and communication of internal relationship</li> <li>The director's professionalism and continuing education</li> <li>Internal control</li> </ol>
Once a year	2021/01/01~ 2021/12/31	Functional Committees	Self- evaluation by functional committees	<ol> <li>Participation in the operation of the Company</li> <li>Awareness of the duties of the functional committee</li> <li>Improvement of quality of decisions made by the functional committee</li> <li>Makeup of the functional committee and election of its members</li> <li>Internal control</li> </ol>

(II) Annual priorities and operations of the Audit Committee

The Company's general shareholders' meeting has elected three independent directors to compose an audit committee, which shall meet at least once a quarter. The Audit Committee is responsible for the implementation of the appropriate presentation of the Company's financial statements, the election of CPAs and their independence and performance, the effective implementation of the Company's compliance with relevant laws and regulations, and control of existing or potential risks of the Company, etc.

Its main functions and powers are as follows:

- 1. Adoption or amendment of an internal control system pursuant to Article 14-1 of the Securities and Exchange Act.
- 2. Assessment of the effectiveness of the internal control system.
- 3. Adoption or amendment, pursuant to Article 36-1 of the Securities and Exchange Act, of handling procedures for financial or operational actions of material significance, such as acquisition or disposal of assets, derivatives trading, extension of monetary loans to others, or endorsements or guarantees for others.
- 4. Matters bearing on the personal interest of a director.
- 5. Material asset or derivatives transactions.
- 6. Material monetary loans, endorsement, or provision of guarantee.
- 7. The offering, issuance, or private placement of any equity-type securities.
- 8. The hiring or dismissal of attesting CPAs, or the compensation given thereto.
- 9. The appointment or discharge of a financial, accounting, or internal auditing officer.
- 10. Annual financial reports and second quarter financial reports that must be audited and attested by a CPA, which are signed or sealed by the chairman, managerial officer, and accounting officer.
- 11. Any other material matter so required by the Company or the Competent Authority.

year (2021), while the attendance of macpendent an eetors shown as follows.									
Title	Name	Attendance in Person(B)	Attendance by Proxy	Rate of Attendance in Person(%) 【B/A】	Remark				
Independent Director	Cheermore Huang	5	0	100	None				
Independent Director	Ken Lin	5	0	100	None				
Independent Director	James Hou	5	0	100	None				

A total of 5 meetings (A) have been held by the Audit Committee in the most recent fiscal year (2021), with the attendance of independent directors shown as follows:

Other information required to be disclosed:

- I. If any of the following circumstances exists, specify the audit committee meeting date, meeting session number, content of the motion(s), the content of any dissenting or qualified opinion or significant recommendation of the independent directors, the outcomes of audit committee resolutions, and the measures taken by the Company based on the opinions of the audit committee:
  - (I) Any matter under Article 14-5 of Securities and Exchange Act: Refer to Schedule I.
  - (II) In addition to the matters referred to above, any matter that was not approved by the audit committee but was approved by a two-thirds or greater majority resolution of the Board of Directors: None.
- II. Implementation of recusals of independent directors with respect to any motions with which they may have a conflict of interest: specify the independent director's name, the content of the motion, the cause for recusal, and whether and how the independent director voted: None.
- III. Communication between the independent directors and the chief internal audit officer and the CPAs that serve as external auditor (including any significant matters communicated about with respect to the state of the Company's finances and business and the methods and outcomes of the communication.
  - 1. Direct communication channels are in place among internal audit supervisors, and the communication works well. The audit supervisor delivers the audit report to the independent directors on a monthly basis, and the independent directors may communicate with the audit supervisor at any time if they think it necessary.
  - 2. The Company convenes the audit committee quarterly, during which the audit director reports to the audit committee members on the implementation of review and interacts with the independent directors. CPAs also attend the audit committee meeting to communicate and interact with other attendants independently on the review of financial statements or on financial, tax or internal control related issues.
  - 3. The important contents of the communication and interaction among the independent directors, CPAS, and internal audit supervisor on the Audit Committee meeting shall be recorded in the Proceedings of the Audit Committee.

Schedule I								
Audit Committee	Content of Motion and Follow-up	Matters referred to in Article 14-5 of the Securities and Exchange Act	Resolutions Passed by More Than Two-thirds of All Directors but Without Approval of the Audit Committee					
	<ol> <li>2021 Business Reports and Financial Statements</li> <li>Proposal for the 2021 Loss Recovery Plan</li> <li>Proposal for CPA's compensation and evaluation of independence and competency of CPAs</li> <li>Proposal for the preparation of Statement of</li> </ol>							
The 4th Meeting of the 2nd Session	<ul> <li>Internal Control System for 2021</li> <li>5. Proposal for the amendments to the Company's Procedures for Acquisition and Disposal of Assets</li> </ul>	✓ 	None					
(2022.03.03)	<ol> <li>6. Proposal for the changes in the original plan for capital increase in cash by private equity</li> <li>7. Proposal for the issuance of common stock for capital increase in cash by private equity</li> </ol>	✓ ✓						
The 3rd	Resolution Results of the Audit Committee: Ad Audit Committee The Company's Response to the Resolution Res Approved by all the Directors present 1. Proposal for the 2022 Annual Audit Plan							
Meeting of the 2nd Session (2021.12.10)	2. Business Plan and Budget for 2022       ✓       None         None         Resolution Results of the Audit Committee: Adopted by all members of the Audit Committee         The Company's Response to the Resolution Results of the Audit Committee:							
The 2nd Meeting of the 2nd Session (2021.11.04)	<ul> <li>Approved by all the Directors present</li> <li>Reporting item: Financial statements for the third quarter of 2021</li> <li>1. Proposal for applying for renewal of bank forward exchange limit</li> </ul>	√ √	None					
	Resolution Results of the Audit Committee: Ad Audit Committee The Company's Response to the Resolution Res Approved by all the Directors present							
The 1st Meeting of the 2nd Session	<ul> <li>Reporting item: Financial statements for the second quarter of 2021</li> <li>1. To propose the convenor and chairman of the second session of the Audit Committee</li> <li>2. Proposal for the issuance of new shares for</li> </ul>	✓ 	None					
(2021.07.30)	capital increase in cash in 2021 Resolution Results of the Audit Committee: Ad Audit Committee	opted by all n	nembers of the					

	The Company's Response to the Resolution Res Approved by all the Directors present	ults of the Au	ıdit Committee:			
The 15th Meeting of the 1st Session (2021.05.06)	Reporting item: Financial statements for the first quarter of 2021	None				
	1. 2020 Business Reports and Financial Statements	$\checkmark$				
	2. Proposal for the 2020 Loss Recovery Plan	$\checkmark$				
	3. Proposal for the preparation of Statement of Internal Control System for 2020	$\checkmark$				
The 14th Meeting of	4. Proposal for CPA's compensation and evaluation of independence and competency of CPAs	$\checkmark$	None			
the 1st Session (2021.03.04)	5. Proposal for the changes in the original plan for capital increase in cash by private equity	$\checkmark$				
(2021.03.04)	6. Proposal for the issuance of common stock for capital increase in cash by private equity	$\checkmark$				
	Resolution Results of the Audit Committee: Adopted by all members of the					
	Audit Committee					
	The Company's Response to the Resolution Res	ults of the Au	ıdit Committee:			
	Approved by all the Directors present					

#### (III) Implementation Status and Deviations from the Corporate Governance Best-Practice Principles for TWSE/TPEx Listed Companies and the Reasons

	Interpres for TWSE/TTEX Effect Companies and the Reasons       Implementation Status     Deviations						
				Deviations			
					from the		
					Corporate		
		Yes			Governance		
					<b>Best-Practice</b>		
	Evaluation Item		No	Description	Principles for		
		105		Description	TWSE/TPEx		
					Listed		
					Companies		
					and Reasons		
					Thereof		
I.	Has the Company established			The Company has established its Corporate			
	and disclosed its Corporate			Governance Best Practice Principles in			
	Governance Best-Practice	V		accordance with law, and disclosed it on			
	Principles based on the	v		the Market Observation Post System	deviation		
	Corporate Governance Best- Practice Principles for			(MOPS) and implemented accordingly?			
	TWSE/TPEx Listed Companies?						
II.	<b>^</b>						
11.	Shareholding structure and shareholders' rights						
(I)	Does the Company have Internal	V		(I) The Company has set up a			
	Operation Procedures for			spokesman system, and authorized	No material		
	handling shareholders'			the spokesman to handle matters as	deviation		
	suggestions, concerns, disputes			described on the left.			
	and litigation matters. If yes,						
	have these procedures been						
	implemented accordingly?						

					Implementation Status	Deviations
	Evaluation Item	Yes	No		Description	from the Corporate Governance Best-Practice Principles for TWSE/TPEx Listed Companies and Reasons Thereof
(II) (III) (IV)	Does the Company possess a list of its major shareholders with controlling power as well as the ultimate owners of those major shareholders? Has the Company built and implemented a risk management system and a firewall between the Company and its affiliates? Has the Company established internal rules prohibiting insider trading of securities based on undisclosed information?	V V V		(II) (III) (IV)	The Company entrusts a professional stock transfer agency to handle the matter, and regularly declares and discloses the list of major shareholders and the ultimate controllers of major shareholders in accordance with the law, and maintains a good relationship with major shareholders to keep control at all times. For the internal control systems, the Company has formulated the management rules for related party transaction, as well as Transaction Procedures for Specific Companies, Group Enterprises and Related Persons and Subsidiary Management Measures, which explicitly provide standards for the operation, finance and business transactions of related companies to establish a risk control mechanism. The Company has formulated its Ethical Corporate Management Best Practice Principles and Ethical Code of Conduct and implemented accordingly.	No material deviation
III. (I)	Composition and responsibilities of the Board of Directors Have a diversity policy and specific management objectives been adopted for the board and have they been fully implemented?	V		(I)	The Company has established the diversity policy of board members and implemented accordingly, and formulated the performance evaluation method of the Board of Directors and annual implementation goals. The Board of Directors of the Company consists of seven male directors in total. Apart from having three independent directors, the Company invites professionals with different backgrounds to serve as directors and independent directors, with a view to diversifying the membership of the Board of Directors. In addition, the directors	Except for the voluntary establishment of other functional committees, others are in compliance

				Implementation Status	Deviations
	Evaluation Item	Yes	No	Description	from the Corporate Governance Best-Practice Principles for TWSE/TPEx Listed Companies and Reasons Thereof
(II) (III)	Has the Company voluntarily established other functional committees in addition to the remuneration committee and the Audit Committee? Has the Company established rules and methodology for evaluating the performance of its Board of Directors, implemented the performance evaluations on an annual basis, and submitted the results of performance evaluations to the Board of Directors and used them as reference in determining salary/compensation for individual directors and their nomination and additional office terms?	V	V	<ul> <li>of the Company have the necessary knowledge, skills and accomplishments to perform business, and have different expertise in their respective fields, which is conducive to the development and operation of the Company. Please refer to P13-P15.</li> <li>(II) The Company has not set up a remuneration committee or other functional committees other than the Audit Committee?</li> <li>(III) The Board of Directors of the Company has formulated the Board performance Evaluation Method. And the Company has conducted and evaluated the performance of the Board of Directors in 2021, and submitted it to the Board of Directors' remuneration and nomination for reappointment.</li> </ul>	
(IV)	Does the Company regularly evaluate the independence of the CPAs?	V		(IV) The Company appoints its CPAs by resolution of the Board of Directors every year, and will first evaluate CPAs' independence, and the CPAs will also make an independence statement. And the Company has confirmed that the CPAs have no financial interest or business relationship with the Company except for the expenses of the attestation and tax cases.	
IV.	Does the Company have in place an adequate number of qualified corporate governance officers and has it appointed a chief corporate governance officer with responsibility corporate governance practices (including but not limited to providing	V		The Company has set up a corporate governance working group, with the President as the convenor and 1 to 3 members from the management office legal affairs, secretariat, and audit office. The main responsibilities of the working group are as follows:	deviation

			Implementation Status	Deviations
Evaluation Item	Yes	No	Description	from the Corporate Governance Best-Practice Principles for TWSE/TPEx Listed Companies and Reasons Thereof
information necessary for directors and supervisors to perform their duties, aiding directors and supervisors in complying with laws and regulations, organizing board meetings and annual general meetings of shareholders as required by law, and compiling minutes of board meetings and annual general meetings)?			<ol> <li>Develop and plan an appropriate company system and organizational structure to promote the independence of the Board of Directors, the Company's transparency and compliance with laws and regulations, and the implementation of internal audit and internal control.</li> <li>The working group shall consult the directors prior to the board meeting to plan and draw up the agenda, and shall notify all directors to attend at least 7 days prior to the meeting and provide sufficient materials for the directors to understand the contents of the relevant topics; If the topic content is related to a stakeholder and should be recused by the stakeholder as appropriate, the counterpart party will be reminded in advance.</li> <li>Register the date of shareholders' meeting every year in accordance with the law; prepare the Notice of Meeting, the Meeting Handbook, and the minutes to the Shareholders' Meeting within the statutory period, and handle the registration of change after the amendment of Articles of Incorporation or the reelection of directors.</li> </ol>	
<ul> <li>V. Has the Company established channels for communicating with its stakeholders (including but not limited to shareholders, employees, customers, suppliers, etc.) and created a stakeholders section on its company website? Does the Company appropriately respond to stakeholders' questions and concerns on important corporate social responsibility issues?</li> </ul>	V		The Company has set up a spokesman system, a website and other channels to provide the information about the Company's operations and finance, and also set up an E-mail address to properly handle the opinions of interested parties by a designated personnel.	No material deviation

				]	Implementation Status	Deviations
	Evaluation Item	Yes	No		Description	from the Corporate Governance Best-Practice Principles for TWSE/TPEx Listed Companies and Reasons Thereof
VI.	Has the Company appointed a professional shareholder services agent to handle matters related to its shareholder meetings?	V			Company appoints Master Link ities Corp. as the agent for its stock s.	No material deviation
VII. (I) (II)	Information disclosure Has the Company established a corporate website to disclose information regarding its financials, business, and corporate governance status? Does the Company use other information disclosure channels (e.g., maintaining an English- language website, designating staff to handle information collection and disclosure, appointing spokespersons, webcasting investors conference etc.)? Does the Company publish and report its annual financial statements within two months after the end of the fiscal year, and publish and report its financial reports for the first, second, and third quarters as well as its operating statements for each month before the specified	VV	V	(I) (II) (III)	The Company has set up a website that is maintained and updated by dedicated personnel, and disclose information regarding its financials, business, and corporate governance status on the MOPS. The Company has designated the management office to be responsible for the collection and disclosure of company information in accordance with laws and regulations, and set up a spokesman and acting spokesman. The company website is available in Chinese and English, with links to investor conferences available for reference. The Company published and reported its annual financial report within the time limit specified, and did not do so before two months after the end of the fiscal year.	Except for the early announcement of the financial report, all others are in compliance
VIII.	deadlines? Has the Company disclosed other information to facilitate a better understanding of its corporate governance practices (including but not limited to employee rights, employee wellness, investor relations, supplier relations, rights of stakeholders, directors' and supervisors' continuing education, the implementation of risk management policies and risk evaluation standards, the implementation of customer relations policies, and purchasing			(I)	Employee rights and interests: The Company has always treated employees in good faith and protected the legitimate rights and interests of employees in accordance with the Labor Standards Act. Employee care: The Company has established a good relationship of mutual trust with its employees through a welfare system that enriches and stabilizes the lives of employees and a good education and training system. Such as: Establish an employee benefit committee to	No material deviation

				Implementation Status	Deviations
Evaluation Item	Yes	No		Description	from the Corporate Governance Best-Practice Principles for TWSE/TPEx Listed Companies and Reasons Thereof
liability insurance for directors and supervisors)?			(III) (IV) (V)	regularly organize domestic and international travel, year-end party and various club activities, with a view to winning honor, professionalism and mutual trust in these activities; Encourage employees to participate in internal and external training to enhance relevant knowledge; Pay attention to the health of employees by taking out group insurance and arranging regular staff health check-ups; Organize regular staff discussions and attach importance to labor- management relations; Develop employee retirement measures to stabilize employees' retirement life. Investor relations: Set up an investor inquiry website and a dedicated contact hotline to handle shareholder inquiries and suggestions. Supplier relations: The Company has always maintained a good cooperative relationship with suppliers. Rights of stakeholders: The Company has set a spokesman to communicate with investors and stakeholders, and has made public information in accordance with the law and formulated relevant measures to promote corporate governance, so as to protect the basic rights and interests of investors and fulfill the Company's responsibilities to shareholders. Continuing education of Directors: Please refer to table 1 below for the information of continuing education of Directors in 2021. The directors of the Company have a certain professional background and practical experience in their personal areas of expertise. The Company arranges relevant courses	No material deviation

	Implementation Status Deviations				
Evaluation Item	Yes	No	Description	from the Corporate Governance Best-Practice Principles for TWSE/TPEx Listed Companies and Reasons	
			<ul> <li>for directors in line with the trends of the laws and regulations of Taiwan.</li> <li>(VII) Implementation of risk management policies and risk measurement standards: The Company has always adopted a preventive policy for risk management. In addition to establishing a strict internal control system in accordance with the law, the Company invites internal auditors to regularly and irregularly check the implementation situation and submit reports, and takes timely hedging measures for exchange rate and related derivatives to reduce risks, and review the financial structure from time to time to avoid high financial risks.</li> <li>(VIII) Implementation of customer policies: The Company maintains a good and stable relationship with each customer to create a stable and continuous environment for the Company's profit and sustainable operation.</li> <li>(IX) Liability insurance for Directors and Supervisors: The Company has taken out liability insurance for Directors and Supervisor in the amount of US\$5,000,000 in 2021 for an insurance period from January 1, 2021 to January 1, 2022.</li> </ul>	Thereof	

IX. Please describe improvements that have already been made based on the Corporate Governance Evaluation results released for the most recent fiscal year by the Corporate Governance Center, Taiwan Stock Exchange, and specify the priority enhancement objectives and measures planned for any matters still awaiting improvement.

The Company conducts self-assessment for the corporate governance evaluation items every year, and makes improvements year by year based on the indicator evaluation items. No significant deficiencies were found.

Title	Name	Date	Training Institution	Course Name	Training Hours
	Kingston Technology Corporation	2021/09/01	Financial Supervisory Commission	The 13th Taipei Corporate Governance Forum, morning session	3
Director	Representative: Albert Yang	2021/09/01	Financial Supervisory Commission	The 13th Taipei Corporate Governance Forum, afternoon session	3
Independent	C1	2021/09/30	Taiwan Investor Relations Institute (TIRI)	Digital transformation in the post-pandemic era	3
Director	Cheermore Huang	2021/12/28	Taiwan Investor Relations Institute (TIRI)	Analysis of M&A Practice	3
Independent	Ken Lin	2021/09/01	Financial Supervisory Commission	The 13th Taipei Corporate Governance Forum, afternoon session	3
Director	Ken Lin	2021/10/18	Taipei Exchange	Insider Equity Promotion Seminar of Listed Companies and Emerging Companies	3
Independent Director	James Hou	2021/11/18	Dharma Drum Mountain Humanities and Social Improvement Foundation	Change the World with Innovation	3
		2021/12/28	Taiwan Investor Relations Institute (TIRI)	Analysis of M&A Practice	3

Table (1) Continuing education of Directors:

## (IV) Composition and Implementation Status of the Remuneration Committee

$\bigwedge$	Qualifications			Number of
	Quannearions			Other Public
				Companies
				where the
		Professional Qualification	Independence	Individual
		and Work Experience	Analysis	Concurrently
Capacity			Analysis	Serves as a
	ame			Remuneration
				Committee
	$\langle \rangle$			Member
Tu dan an dan t		Mr. Cheermore Huang has been a	Samia as an independent	
Independent	Cheermore	Director of INT TECH (HK) Co.,		None
Director	Huang	Ltd. Since 2019 and has served as		
(Convenor)		the Chairman and President of		
		ILI Technology Corp. He holds a		
		master's degree from the Institute		
			relatives within the second	
		National Tsing Hua University. He has the ability in the areas of		
		commerce, technology, finance		
		and operation judgment, and has	1 2	
		industry experience required.	shareholding of 450,367	
			shares, accounting for	
			0.60%; not being a	
			director, supervisor or	
			employee of a company having a specified	
			relationship with the	
			Company; no pay received	
			by for any services such as	
			business, legal, financial,	
			or accounting services provided to the Company	
			or any affiliate thereof	
			within the past 2 years.	
Independent	Ken Lin		Serve as an independent	
Director			director, conforming to the	
		Mr. Ken Lin has been the	conditions of	
		President of T.N.C. Industrial	independence, including	
		Co., Ltd. since 2018, the	but not limited to the fact that he, his spouse or his	
		Director of OPALS Chemical	relatives within the second	
		Technology Ltd. since 2019, and	degree are not directors,	
		also serves as the President of Foshan T.N.C.Resin Co., Ltd.	supervisors or employees	
		He holds a master's degree from	of the Company or its	
		the Institute of College of	affiliated enterprises;	None
		Management, Fu Jen Catholic	Shareholding of 82,808	
		University, as well as Taiwan	shares, accounting for 0.11%; not being a	
		and USA CPA licenses. He has	director, supervisor or	
		the ability in the areas of	employee of a company	
		commerce, technology, finance	having a specified	
		and operation judgment, and has industry experience required.	relationship with the	
		massi, enperience required.	Company; no pay received	
			by for any services such as	
			business, legal, financial, or accounting services	
			or accounting services	

Independent Director	James Hou	Mr. James Hou has been the Chairman of 94BOT Co., Ltd. and Bogu Net Co., Ltd. since 2017, the Assistant Vice Presider of IBM Taiwan, and also serves as the Vice President of Puyuan Technology Co., Ltd. He holds master's degrees from the Institut of Computer Science, the Ohio State University and National Tsing Hua University. He has the ability in the areas of commerce, technology, finance and operatio judgment, and has industry experience required.	degree are not directors, supervisors or employees of the Company or its affiliated enterprises; does not hold shares of the Company; not being a director, supervisor or employee of a company	None
-------------------------	-----------	---	--	------

- 2. Operations of the Remuneration Committee
  - (1) The Company's Remuneration Committee consists of 3 members.
  - (2) Current Term: From July 8, 2021 to July 7, 2024. The Remuneration Committee held four meetings(A) in the most recent fiscal year, the qualifications and attendance of the committee members are shown as follows:

Title	Name	Attendance in Person (B)	Attendance by Proxy	Rate of Attendance in Person (%) [B/ A]	Remark
Convenor	Cheermore Huang	4	0	100	None
Committee Member	Ken Lin	4	0	100	None
Committee Member	James Hou	4	0	100	None

(3) The discussions and resolutions of the Remuneration Committee and the Company's response to the members' opinions:

(	the company s response to the memo	1	
			The Company's
Demonstia			Actions in
Remuneration	Content of Motions	Resolution	Response to the
Committee	Content of Wotions	Results	Remuneration
			Committee's
			Opinions
	1. The Company's 2021 annual incentive and		Adopted by the
The 3rd Meeting of	reward proposal for managers	all members	Board of Directors
the 5th	2. The performance target setting for the	of the Audit	with consents and
Session(2022.03.03)	Company's managers for 2022	Committee	implemented in
56351011(2022.05.05)		with consents	accordance with
			the resolution.
	1. The Company's proposals for salary	Adopted by	Adopted by the
The 2nd Meeting of	reduction and retention of bonuses for	all members	Board of Directors
the 5th	managers.	of the Audit	with consents and
Session(2021.12.10)		Committee	implemented in
56351011(2021.12.10)		with consents	accordance with
			the resolution.
	1. To propose the convenor and chairman of	Adopted by	Adopted by the
	the fifth Session of the Remuneration	all members	Board of Directors
	Committee	of the Audit	with consents and
	2. Expenses for transportation of directors to	Committee	implemented in
The 1st Meeting of	attend meetings	with consents	accordance with
the 5th	3. Remuneration of independent directors		the resolution.
Session(2021.08.18)	4. Proposal for formulating the Measures on		
	Capital Increase in Cash by Employee Stock		
	Option		
	5. Proposal for the stock subscription for		
	capital increase in cash by managers		

Remuneration Committee	Content of Motions	Resolution Results	The Company's Actions in Response to the Remuneration Committee's Opinions
The 10th Meeting of the 4th Session(2021.05.06)	1. Ratify the salary reduction proposal for the Company's managers (above the level of vice president)	Committee	Adopted by the Board of Directors with consents and implemented in accordance with the resolution.
The 9th Meeting of the 4th Session(2021.03.04)	<ol> <li>Amendments to the Company's Remuneration Committee Charter</li> <li>The Company's 2020 annual incentive and reward proposal for managers</li> <li>The performance target setting for the Company's managers for 2021</li> </ol>	Committee	Adopted by the Board of Directors with consents and implemented in accordance with the resolution.

Other information required to be disclosed:

- I. If the Board of Directors does not accept, or amends, any recommendation of the remuneration committee, specify the board meeting date, meeting session number, content of the recommendation(s), the outcome of the resolution(s) of the Board of Directors, and the measures taken by the Company with respect to the opinions given by of the remuneration committee (e.g., if the salary/compensation approved by the board is higher than the recommendation of the remuneration committee, specify the difference(s) and the reasons): None.
- II. With respect to any matter for resolution by the remuneration committee, if there is any dissenting or qualified opinion of a committee member that is on record or stated in writing, specify the remuneration committee meeting date, meeting session number, content of the motion, the opinions of all members, and the measures taken by the Company with respect to the members' opinion: None.

	TWSE/TPEx Listed Companies and the Reasons Thereof								
				Implementation Status	Deviations from the				
	Item	Yes	No	Description	Sustainable Development Best Practice Principles for TWSE/TPEx Listed Companies and Reasons Thereof				
I.	Has the Company established a governance framework for promoting sustainable development, and established an exclusively (or concurrently) dedicated unit to be in charge of promoting sustainable development? Has the Board of Directors authorized senior management to handle related matters under the supervision of the board?	V		The Company has set up a "Sustainable Development Group", chaired by the President. Each department complies with the Company's Sustainable Development Best Practice Principles and other relevant policies to implement their responsibilities for sustainable development, and reports to the board on a quarterly basis.	No material deviation				
II.	Does the Company conduct risk assessments of environmental, social and corporate governance (ESG) issues related to the Company's operations in accordance with the materiality principle, and formulate relevant risk management policies or strategies?	V		The Company's risk assessment mainly focused on the Company itself. The Risk Management Measures was adopted by the Board of Directors in 2020 as the highest guiding principle of the Company's risk management. Each management unit regularly assesses and reviews risk matters and reports to the President, who shall then summarize major risk matters and report to the Board of Directors on a regularly basis. The Company conducts prevention and control of possible risks in the process of operation and management, and formulates relevant early warning measures. In addition, the Company conducts risk assessments related to the Company's operations based on the principle of materiality, as a reference for the Company's risk management and operation strategies to effectively identify, measure and control the risks of the Company and to control the risks arising from the operating activities within an acceptable range.	No material deviation				
III. (I)	Environmental issues Has the Company set an environmental management system designed to industry characteristics?	v		<ul> <li>(I) The Company attaches great importance to environmental protection management and maintenance,</li> </ul>	No material deviation				

(V) Promotion of Sustainable Development – Implementation Status and Deviations from the Sustainable Development Best Practice Principles for TWSE/TPEx Listed Companies and the Reasons Thereof

ItemYesNoDescriptionSustainab Developm Best Pract Principle for TWSE/TP Listed Companie and Reaso ThereofItemYesNoDescriptionSustainab Developm for TWSE/TP Listed Companie and Reaso ThereofItemand has formulated relevant management measures according to the characteristics of the industry. The Company's main products are integrated circuit (IC) control chips, which are produced by outsourced processing. In addition to entrusting the production to a qualified processing third party that has passed the inspection and meets the requirements of environmental protection process. In addition, in response to the implementation of the European Union Directive on the Restriction of Hazardous Substances (RoHS), the Company has designated special personnel to be responsible for responding to RoHS-related requirements and implementing countermeasures since 2006.No materia deviation(II)Does the Company endeavor to use energy more efficiently and toV(II)The Company strives to reduce packaging materials and reuse					Implementation Status	Deviations
ItemYesNoDescriptionDevelopm Best Pract Principle for TWSE/TP Listed Company and Reaso ThereofItemYesNoDescriptionDevelopm Best Pract Principle for TWSE/TP Listed Company and Reaso ThereofItemand has formulated relevant management measures according to the characteristics of the industry. The Company's main products are integrated circuit (IC) control chips, which are produced by outsourced processing. In addition to entrusting the production to a qualified processing third party that has passed the inspection and meets the requirements of environmental protection testing requirements in terms of production process. In addition, in response to the implementation of the European Union Directive on the Restriction of Hazardous Substances (RoHS), the Company has designated special personnel to be responsible for responding to RoHS-related requirements and implementing countermeasures since 2006.No materia deviation(II)Does the Company endeavor to use energy more efficiently and toV(II)The Company strives to reduce packaging materials and reuse						from the
ItemYesNoDescriptionBest Pract Principle for TWSE/TP Listed Companis and Reaso ThereofItemYesNoDescriptionBest Pract Principle for TWSE/TP Listed Companis management measures according to the characteristics of the industry. The Company's main products are integrated circuit (IC) control chips, which are produced by outsourced processing. In addition to entrusting the production to a qualified processing third party that has passed the inspection and meets the requirements of environmental protection laws and regulations, the Company also requires such third party to meet the environmental protection testing requirements in terms of production process. In addition, in response to the implementation of the European Union Directive on the Restriction of Hazardous Substances (RoHS), the Company has designated special personnel to be responsible for responding to RoHS-related requirements and implementing countermeasures since 2006.No(II)Does the Company endeavor to use energy more efficiently and toV(II)The Company strives to reduce packaging materials and reuseImage: Since 2006.						Sustainable
ItemYesNoDescriptionPrinciple for TWSE/TP Listed Companie and Reaso ThereofImage: The second seco						Development
ItemYes NoDescriptionfor TWSE/TP Listed Compani and Reaso ThereofImage: Image: Ima						Best Practice
Yes No       Description       for         TWSE/TP       Listed         Listed       Companies         and has formulated relevant       and Reaso         Thereof       The company's main products are         integrated circuit (IC) control chips,       which are produced by outsourced         processing third party that has passed       the inspection and meets the         requirements of environmental       processing third party that has passed         protection laws and regulations, the       Company also requires such third         party to meet the environmental       protection testing requirements in         terms of production of the European       Union Directive on the Restriction of         Hazardous Substances (RoHS), the       Company has designated special         personnel to be responsible for       responding to RoHS-related         requirements and implementing       countermeasures since 2006.         (II)       Does the Company endeavor to       V         use energy more efficiently and to       V	Item					-
Image: Company of the second secon		Yes	No		Description	
Image: Companie and Reaso Thereof         and has formulated relevant management measures according to the characteristics of the industry. The Company's main products are integrated circuit (IC) control chips, which are produced by outsourced processing. In addition to entrusting the production to a qualified processing third party that has passed the inspection and meets the requirements of environmental protection laws and regulations, the Company also requires such third party to meet the environmental protection testing requirements in terms of production process. In addition, in response to the implementation of the European Union Directive on the Restriction of Hazardous Substances (RoHS), the Company has designated special personnel to be responsible for responding to RoHS-related requirements and implementing countermeasures since 2006.         (II)       Does the Company endeavor to use energy more efficiently and to       V       (II)       The Company since since 2006.						
and Reaso Thereof         and has formulated relevant management measures according to the characteristics of the industry. The Company's main products are integrated circuit (IC) control chips, which are produced by outsourced processing. In addition to entrusting the production to a qualified processing third party that has passed the inspection and meets the requirements of environmental protection laws and regulations, the Company also requires such third party to meet the environmental protection testing requirements in terms of production process. In addition, in response to the implementation of the European Union Directive on the Restriction of Hazardous Substances (RoHS), the Company has designated special personnel to be responsible for responding to RoHS-related requirements and implementing countermeasures since 2006.         (II)       Does the Company endeavor to use energy more efficiently and to       V						
Image: Control of the control of th						
and has formulated relevant management measures according to the characteristics of the industry. The Company's main products are integrated circuit (IC) control chips, which are produced by outsourced processing. In addition to entrusting the production to a qualified processing third party that has passed the inspection and meets the requirements of environmental protection laws and regulations, the Company also requires such third party to meet the environmental protection testing requirements in terms of production process. In addition, in response to the implementation of the European Union Directive on the Restriction of Hazardous Substances (RoHS), the Company has designated special personnel to be responsible for responding to RoHS-related requirements and implementing countermeasures since 2006.No						
Imanagement measures according to the characteristics of the industry. The Company's main products are integrated circuit (IC) control chips, which are produced by outsourced processing. In addition to entrusting the production to a qualified 					and has formulated relevant	Thereof
(II)Does the Company endeavor to use energy more efficiently and toV(II)The Company strives to reduce processing third party the strike or countermeasures since 2006.						
(II)Does the Company endeavor to use energy more efficiently and toV(II)Company's main products are integrated circuit (IC) control chips, which are produced by outsourced processing. In addition to entrusting the production to a qualified processing third party that has passed the inspection and meets the requirements of environmental protection laws and regulations, the Company also requires such third party to meet the environmental protection process. In addition, in response to the implementation of the European Union Directive on the Restriction of Hazardous Substances (RoHS), the Company has designated special personnel to be responsible for responding to RoHS-related requirements and implementing countermeasures since 2006.(II)Does the Company endeavor to use energy more efficiently and toV						
integrated circuit (IC) control chips, which are produced by outsourced processing. In addition to entrusting the production to a qualified processing third party that has passed the inspection and meets the requirements of environmental protection laws and regulations, the Company also requires such third party to meet the environmental protection testing requirements in terms of production process. In addition, in response to the implementation of the European Union Directive on the Restriction of Hazardous Substances (RoHS), the Company has designated special personnel to be responsible for responding to RoHS-related requirements and implementing countermeasures since 2006.No material deviation(II)Does the Company endeavor to use energy more efficiently and toV(II)The Company strives to reduce packaging materials and reuse					•	
which are produced by outsourced processing. In addition to entrusting the production to a qualified processing third party that has passed the inspection and meets the requirements of environmental protection laws and regulations, the Company also requires such third party to meet the environmental protection testing requirements in terms of production process. In addition, in response to the implementation of the European Union Directive on the Restriction of Hazardous Substances (RoHS), the Company has designated special personnel to be responsible for responding to RoHS-related requirements and implementing countermeasures since 2006.V(II)Does the Company endeavor to use energy more efficiently and toV(II)W(II)The Company strives to reduce packaging materials and reuse						
(II)Does the Company endeavor to use energy more efficiently and toV(II)The Company strives to reduce packaging materials and reuse						
(II)Does the Company endeavor to use energy more efficiently and toV(II)The Company strives to reduce packaging materials and reuse						
(II)Does the Company endeavor to use energy more efficiently and toV(II)The Company strives to reduce packaging materials and reuse						
(II)Does the Company endeavor to use energy more efficiently and toV(II)The Company strives to reduce packaging materials and reuse						
(II)Does the Company endeavor to use energy more efficiently and toV(II)The Company strives to reduce party to meet the and regulations, the Company also requires such third party to meet the environmental protection testing requirements in terms of production process. In addition, in response to the implementation of the European Union Directive on the Restriction of Hazardous Substances (RoHS), the Company has designated special personnel to be responsible for responding to RoHS-related requirements and implementing countermeasures since 2006.					the inspection and meets the	
Company also requires such third party to meet the environmental protection testing requirements in terms of production process. In addition, in response to the implementation of the European Union Directive on the Restriction of Hazardous Substances (RoHS), the Company has designated special personnel to be responsible for responding to RoHS-related requirements and implementing countermeasures since 2006.No material deviation(II)Does the Company endeavor to use energy more efficiently and toV(II)The Company strives to reduce packaging materials and reuse						
(II)Does the Company endeavor to use energy more efficiently and toV(II)The Company strives to reduce packaging materials and reuseV						
(II)Does the Company endeavor to use energy more efficiently and toV(II)The Company strives to reduce packaging materials and reuse						No material
Image: terms of production process. In addition, in response to the implementation of the European Union Directive on the Restriction of Hazardous Substances (RoHS), the Company has designated special personnel to be responsible for responding to RoHS-related requirements and implementing countermeasures since 2006.(II)Does the Company endeavor to use energy more efficiently and toV(II)(III)The Company strives to reduce packaging materials and reuse					- ·	deviation
(II)Does the Company endeavor to use energy more efficiently and toV(II) <td></td> <td></td> <td></td> <td></td> <td></td> <td></td>						
(II)Does the Company endeavor to use energy more efficiently and toV(II)(II)(II)(II)(II)(II)(II)(II)(II)The Company strives to reduce packaging materials and reuse						
Image: Construction of the construc						
(II)       Does the Company endeavor to use energy more efficiently and to       V       (II)       (II)       (III)       Use the Company endeavor to use energy more efficiently and to       V       (III)       (III)       The Company strives to reduce packaging materials and reuse					· · ·	
(II)       Does the Company endeavor to use energy more efficiently and to       V       (II)       (II)       Company has designated special personnel to be responsible for responding to RoHS-related requirements and implementing countermeasures since 2006.						
(II)       Does the Company endeavor to use energy more efficiently and to       V       (II)       (II)       The Company strives to reduce packaging materials and reuse					. ,	
(II)       Does the Company endeavor to use energy more efficiently and to       V       (II)       (II)       The Company strives to reduce packaging materials and reuse						
(II) Does the Company endeavor to use energy more efficiently and to       V       (II) The Company strives to reduce packaging materials and reuse						
countermeasures since 2006.       (II) Does the Company endeavor to use energy more efficiently and to     V     (II) The Company strives to reduce packaging materials and reuse						
(II)Does the Company endeavor to use energy more efficiently and toV(II)The Company strives to reduce packaging materials and reuse						
use energy more efficiently and to packaging materials and reuse	(II) Does the Company endeavor to	V		(II)		
				$\left  \right\rangle$		
	use renewable materials with low				packaging filling materials to reduce	No material
environmental impact? waste generation, reduce deviation	environmental impact?				waste generation, reduce	deviation
environmental load and achieve						
sustainable use of resources.						
(III) Has the Company evaluated the V (III) The Risk Management Measures was	· · ·	V		(III)		
potential risks and opportunities adopted by the Board of Directors in						
posed by climate change for its 2020 as the Company's highest						
business now and in the future and guiding principle in managing						
adopted relevant measures to climate change risk. Each						
address them? management unit regularly assesses	address them?				e e .	
and reviews climate change risk issues and reports to the President						
issues and reports to the President, who shall then report to the Board of No materia						No material
Directors on a regularly basis. deviation					-	
The Company's current assessment					e ,	
in response to climate change						
focused on the increase in the price					· · ·	
of greenhouse gas emissions. The					-	

			Implementation Status	Deviations
Item	Yes	No		from the Sustainable Development Best Practice Principles for TWSE/TPEx Listed Companies and Reasons
			<ul> <li>Company takes action plans to reduce the consumption of natural resources, including improving product energy efficiency, green supply chain management, raw material and waste management, product packaging reduction and recycling, cloud office, reducing operating carbon dioxide concentration and improving energy efficiency in line with the industry. The Company also attaches great importance to the management and maintenance of environmental protection, and regularly carries out promotion and requires the cooperation of all units. The policy is as follows:</li> <li>Full use of paper - advocate double-sided printing to reduce logging and the degree of greenhouse effect.</li> <li>Save energy - advise to turn off lights, turn off air conditioners when leaving and save water, and use energy-saving lamps.</li> <li>Garbage classification - carry out garbage classification.</li> <li>No smoking policy - promote tobacco hazard control law and enforce no-smoking policy in public places.</li> <li>The Company pays attention to the cleanliness of the relevant internal and external environmental maintenance, so as to develop a sustainable development environment.</li> </ul>	Thereof

(IV)	Did the Company collect data for	V	0	[V) ]	The Comp	anv's s	greenh	ouse gas	
(1)	the past two years on greenhouse	ŀ	(-		emissions,		0	•	
	gas emissions, volume of water				consumpti				
	consumption, and the total							ears are as	
	weight of waste, and establish				follows:	re pase	j.		
	policies for greenhouse gas					scope	and ca	tegory: The	
	reduction, reduction of water				•			gn company	
	consumption, or management of							only required	
	other wastes?				for statistic			• •	
								sions from	
								n in 2021 and	
					2020:		<u>r</u>		
				Ţ	Year 7	Fotal e	missic	ons (kg)	
				2	2021		164,13	1	
				2	2020		173,47	4	
				5	Statistics c	of CO2	2 emiss	sions from	
				_	water cons	umpti	on in 2	2021 and	
				_	<u>2020:</u> Voor	Fotol o		ma (Ira)	
					Year 7 2021		160 missic	ons (kg)	
					2021		287		
								watan	
					<u>Statistics c</u> consumpti				
					Year			water	
								(degree)	No material
				~	2021	Jonsul	669	(degree)	deviation
					2021		1,401		
							<i>,</i>	cling in 2021	
				_	and 2020:	n wusi	<u>te reey</u>		
					PC LCD	PCB	Metal	Waste ICs and	
				2021	35 20	84	527	Components 100.74	
				2021	Set Set	84 kg	527 kg	100.74 kg	
				2020	95 15	18	34	406.4	
				T11	Set Set	kg ·	kg ·	kg	
			· · ·					re converted	
								ion coefficient	
					iced by the			Energy. The	
				-	• •		•	an external	
					arty, which				
				tatistic	•	115 a 3	5011-1116	illageu	
					· ·	me to i	reduce	greenhouse	
								ear, with the	
			U U		decreasin	•			
								chieved its	
					reduction				
								ipment and	
					g air condi				
					atures.			-1	
IV.	Social issues								
(I)	Has the Company formulated							elevant labor	
		V	la	aws ar	nd regulati	ons ar	nd has	developed	
	procedures in accordance with				nt manager				No material
	relevant laws and regulations and							claration of	deviation
	international human rights							the United	
	conventions?				s. Relevan	it issue	es in pi	actice	
1			ir	nclude	e:				

				Implementation Status	Deviations			
ľ				*	from the			
					Sustainable			
					Development			
					Best Practice			
	T.				Principles			
	Item	Yes	No	Description	for			
				1 -	TWSE/TPEx			
					Listed			
					Companies			
					and Reasons			
					Thereof			
				1. No operating locations or suppliers that				
				violate or seriously endanger freedom				
				of association and collective				
				bargaining.				
				2. No operating locations and suppliers				
				with significant risk of child labor.				
				3. No operating locations and suppliers				
				with significant risk of forced or				
				compulsory labor incidents.				
				4. No incidents in violating the rights of				
				aborigines.				
				5. No human rights complaints.				
				6. No discrimination occurred.				
				7. No violation of laws and regulations				
				related to the social issues, and no				
				fines.				
				8. No significant physical or potential				
				negative impact of the supply chain on				
				human rights has occurred.	No material			
				As part of the global electronics industry	deviation			
				supply chain, the Company takes the				
				planning and implementation of the Code				
				of Conduct for Responsible Business				
				Alliance as its top priority, and treat all				
				colleagues with dignity and respect.				
				Meanwhile, we urge and require suppliers				
				who have direct contact with the Company				
				to follow the Code of Conduct for				
				Responsible Business Alliance, hoping to				
				enhance the social responsibility of the				
				industry and the awareness of world				
				citizens through the common efforts of the				
				entire supply chain.				
(II)	Has the Company established and	V		(II) Employee salary/compensation:				
()	implemented reasonable employee			The Company conducts employee				
	welfare measures (include			performance appraisal every year,				
	salary/compensation, leave, and			with department and individual				
	other benefits), and are business			performance results, and manages				
	performance or results			employee rewards, punishments and	No material			
	appropriately reflected in			promotions.	deviation			
	employee salary/compensation?			Employee benefit plans:				
	employee salary/compensation?			The Company has set up a system				
				involving various employee benefits,				
				health checks, continuing education,				
				training				

					Implementation Status	Deviations
	Item		NT			from the Sustainable Development Best Practice Principles
		Yes	No		Description	for TWSE/TPEx Listed Companies and Reasons Thereof
					and retirement for employees to stimulate the morale and ensure the work progress. The Company has set up an employee welfare committee to make planing for various quality benefits, such as travel allowance, birthday gift coupon, maternity/marriage/burial allowances, etc. Diversity and equality in workplace: The Company has achieved equal pay for equal work for men and women, provided equal promotion opportunities, and maintained over 14% women in executive positions, promoting sustainable and inclusive economic growth. In 2021, the Company' female employees accounted for 27.8% on average, and female executives accounted for 15% on average. Business performance is reflected in employee salary/compensation: The Company conducts a market salary survey every year, and adjusts the salary according to the market salary level, economic trends and individual performance to maintain overall salary competitiveness.	No material deviation
(III)	Does the Company provide employees with a safe and healthy working environment, and implement regular safety and health education for employees?	V		(III)	The Company has adopted the Code of Practice for Safety and Health and believes that employees who are physically and mentally healthy can achieve high-efficiency and high- quality performance at work. Therefore, the Company is committed to providing employees with health check-ups and enhancing employees' knowledge and methods of health information and self-health management through a variety of health information promotion. In terms of work safety, the Company develops employees' emergency response ability and safety concept	No material deviation

					Implementation Status	Deviations
	Item	Yes	No		Description	from the Sustainable Development Best Practice Principles for TWSE/TPEx Listed Companies and Reasons Thereof
(IV)	Does the Company establish	V		(IV)	and strengthens their cognitive ability through continuous education, training and promotion, so as to reduce the occurrence of unsafe behaviors and accidents. The Company organizes career	
	effective career development and training plans for its employees?				development programs or educational training for employees from time to time, and provides online courses for employees and online learning platforms from external professional organizations to enhance employees' career skills.	No material deviation
(V)	Does the Company comply with the relevant laws and international standards with regards to customer health and safety, customer privacy, and marketing and labeling of products and services, and implement consumer protection and grievance policies?	V		(V)	The Company is in compliance with relevant laws and regulations as well as international standards when it comes to marketing and labeling of products and services.	No material deviation
(VI)	Has the Company formulated supplier management policies requiring suppliers to comply with relevant regulations on issues such as environmental protection, occupational safety and health, or labor rights, and what is the status of their implementation?	V		(VI)	The Company has established management policies related to suppliers, such as Suppliers' Environmental Prohibited Substances Management Regulations and Environmental Restricted Substances Control Procedures. For all products designed, manufactured and sold by the Company, the products produced by suppliers are regulated to be in compliance with the regulations on the restriction of prohibited and restricted substances and the recognition of green products of suppliers. The Company regularly commissions qualified ISO 17025- accredited laboratories for testing of returned product samples every year to ensure the compliance with laws and regulations of products.	No material deviation
V.	Does the Company refer to international reporting standards or guidelines when preparing its sustainability report and other		V		Company has not prepared any corporate social responsibility report or other reports.	No preparation

				Implementation Status	Deviations					
					from the Sustainable					
					Development Best Practice					
					Principles					
	Item	Yes	NT.	Description	-					
		res		Description	for TWSE/TPEx					
					Listed					
					Companies and Reasons					
					Thereof					
	reports disclosing non-financial				Thereof					
	information? Does the Company									
	obtain third party assurance or									
	certification for the reports above?									
VI.										
V 1.				ciples for TWSE/TPEx Listed Companies, r						
	*				neuse					
	describe any deviation from the principles in the Company's operations: The Company has formulated its Corporate Social Responsibility Best Practice Principles, Ethical									
	Corporate Management Best Practice Principles, Rules of Procedure for Board of Directors Meetings,									
				Procedure for Shareholders Meetings, the ru						
				tem, Implementation Rules for Internal Audi						
				cedures for Lending Funds to Others, etc. to						
VII.	<u>^</u>			tter understanding of the Company's promoti						
	sustainable development:									
	<b>^</b>	a me	emb	er of social citizens, an enterprise must fulfil	l its civic					
				peration mechanism of our daily operation. I						
				rough corporate commitment, social care and						
				corporate governance and take full responsib						
				diting systems such as the Board of Directors						
	· · ·			e are committed to continuous innovation in						
				y through a commitment to quality control th						
				culture. We are responsible for our customers						
	environment.			1						
	1. In order to promote employment	for	the o	disabled and improve employee welfare, the	Company has					
				urs to provide massage services through the						
	Zhubei Employment Service Cer			· · · · · · · · · · · · · · · · · · ·						
			abo	out 360 hours for using this service. The amo	unt of					
	cooperation totaled NT\$202.000	2. In 2021, there were 720 person-time, about 360 hours for using this service. The amount of								

2. In 2021, there were 720 person-til cooperation totaled NT\$303,000.

	Listed Companies and the	he Ro	easo			
		L		Im	plementation Status	Deviations
	Evaluation Item	Yes	No		Description	from the Ethical Corporate Management Best Practice Principles for TWSE/TPEx Listed Companies and Reasons Thereof
I. (I)	Establishment of ethical corporate management policies and programs Does the Company have an ethical corporate management policy approved by its Board of Directors, and bylaws and publicly available documents addressing its corporate conduct and ethics policy and measures, and commitment regarding implementation of such policy from the Board of Directors and the top management team?	V		(I)	The Company has formulated its Ethical Corporate Management Best Practice Principles, which is posted on the company website. It stipulates that all directors, managerial officers, employees and trustees of the Company shall uphold the principle of ethical management and actively implement the concept of ethical corporate management.	No material deviation
(II)	Whether the Company has established an assessment mechanism for the risk of unethical conduct; regularly analyzes and evaluates, within a business context, the business activities with a higher risk of unethical conduct; has formulated a program to prevent unethical conduct with a scope no less than the activities prescribed in Article 7, paragraph 2 of the Ethical Corporate Management Best Practice Principles for TWSE/TPE Listed Companies?	V		(II)	The Company has clearly set out in its Ethical Corporate Management Best Practice Principles the situation of preventing unethical conduct and the relevant operating procedures and behavior guidelines. The Company has also set out a whistleblowing system and procedures in the Ethical Corporate Management Best Practice Principles, and implemented accordingly.	No material deviation
(111)	Does the Company clearly set out the operating procedures, behavior guidelines, and punishment and appeal system for violations in the unethical conduct prevention program, implement it, and regularly review and revise the plan?			(111)	The Company has clearly set out in its Ethical Corporate Management Best Practice Principles the situation of preventing unethical conduct and the relevant operating procedures and behavior guidelines. The Company has also set out a whistleblowing system and procedures in the Ethical Corporate Management Best Practice Principles. And the annual review procedures are in line with the	No material deviation

### (VI) Ethical Corporate Management – Implementation Status and Deviations from the Ethical Corporate Management Best Practice Principles for TWSE/TPEx Listed Companies and the Reasons Thereof

			-	Im	plementation Status	Deviations
	Evaluation Item	Yes	No		Description	from the Ethical Corporate Management Best Practice Principles for TWSE/TPEx Listed Companies and Reasons Thereof
					amendments of regulations and the actual operation of the Company.	
II. (I)	Ethical management practice Does the Company assess the ethics records of those it has business relationships with and include ethical conduct related clauses in the business contracts?		V	(I)	The Company has assessed the ethics records of those it has business relationships with but did not include ethical conduct related clauses in the business contracts,	
(11)	Has the Company set up a dedicated unit to promote ethical corporate management under the Board of Directors, and does it regularly (at least once a year) report to the Board of Directors on its ethical corporate management policy and program to prevent unethical conduct and monitor their implementation?	V		(11)	To improve the management of corporate social responsibility, the President's office designates appropriate units to be responsible for the amendment, implementation, interpretation, consulting service and notification of the procedures or systems of ethical corporate management, and report to the Board of Directors. And the annual review procedures are in line with the amendments of regulations and the actual operation of the Company.	No material deviation
(III)	Has the Company established policies to prevent conflict of interests, provided appropriate communication and complaint channels, and properly implemented such policies?	V		(III)	The Company has established a Code of Ethical Conduct to provided policies of interest conflicts prevention, as well as appropriate representation channels, and implement them.	
(IV)	Does the Company have effective accounting and internal control systems in place to enforce ethical corporate management? Does the internal audit unit follow the results of unethical conduct risk assessments and devise audit plans to audit compliance with the systems to prevent unethical conduct or hire outside accountants to perform the audits?	V		(IV)	In order to implement ethical management, the Company has formulated its Ethical Corporate Management Best Practice Principles, Code of Ethical Conduct and Work Rules, which specifically stipulate the matters to be paid attention to by directors, managerial officers, employees and persons with substantial control in the performance of	

			Implementation Status	Deviations
Evaluation Item	Yes	No	Description	from the Ethical Corporate Management Best Practice Principles for TWSE/TPEx Listed Companies and Reasons Thereof
			their business, including but not limited to prohibition of receiving improper benefits, prohibition of illegal political donations, no business dealings with persons suspected of risks in ethical management, improper charitable donations and the confidentiality obligation of trade secrets and sensitive information obtained for business activities, and compliance with laws and regulations in performing business activities, etc. During the discussion and voting of each board meeting, the attending directors were informed to pay attention to recusal of interest. Regularly promote the education and training of insider trading to employees. The Company has set up complaint mailboxes on internal and external websites, and the audit office is responsible for accepting the investigation and tracking of complaints. In addition, the Company has established an effective accounting system and internal control system for business activities with high risk of unethical management. The audit unit is responsible for planning and executing the audit plan based on the risk assessment. In case of special circumstances, the Company will establish a separate project to audit. Up to now, the Auditing Office has not	No material deviation

				Implementation Status	Deviations
	Evaluation Item	Yes	No	Description	from the Ethical Corporate Management Best Practice Principles for TWSE/TPEx Listed Companies and Reasons Thereof
				received reports or comp	
	Does the Company provide internal and external ethical corporate management training programs on a regular basis?	V		of dishonesty or immora (V) The Company attaches g importance to the implementation of the principle of integrity for employees in its daily business, and plans the "Information Environme Information Security Promotion" course in the newcomer training course emphasizing that tangible information equipment a intangible information as should be properly kept a kept confidential to avoid leakage of company secre The Company also regul implements "insider trading disclose it to others is no allowed. The Company co out the promotion of "inst trading" to all employees respectively on March 22 2021, and on the executi meeting in the fourth qua 2021 which was perform executives. In addition, i first quarter of each year Company regularly prom insider trading to directoo reports the implementation internal major information processing procedures to Board of Directors.	lity.         reat         all         nt and         be,         ee,         e         nd         ssets         and         d         ets.         arly         ing         he         n to         gor         t         carried         sider         s         3,         ve         arter of         ed by         n the         , the         notes         rs and         on of         on
III. (I)	Implementation of complaint procedures Has the Company established specific whistle-blowing and reward procedures, set up conveniently	v		<ol> <li>The Company has establ a Code of Ethical Condu encourages employees to report to Supervisors upor</li> </ol>	ct, and

				Implementation Status	Deviations
	Evaluation Item	Yes	No	Description	from the Ethical Corporate Management Best Practice Principles for TWSE/TPEx Listed Companies and Reasons Thereof
and a speci	ssible whistle-blowing channels, appointed appropriate personnel ifically responsible for handling plaints received from whistle- rers?			suspicion or discovery of any activity in violation of a law or regulation or the code of ethical conduct. In addition, in case of any director, independent director or manager violating the code, the independent director shall notify the chairman, and the chairman shall authorize appropriate personnel to conduct an audit, and report the audit results to the Board of Directors for resolution.	
opera the co meas mech	the Company established standard ation procedures for investigating omplaints received, follow-up sures taken after investigation, and nanisms ensuring such complaints andled in a confidential manner?			<ul> <li>(II) In accordance with the reporting system as provided in Article 21 of the Ethical Corporate Management Best Practice Principles, any</li> </ul>	No material deviation
from	the Company adopted proper sures to protect whistle-blowers retaliation for filing complaints?	V		(III) The Company strengthens the promotion of moral concept, encourages employees to report the behavior violating laws and regulations. Whistle- blowers will be fully protected by the Company from retaliation for filing complaints.	
Does the Co corporate m results of th	ngthening information disclosure ompany disclose its ethical nanagement policies and the neir implementation on its website rket Observation Post System	V		1 0	No material deviation

				Implementation Status	Deviations
	Evaluation Item				from the
					Ethical
					Corporate
					Management
					<b>Best Practice</b>
		Yes	No	Description	Principles
		res			for
					TWSE/TPEx
					Listed
					Companies
					and Reasons
					Thereof
V.	If the Company has adopted its own eth	nical o	orpo	rate management best practice principl	es based on
	the Ethical Corporate Management Bes	t Prac	ctice l	Principles for TWSE/TPEx Listed Con	npanies,
	please describe any deviations between	the p	rincip	ples and their implementation: None.	
VI	Other important information to facilitat	e a he	etter u	inderstanding of the status of operation	of the

- VI. Other important information to facilitate a better understanding of the status of operation of the Company's ethical corporate management policies: For relevant information about the Company's Ethical Corporate Management Best Practice Principles, please refer to the Market Observation Post System (MOPS) or the company website.
  - (VII) The Company has provided channels for inquiries of the Corporate Governance Best Practice Principles and related regulations: Please refer to the company website.

Website:http://www.3system.com.tw/zh-tw/investor/rule

(VIII)Other significant information that will provide a better understanding of the state of the Company's implementation of corporate governance:

The Company continues to invest resources to strengthen corporate governance operations, and set up a governance zone on the Company website to explain the state of corporate governance, attached with corporate governance related laws and regulations for inquiry and download, and immediately discloses major announcements. Website:http://www.3system.com.tw/zh-tw/investor/rule

#### (IX) Status of Implementation of Internal Control System

#### 1. Internal Control Statement

Solid State System Co., Ltd.

#### Statement on Internal Control System

Date: March 3, 2022

According to the self-evaluation results of internal control system by the Company in 2021, we hereby states as follows:

- I. The Company acknowledges that it is the responsibility of the Board of Directors and managerial officers to establish, implement, and maintain the established internal control system. The internal control system is designed to provide reasonable assurance for the effectiveness and efficiency of the operations (including profitability, performance and protection of assets), reliability, timeliness, and transparency of reporting, and compliance with applicable laws and regulations.
- II. An internal control system has inherent limitations. No matter how perfectly designed, an effective internal control system can provide only reasonable assurance of accomplishing its 3 stated objectives above. Moreover, the effectiveness of an internal control system may be subject to changes due to extenuating circumstances beyond control. Nevertheless, the internal control system contains self-monitoring mechanisms, and the Company takes immediate remedial actions in response to any identified deficiencies.
- III. The Company makes judgments on whether the design and implementation of the internal control system are effective in accordance with the judgments items of effectiveness of internal control system specified in the Regulations Governing Establishment of Internal Control Systems by Public Companies (hereinafter referred to as "the Regulations"). The Regulations are made to examine the following five factors during the management and control process: (1) control environment, (2) risk assessment and response, (3) control activities, (4) information and communication, and (5) supervision. Each key component includes several items. Please refer to the Regulations for the aforementioned items.
- IV. The Company has evaluated the design and operating effectiveness of the internal control system according to the Regulations.
- V. In accordance with the aforementioned evaluation, the Company has found that the design and implementation of the internal control system (including the assessment and management of subsidiaries), as of December 31, 2021, including the efficacy of understanding operations, the efficiency of achievement of objectives, reliability in reporting, timeliness, and compliance with the relevant guidelines and laws, are effective and can reasonably provide assurance of the aforesaid goals.
- VI. This statement is an integral part of the Company's annual report and prospectus and will be made public. Any falsehood, concealment, or other illegality in the content made public will entail legal liability under Articles 20, 32, 171, and 174 of the Securities and Exchange Act.
- VII. This statement has been approved on March 3, 2022 by the Board of Directors, and out of the 7 Board members in attendance, none has objected to this statement and all consented to the content expressed herein.

Solid State System Co., Ltd. Chairman: Jeffrey Lin (signature and seal) President: Tim Hu (signature and seal)

- 2. Where a CPA has been entrusted to carry out a special audit of the internal control system: None.
- (X) Any legal penalty enacted upon this Corporation and its personnel, or any penalty, major defects, and state of improvements enacted by this Corporation upon its personnel for violating the rules of the ICS during the most recent year up to the publication date of this report: None.
- (XI) Material Resolutions of A Shareholders Meeting or A Board of Directors Meeting During the Most Recent Fiscal Year or During the Current Fiscal Year up to the Date of Publication Date of the Annual report:

Resolutions of Shareholders Meetings		Implementation Status							
Proposals:	Proposals:								
1. 2020 Business Reports and	1. The Com	apany's 2020 Parent Company Only Financial							
Financial Statements	Statements	s and the Consolidated Financial Statements have							
	been adop	ted by resolution of the Board of Directors, which							
	1	have been audited and attested by CPAs Lu, Chien-Hui and Yu,							
		1 from KPMG Taiwan, and submitted together with							
		ess Report to the Audit Committee for review, with							
		Committee's Review Report issued and adopted by							
	voting.								
2. Proposal for the 2020 Loss	2. The net lo	ss after tax of the Company for the year 2020 was							
Recovery Plan	NT\$78,35	5,011, and the accumulated loss to be covered was							
	NT\$274,7	42,340, which will not be covered for the time being.							
	Adopted b	-							
Discussion and election matters:	Discussions:								
1. Amendments to the Procedure	1. Adopted b	y voting.							
	2. Adopted b								
2. Proposal for the issuance of		d list is as follows:							
common stock for capital	Title	Name							
increase in cash by private	Director	Trusted Investment Account of KIOXIA Corp. by First Commercial Bank KIOXIA Corporation							
equity	Director	Representative: Hatanaka Kojiro							
3. Re-election of the 9th Session		Trusted investment account of Kingston Technology Corporation by							
of Director	Director	Chinatrust Commercial Bank (Kingston Technology Corporation)							
		Representative: Albert Yang							
4. Release of new directors and	Director Director	Jeffrey Lin Tim Hu							
their representatives from the	Independent								
restrictions on non-	Director	Cheermore Huang							
competition	Independent Director	Ken Lin							
	Independent	James Hou							
	Director								
	4. Adopted b	y voung.							

#### 1. 2021 Shareholders' Meeting

2.	Board meetings in 2021 and during the current fiscal year up to the date
	of publication of the annual report

	· ·	n of the ann	
Session	Matters	Independent	Resolutions of Board Meetings
	Specified in	Directors'	
	Article 3 of the	Opinions	
	Securities and		
	Exchange Act		
		None	2021 Business Reports and Financial Statements
		None	Proposal for the 2021 Loss Recovery Plan
	$\checkmark$	None	Proposal for the preparation of Statement of
			Internal Control System for 2021
	$\checkmark$	None	Proposal for CPA's compensation and evaluation of
			independence and competency of CPAs
	$\checkmark$	None	Proposal for the amendments to the Company's
The 5th Meeting			Operation Procedures for Acquisition and Disposal
of the 9th			of Assets
Session		None	The Company's 2021 annual incentive and reward
(2022.03.03)			proposal for managers
(2022/00/00)		None	The performance target setting for the Company's
			managers of managers for 2022
	✓	None	Proposal for the changes in the original plan for
			capital increase in cash by private equity
_	✓	None	Proposal for the issuance of common stock for
			capital increase in cash by private equity
		None	Proposal for convening the 2022 Annual
		<b>N</b> T	Shareholders' Meeting
		None	Proposal for the 2022 Annual Audit Plan.
The 4th Meeting		None	Business Plan and Budget for 2022.
of the 9th Session		None	The Company's appropriation of incentive fund
(2021.12.16)		None	recovery under the employee stock ownership plan.
(2021.12.10)		INORE	The Company's proposals for salary reduction and retention of bonuses for managers.
The 3rd Meeting		None	Proposal for applying for renewal of bank
of the 9th		INDITE	comprehensive loan line .
Session		None	Proposal for applying for renewal of bank forward
(2021.11.04)		None	exchange limit.
		None	Expenses for transportation of the Company's
		rune	directors to attend meetings
		None	Remuneration of the Company's independent
The 2nd Meeting			directors
of the 9th		None	Proposal for the issuance of new shares for capital
Session			increase in cash in 2021
(2021.08.18)		None	Proposal for formulating the Measures on Capital
			Increase in Cash by Employee Stock Option
		None	Proposal for the stock subscription for capital
			increase in cash by managers
The 1st Meeting		None	Election of the 9th Session of the Company's
of the 9th			chairman of the board
Session		None	Appointment of the members of the 5th
(2021.08.10)			remuneration Committee of the Company

Session	Matters Specified in Article 3 of the Securities and Exchange Act	Independent Directors' Opinions	Resolutions of Board Meetings
The 18th Meeting of the 8th Session (2021.06.21)		None	Proposal to reschedule the date and venue of the 2021 General Shareholders' Meeting of the Company
		None	Ratify the salary reduction proposal for the Company's managers (above the level of vice president)
The 17th Meeting of the 8th Session (2021.05.06)		None	Written proposal of shareholders holding more than 1% of the Company, nomination of directors (including independent directors) and review of the list of candidates for independent director
		None	Nomination of directors by the Board of Directors and review of the list of candidates for independent director
		None	Release of new directors and their representatives from the restrictions on non-competition
		None	Assignment of director and supervisor of the subsidiary VICHIP Corporation Limited
		None	2020 Business Reports and Financial Statements
		None	Proposal for the 2020 Loss Recovery Plan
	✓	None	Proposal for the preparation of Statement of Internal Control System for 2020
	$\checkmark$	None	Proposal for CPA's compensation and evaluation of independence and competency of CPAs
		None	Amendments to the Company's Remuneration Committee Charter
		None	Amendments to the Procedure for the Election of Directors
The 16th Meeting of the		None	The Company's 2020 annual incentive and reward proposal for managers
8th Session (2021.03.11)		None	The performance target setting for the Company's managers for 2021
	~	None	Proposal for the changes in the original plan for capital increase in cash by private equity
	$\checkmark$	None	Proposal for the issuance of common stock for capital increase in cash by private equity
		None	General reelection of the 9th Session of Director
		None	Release of new directors and their representatives
			from the restrictions on non-competition
		None	Proposal for convening the 2021 Annual Shareholders' Meeting

- (XII) Where, During the Most Recent Fiscal Year or During the Current Fiscal Year up to the Date of Publication of the Annual Report, A Director has Expressed A Dissenting Opinion with Respect to A Material Resolution Passed by the Board of Directors, and Said Dissenting Opinion Has Been Recorded or Prepared as A Written Declaration, the Principal Content Thereof: None.
- (XIII) A Summary of Resignations and Dismissals of the Chairman, President, Chief Accounting Officer, Chief Financial Officer, Chief Internal Auditor, Chief Corporate Governance Officer and Chief Research and Development Officer During the Most Recent Fiscal Year and During the Current Fiscal Year Up to the Date of Publication of the Annual Report: None.
- V. Information on CPA Professional Fees
  - (I) The non-audit fees paid by the Company to the CPA, to the accounting firm of the CPA, and/or to any affiliated enterprise of such accounting firm in 2021 are as follows:

Name of Accounting Firm	Name of CPAs	Audit Period	Audit Fees	Non-audit Fees	Total	Note
KPMG Taiwan	Grace Lu and Alen Yu	2021.01.01~ 2021.12.31	1,525	485	2,010	Industrial and commercial registration, transfer pricing service fees, tax attestation fees.

Monetary unit: NT\$ thousand

- (II) When the Company changes its accounting firm and the audit fees paid for the fiscal year in which such change took place are lower than those for the previous fiscal year, the amounts of the audit fees before and after the change and the reasons shall be disclosed: None.
- (III) When the audit fees paid for the current fiscal year are lower than those for the previous fiscal year by 10 percent or more, the reduction in the amount of audit fees, reduction percentage, and reason(s) therefor shall be disclosed: None.
- VI. Information on Replacement of CPAs: None.
- VII. The Company's Chairman, President or any Managerial Officer in Charge of Finance or Accounting Matters Has in the Most Recent Year Held a Position at the Accounting Firm of Its Certified Public Accountant or at an Affiliated Enterprise of Such Accounting Firm: None.

VIII. The State of Any Transfer of Equity Interests And/or Pledge of or Change in Equity Interests by a Director, Supervisor, Managerial Officer, or Shareholder with a Stake above More than 10 Percent During the Most Recent Fiscal Year or During the Current Fiscal Year up to the Date of Publication of the Annual Report

				Unit: In Thou	sands of Shares
		20	21	As of Apr	il 30, 2022
Title	Name	Change in Number of Shares Held	Change in Number of Shares Pledged	Change in Number of Shares Held	Change in Number of Shares Pledged
Chairman	Jeffrey Lin	281	0	(1)	0
Director and President	Tim Hu	20	0		
	Kioxia Corporation	0	0	0	0
Director	Representative: Hatanaka Kojiro	0	0	0	0
Dimenter	Kingston Technology Corporation	225	0	0	0
Director	Representative: Albert Yang	0	0	0	0
Independent Director	Cheermore Huang	20	0	0	0
Independent Director	Ken Lin	9	0	0	0
Independent Director	James Hou	0	0	0	0
Vice President of R&D	Cheng Liou	59	0	0	0
Senior Vice President	Flink Chiu	100	0	0	0
Assistant Vice President	Richard Lin	11	0	0	0
Finance and Accounting Supervisor	Joepye Tseng	36	0	0	0

(I) Changes in and Pledge of Shareholding of Directors, Managerial Officers, and Major Shareholders

(II) Where the counterparty involved in the transfer or pledge of the shareholder's equity is a related party: None.

IX. Relationship Information, if Among the Company's 10 Largest Shareholders Any One is A Related Party or A Relative Within the Second Degree of Kinship of Another

		2				0	Unit:	shares; April	23, 2022
Name		urrent eholding	Spouse	olding by and Minor ildren		olding by minees	Nat Relation Top 10 S Where Relate Spouses, within Degree of At	Remark	
	Number of Shares	0	Number of shares	Shareholdin ratio	Number of Shares	Shareholding ratio	Number Of Shares	Shareholding ratio	
Kingston Technology Corporation	5,231,190	7.00%	0	0	0	0	None	None	None
Representative: Albert Yang	0	0	0	0	0	0	Non	None	None
KIOXIA Corporation	5,065,847	6.78%	0	0	0	0	Non	None	None
Representative: Hatanaka Kojiro	0	0	0	0	0	0	Non	None	None
TA YU CHEN	3,407,450	4.56%	(Note)	(Note)	(Note)	(Note)	Non	None	None
CHIH LIANG TSAO	3,274,374	4.38%	(Note)	(Note)	(Note)	(Note)	Non	None	None
YU LIEN CHIANG	2,754,621	3.69%	(Note)	(Note)	(Note)	(Note)	Non	None	None
Jeffrey Lin	2,549,277	3.41%	12,250	0.02%	(Note)	(Note)	Non	None	None
UMC capital	2,400,000	3.21%	0	0	0	0	Non	None	None
Representative: CHIA TSUNG HUNG	0	0	(Note)	(Note)	(Note)	(Note)	Non	None	None
Powertech Technology (Singapore) Pte. Ltd.	2,053,285	2.75%	0	0	0	0	Non	None	None
Representative: TU KUNG TSAI	0	0	(Note)	(Note)	(Note)	(Note)	Non	None	None
Fortemedia, Inc.	1,600,000	2.14%	0	0	0	0	Non	None	None
Representative: IOU DIN CHEN	0	0	(Note)	(Note)	(Note)	(Note)	Non	None	None
JUNG CHIN CHANG	1,437,817	1.93%	(Note)	(Note)	(Note)	(Note)	Non	None	None

Note: No data available.

X. Total Number of Shares and Total Equity Stake Held in Any Single Enterprise by the Company, Its Directors, Managerial Officers, and Any Companies Controlled Directly or Indirectly by the Company

Unit: Share; %

						Unit. Shale, 70
Investee Enterprise		nent by the mpany	Di Sup Manage and I Indirect Entit Co	ment by the rectors, ervisors, erial Officers Directly or ly Controlled ties of the ompany	Total Investment	
	Number of Shares	Shareholding Ratio	Number of Shares	Shareholding Ratio	Number of Shares	Shareholding Ratio
VICHIP Corporation Limited	500,492	100.00	0	0	500,492	100.00

# Chapter 4. Capital Overview

## I. Capital and Shares

## (I) Source of Capital

### Unit: thousand shares/NT\$ thousand; April 23, 2022

							, I	- ) -
		Authoriz	ed Capital	Paid-in	n Capital	Note		
Month/Year	Issued Price	Number of Shares	Amount	Number of Shares	Amount	Source of Capital	Capital Increase by Assets Other than Cash	Others
1998.11.26	10	20,000	200,000	6,000	60.000	Incorporation capital	None	Note 1
2000.05.24	10	20,000	200,000		100,000	NT\$40,000 thousand, capital increase in cash	None	Note 2
2001.03.28	10	20,000	200,000	15,000	150,000	NT\$50,000 thousand, capital increase in cash	None	Note 3
2002.06.11	12	36,000	360,000	16,500	165,000	NT\$15,000 thousand, capital increase in cash	None	Note 4
2002.06.11	10	36,000	360,000	21,050	210,500	NT\$45,500 thousand, capital increase from earnings	None	Note 4
2003.01.13	75	36,000	360,000	27,650	276,500	NT\$66,000 thousand, capital increase in cash	None	Note 5
2003.08.28	10	50,000	500,000	33,555.3	335,553	NT\$59,053 thousand, capital increase from earnings	None	Note 6
2004.11.15	10	55,000	550,000	41,490.8	414,908.6	NT\$45,800.3 thousand, capital increase from earnings NT\$33,555.3 thousand, capital increase from capital surplus	None	Note 7
2005.09.30	10	62,000	620,000	45,596	455,960.55	NT\$24,455.61 thousand, capital increase from earnings NT\$16,596.34, capital increase from capital surplus	None	Note 8
2006.08.30	10	62,000	620,000	47,336	473,360	NT\$17,399.45 thousand, capital increase from earnings	None	Note 9
2007.03.05	15	62,000	620,000	47,537	475,370	NT\$2,010 thousand, conversion of employee stock options	None	Note 10
2007.05.03	15	62,000	620,000	47,646.7	476,467.5	NT\$1,097.5 thousand, conversion of employee stock options	None	Note 11
2007.09.07	15	62,000	620,000	50,002	500,020.53	NT\$22,653.03 thousand, capital increase from earnings NT\$900 thousand, conversion of employee stock options	None	Note 12
2007.11.16	17.9、15	62,000	620,000	50,280.8	502,808.03	NT\$2,787.5 thousand, conversion of employee stock options	None	Note 13
2008.01.10	25	62,000	620,000	56,620.8	566,208.03	NT\$63,400 thousand, capital increase in cash	None	Note 14
2008.06.04	15	62,000	620,000	54,793.6	547,936.78	NT\$4,008.75 thousand, conversion of employee stock options NT\$22,280 thousand, capital reduction by treasury shares	None	Note 15
2008.07.08	15	62,000	620,000	54,948.5	549,485.53	NT\$1,548.75 thousand, conversion of employee stock options	None	Note 16
2008.09.08	17.5	75,000	750,000	60,674.5	606,745.53	NT\$57,260 thousand, capital increase by private placement	None	Note 17
2009.01.23	15	75,000	750,000	60,689.5	606,895.53	NT\$150 thousand, conversion of employee stock options	None	Note 18
2009.05.27	15	75,000	750,000	60,902.5	609,025.53	NT\$2,130 thousand, conversion of employee stock options	None	Note 19
2009.08.28	15	75,000	750,000	60,940.5	609,405.53	NT\$380 thousand, conversion of employee stock options	None	Note 20
2009.11.27	15	75,000	750,000	61,483.5	614,835.53	NT\$5,430 thousand, conversion of employee stock options	None	Note 21
2010.04.01	15 \ 24.3	75,000	750,000	61,676.8	616,768.03	NT\$1,932.5 thousand, conversion of employee stock options	None	Note 22
2010.05.31	15 \ 24.3	75,000	750,000	62,154.5	621,545.53	NT\$4,777.5 thousand, conversion of employee stock options	None	Note 23

		Authoriz	zed Capital	Paid-ir	n Capital	Note	
Month/Year	Issued Price	Number of Shares	Amount	Number of Shares	Amount	Source of Capital Increase by Assets Other than Cash	Others
2010.09.06	24.3	75,000	750,000	62,189.5	621,895.53	NT\$350 thousand, conversion of None Performance None	Note 24
2010.12.13	15 \ 24.3	75,000	750,000	62,238.8	622,388.03	NT\$492.5 thousand, conversion of None Pemployee stock options	Note 25
2011.07.21	14.6 × 23.9	75,000	750,000	62,467.8	624,678.03	NT\$2,290 thousand, conversion of None Perpendicular None	Note 26
2011.09.15	14.6 \ 23.9	75,000	750,000	62,492.8	624,928.03	NT\$250 thousand, conversion of None P employee stock options	Note 27
2011.12.16	14.6 × 23.9	75,000	750,000	62,548.5	625,485.53	NT\$557.5 thousand, conversion of None Nemployee stock options	Note 28
2013.12.25	19.2	75,000	750,000	70,048.5	700,485.53	NT\$75,000 thousand, private common None None	Note 29
2014.03.05	23.9	75,000	750,000	70,249.5	702,495.53	NT\$2,010 thousand, conversion of None Pemployee stock options	Note 30
2014.06.04	23.9	75,000	750,000	70,423.5	704,235.53	employee stock options	Note 31
2014.08.29	23.4	75,000	750,000	70,563.5	705,635.53	employee stock options	Note 32
2014.11.26	23.4	75,000	750,000	70,773.5	707,735.53	employee stock options	Note 33
2015.04.07	23.4	75,000	/50,000	70,859.5	708,595.53	employee stock options	Note 34
2015.08.13	27	120,000	1,200,000	80,859.5		cash	Note 35
2020.08.25	10	120,000	1,200,000	64,687.6	646,876.42	NT\$161,719, capital reduction None N	Note 36
2021.12.07	10	120,000	1,200,000	74,687.6	746,876.42	NT\$100,000 thousand, capital increase in None A start None None None None None None None None	Note 37

Note 1. Incorporated as approved by Letter No. 87352342 issued on November, 26, 1998.

Note 2. Approved by Letter No. (089) 115806 issued on May 24, 2000.

Note 3. Approved by Letter No. (090) 9001105070 issued on March 28, 2001.

Note 4. Approved by the Ministry of Economic Affairs Letter No. Economic Letter-Commerce-09101206500 issued on June 11, 2002.

Note 5. Approved by the Ministry of Economic Affairs Letter No. Economic Letter-Commerce-09201003450 issued on January 13, 2003.

Note 6. Approved by the Ministry of Economic Affairs Letter No. Economic-Central-09232589900 issued on August 28, 2003.

Note 7. Approved by the Ministry of Economic Affairs Letter No. Economic-Central-09333029510 issued on November 15, 2004.

Note 8. Approved by the Ministry of Economic Affairs Letter No. Economic-Central-09432893200 issued on September 30, 2005.

Note 9. Approved by the Ministry of Economic Affairs Letter No. Economic-Central-09532759340 issued on August 30, 2006.

Note 10. Approved by the Ministry of Economic Affairs Letter No. Economic-Central-09631762180 issued on March 5, 2007.

Note 11. Approved by the Ministry of Economic Affairs Letter No. Economic-Central-09632050500 issued on May 3, 2007.

Note 12. Approved by the Ministry of Economic Affairs Letter No. Economic Letter-Commerce-09601221330 issued on September 7, 2007.

Note 13. Approved by the Ministry of Economic Affairs Letter No. Economic Letter-Commerce-09601282450 issued on November 16, 2007.

Note 14. Approved by the Ministry of Economic Affairs Letter No. Economic Letter-Commerce-09701004610 issued on January 10, 2008.

Note 15. Approved by the Ministry of Economic Affairs Letter No. Economic Letter-Commerce-09701130370 issued on June 4, 2008.

Note 16. Approved by the Ministry of Economic Affairs Letter No. Economic Letter-Commerce-09701156790 issued on July 8, 2008.

Note 17. Approved by the Ministry of Economic Affairs Letter No. Economic Letter-Commerce-09701229600 issued on September 8, 2008.

Note 18. Approved by the Ministry of Economic Affairs Letter No. Economic Letter-Commerce-09801016120 issued on January 23, 2009.

- Note 19. Approved by the Ministry of Economic Affairs Letter No. Economic Letter-Commerce-09801106410 issued on May 27, 2009.
- Note 20. Approved by the Ministry of Economic Affairs Letter No. Economic Letter-Commerce-09801197960 issued on August 28, 2009.
- Note 21. Approved by the Ministry of Economic Affairs Letter No. Economic Letter-Commerce-09801274890 issued on November 27, 2009.
- Note 22. Approved by the Ministry of Economic Affairs Letter No. Economic Letter-Commerce-09901063790 issued on April 1, 2010.
- Note 23. Approved by the Ministry of Economic Affairs Letter No. Economic Letter-Commerce-09901111100 issued on May 31, 2010.
- Note 24. Approved by the Ministry of Economic Affairs Letter No. Economic Letter-Commerce-09901201580 issued on September 6, 2010.
- Note 25. Approved by the Ministry of Economic Affairs Letter No. Economic Letter-Commerce-09901273770 issued on December 13, 2010.
- Note 26. Approved by the Ministry of Economic Affairs Letter No. Economic Letter-Commerce-10001155000 issued on July 21, 2011.
- Note 27. Approved by the Ministry of Economic Affairs Letter No. Economic Letter-Commerce-10001214440 issued on September 15, 2011.
- Note 28. Approved by the Ministry of Economic Affairs Letter No. Economic Letter-Commerce-10001281590 issued on December 16, 2011.
- Note 29. Approved by the Ministry of Economic Affairs Letter No. Economic Letter-Commerce-10201261980 issued on December 25, 2013.
- Note 30. Approved by the Ministry of Economic Affairs Letter No. Economic Letter-Commerce-10301037510 issued on March 5, 2014.
- Note 31. Approved by the Ministry of Economic Affairs Letter No. Economic Letter-Commerce-10301098880 issued on June 4, 2014.
- Note 32. Approved by the Ministry of Economic Affairs Letter No. Economic Letter-Commerce-10301180600 issued on August 29, 2014.
- Note 33. Approved by the Ministry of Economic Affairs Letter No. Economic Letter-Commerce-10301245970 issued on November 26, 2014.
- Note 34. Approved by the Ministry of Economic Affairs Letter No. Economic Letter-Commerce-10401046520 issued on April 7, 2015.
- Note 35. Approved by the Ministry of Economic Affairs Letter No. Economic Letter-Commerce-10401161940 issued on August 13, 2015.
- Note 36. Approved by the Ministry of Economic Affairs Letter No. Economic Letter-Commerce-10901147120 issued on August 25, 2020.
- Note 37. Approved by the Ministry of Economic Affairs Letter No. Economic Letter-Commerce-11001226400 issued on December 7, 2021.

Unit: shares; April 23, 2022

Type of Stock				
	Outstanding Shares	Unissued Shares	Total	Remark
Registered Ordinary Shares	74,687,642	45,312,358	120,000,000	Listed OTC stock

Note 1. The Company's shares are listed on TWSE, of which 10,581 thousand private shares are restricted from being traded on TWSE.

Note 2. Information relating to the shelf registration system: Not applicable.

### (II) Shareholder Composition

					Unit: shares; %	April 23, 2022
Composition of Shareholders Quantity	Government Apparatus	Financial Institution	Other Juridical person	Individual	Foreign Institution and Foreigner	Total
Number of persons	0	1	96	4,179	10	4,286
Number of shares	0	253,700	5,904,829	56,602,108	11,927,005	74,687,642
Shareholding ratio	0	0.34%	7.90%	75.79%	15.97%	100%

Note: The most recent book closure date: April 23, 2022.

### (III) Distribution of Shareholding

### 1. Shareholding Distribution of Ordinary Shares

	Par value: NT\$10 per share; Ap			
Holding share classification	No. of Shareholders	Number of shares	Number of shares ratio	
1-999	2,016	277,600	0.37%	
1,000-5,000	1,472	3,032,298	4.06%	
5,001-10,000	279	2,156,105	2.89%	
10,001-15,000	118	1,471,440	1.97%	
15,001-20,000	70	1,250,303	1.67%	
20,001-30,000	74	1,861,571	2.49%	
30,001-40,000	51	1,828,132	2.45%	
40,001-50,000	42	1,925,682	2.58%	
50,001-100,000	63	4,447,001	5.95%	
100,001-200,000	42	6,229,056	8.34%	
200,001-400,000	24	6,599,650	8.84%	
400,001-600,000	21	10,244,614	13.72%	
600,001-800,000	1	686,000	0.92%	
800,001-1,000,000	2	1,846,366	2.47%	
>1,000,001	11	30,831,824	41.28%	
Total	4,286	74,687,642	100.00%	

67

- 2. Shareholding Distribution of Preferred Shares: The Company did not issue preferred shares.
- (IV) List of Major Shareholders: Name, Number of Shares Held, and Shareholding Ratio of Shareholders with a Stake of 5 Percent or Greater, or Shareholders Who Rank in the Top 10 in Shareholding Percentage

	U	nit: shares; April 23, 2022
Shares Name of major shareholder	Number of shares	Shareholding ratio
Kingston Technology Corporation	5,231,190	7.00%
KIOXIA Corporation	5,065,847	6.78%
TA YU CHEN	3,407,450	4.56%
CHIH LIANG TSAO	3,274,374	4.38%
YU LIEN CHIANG	2,754,621	3.68%
Jeffrey Lin	2,549,277	3.41%
UMC capital	2,400,000	3.21%
Powertech Technology Inc.	2,053,285	2.74%
Fortemedia, Inc.	1,600,000	2.14%
JUNG CHIN CHANG	1,437,817	1.92%

				Unit: NT\$ tho	usand; thousand share
Item		Fiscal Year	2020	2021	Current Fiscal Year up to April 30
Market	Highest		51.5	53	30.6
Price Per	Lowest		8.7	26.75	17.65
Share	Average		21.48	37.77	43.45
Net Worth	Before Dist	ribution	5.75	8.71	(Note 2)
per Share	After Distri	bution (Note)	5.75	8.71	(Note 2)
г ·	Weighted Average Number of Shares (thousand shares)		64,688	65,729	(Note 2)
Earnings per Share	Earnings	Before Adjustment	(1.21)	0.02	(Note 2)
per snure	per Share	After Adjustment	(1.21)	Not yet distributed	(Note 2)
	Cash		0	0	(Note 2)
Dividends	Stock	Dividends from Retained Earnings	0	0	(Note 2)
Per Share	Dividends	Dividends from Capital Reserve	0	0	(Note 2)
	Accumulate Dividends	ed Undistributed	0	0	(Note 2)
Return on	Price/Earni	ngs Ratio	N/A	N/A	N/A
Investment	Price/Divid	end Ratio	N/A	N/A	N/A
Analysis	Cash Divid	end Yield	N/A	N/A	N/A

(V) Market Price, Net Worth, Earnings, Dividends per Share, and Related Information for the Past 2 Fiscal Years

Note 1. Retroactive adjustment of capital stock after earnings distribution

Note 2. No data available as the current year has not yet ended.

- (VI) Dividend Policy and Its Implementation
  - 1. Dividend policy adopted in the Company's Articles of Incorporation

If there is any earnings in the Company's annual final account, the Company shall first pay taxes and make up for losses of previous years, and then set aside 10% of the remaining earnings as the statutory surplus reserve, and make provision or reversal for the special surplus reserve according to the regulations of the competent authority. If there is still remaining earnings, not more than 2% of the remaining earnings shall be set aside as remuneration to directors and supervisors and not less than 10% as employee bonus. Qualification requirements of employees entitled to receive bonus include the employees of parents or subsidiaries of the Company meeting the conditions set by the Board of Directors. The Board of Directors shall draw up the earnings distribution plan, submit it to the shareholders' meeting for resolution and distribute accordingly.

The dividend distribution of the Company is based on the current year's earnings and the Company's future capital budget plan and other factors. Dividends and bonuses may be paid in the form of cash or stock, of which the cash dividend shall not be less than 10%. The aforesaid payment method and ratio may be adjusted by resolution of the shareholders' meeting base on actual needs.

2. Distribution of dividends proposed in the shareholders' meeting:

The Company's 2021 Earnings Distribution Plan has been adopted by resolution of the Board of Directors on March 3, 2022. As the net profit after tax for 2021 was NT\$1,158,163 and the accumulated loss was NT\$273,066,139, the Company intends to make up the loss by capital reserve of NT\$176,995,357. The shareholders' meeting proposed no dividend distribution in the current year (2022).

(VII) Effect on Business Performance and Earnings per Share of Distribution of Stock Dividends Proposed or Adopted at the Most Recent Shareholders' Meeting

The Company proposed in the Shareholders' Meeting in 2022 that no stock dividends would be distributed to shareholders and employees. Therefor, there is no effect on the Company's business performance and earnings per share of any stock dividend distribution proposed or adopted at the most recent shareholders' meeting.

- (VIII) Remuneration of Employees and Directors
  - 1. The percentages or ranges with respect to the remuneration of the employee and Directors, as set forth in the Company's Articles of Incorporation:
    - (1) The remuneration for employees shall not be less than 10%.
    - (2) If the Company has accumulated losses from previous year and gained profit in current year, prior to the appropriation of remuneration for employees and directors, a certain amount shall be reserved for loss recovery in advance, and not less than 10% of the remaining earnings shall be appropriated for employees and not more than 2% for directors. Qualification requirements of employees entitled to receive stock or cash

set out in the preceding paragraph include the employees of parents of the Company meeting certain specific requirements. The remuneration to independent directors of the Company shall be paid in the form of monthly fixed remuneration, and the distribution as provided in the first paragraph is not applicable.

- 2. The basis for estimating the amount of employee and director remunerations, for calculating the number of shares to be distributed as employee remuneration, and the accounting treatment of the discrepancy, if any, between the actual distributed amount and the estimated figure, for the current period: Not applicable.
- 3. Distribution of remuneration approved by the Board of Directors: The Company does not intend to distribute any dividend in 2022.
- 4. The actual distribution of employee, director, and supervisor compensation for the previous fiscal year (with an indication of the number of shares, monetary amount, and stock price, of the shares distributed), and, if there is any discrepancy between the actual distribution and the recognized employee, director, or supervisor compensation, additionally the discrepancy, cause, and how it is treated:

The employee bonus and director remuneration to be distributed as resolved by the shareholders' meeting in previous year (2021) of the Company were the same as the original one that proposed for distribution adopted by the Board of Directors and there is no deviation.

- (IX) Share Repurchases: None.
- II. Issuance of Corporate Bonds: None.
- III. Issuance of Preferred Shares: None.
- IV. Issuance of Global Depository Receipts: None.
- V. Employee Share Subscription Warrants: None.
- VI. New Restricted Employee Shares: None.
- VII. Issuance of New Shares in Connection with Mergers or Acquisitions or with Acquisitions of Shares of Other Companies: None.
- VIII. Capital Utilization Plan and Its Implementation:

The Company issued new shares for capital increase in cash as approved by the Financial Supervisory Commission Order No. Financial-Supervisory-Securities-Corporate-1100358456 issued on October 13, 2021, raising a total capital of NT\$272,000 thousand, which has been fully received on November 22, 2021. The fund utilization situation and evaluation of the Company's financing plan are as follows:

#### I. Description of Plans:

Unit: NT\$ thousand

	Target Total Funds		Schedule of the Use of Funds		
Planning Item	Target Completion Date	Required	2021	20	022
	Completion Date	Required	Q4	Q1	Q2
Repay bank loan	2021 Q4	107,000	107,000	-	-
Enrich working capital	2022 Q2	165,000	76,000	65,000	24,000
Tot	tal	272,000	183,000	65,000	24,000

#### II. Implementation Status:

1. Repay bank loan:

After receipt of the funds in full, the Company had contributed all the funds of NT\$107,000 thousand in repaying bank loans by the end of the fourth quarter of 2021. As a result, the actual execution progress of the funds reached 100%.

The Company used the funds raised under this plan to repay bank loans. According to the loan interest rate of each bank, the interest expense has been saved by NT\$148 thousand in 2021, which is higher than the interest expense of NT\$127 thousand originally expected. The repayment of the bank loan have achieved certain benefits, and there is no material deviation.

2. Enrich working capital:

The actual expenditure of the Company as of the end of the fourth quarter of 2021 was NT\$76,000 thousand, which was the same as the originally estimated expenditure.

In addition, the achievement rate in the current quarter was 46.06%, which was the same as the cumulative estimated progress of the item in current quarter, and the progress did not fall behind schedule.

The Company used the funds raised under this plan to enrich its working capital. Based on the Company's average borrowing rate of 1.62% in the first half of 2021, the interest expense has been saved by NT\$222 thousand in 2021, which saved substantial interest expenditure, reduced financial burden, and increased the flexibility of financial scheduling. The enrichment of working capital have achieved certain benefits, and there is no material deviation.

## Chapter 5. Operational Highlights

- I. Business Activities
  - (I) Scope of Business
    - 1. Major Contents of Business

The Company is mainly engaged in the design, testing, production and marketing of NAND Flash controller ICs and MEMS (micro-electromechanical) microphones.

#### 2. Proportion of business

Unit: NT\$ thousand  $20\overline{21}$ Fiscal Year Type of Product Revenue Proportion (%) Amount Controller IC 308,320 44.53 340,226 49.14 Audio IC and others Revenue from design 43,806 6.33 services Total Net Operating 692,352 100.00 Revenue

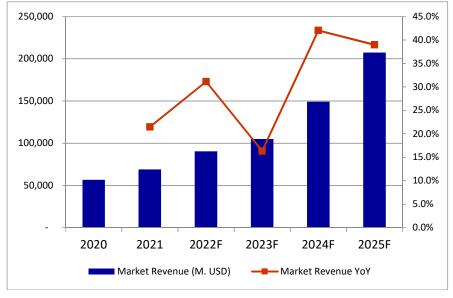
- 3. Current Products (Services)
  - (1) NAND Flash controller IC
  - (2) MEMS microphone IC
  - (3) Audio IC
  - (4) Intellectual Property and Design Services
- 4. New Products (Services) Planned for Development
  - (1) USB 3.2 Gen 1 NAND Controller IC
  - (2) SATA/ PCIe SSD (Solid State Disk/Drive) NAND Controller Solution
  - (3) Digital High SNR MEMS Microphone IC
  - (4) Analog Differential Interface MEMS Microphone IC
  - (5) Noise-cancelling headset solution
  - (6) USB with high sound quality, 24 Bits/96K sample rate Audio Controller and Type C Hi-RES Audio Controller and Audio Controller with external 3D sourrand sound effect and ENC function
- (II) Overview of the Industry
  - 1. Status and Development of the Industry
    - (1) NAND Flash

In order to keep reducing cost, NAND Flash Makers have shrunk the process from 90nm till to 1x nm. Since it is hard to overcome the yield and reliability problem, they turned to 3D NAND Flash TLC and QLC chip

3D structure which increases the memory storage capacity per unit, and enables the whole industry to expand continuously.

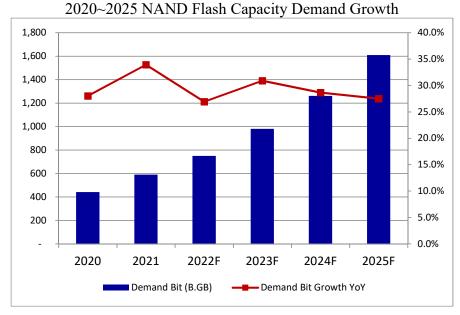
NAND Flash is the major storage memory for SD Card, USB Flash Drive, eMMC/UFS and SSD. A large number of eMMC is applied on Tablet PC and SMART Phone, and a large number of UFS is applied on SMART Phone, while a significant number of SSD is applied on Notebook, Desktop PC, and Server.

According to the survey by IL CONSULTANT, NAND Flash capacity demand will continue growing in the next few years. So does the total sales amount.



2020~2025 WW NAND Flash Market Sales Scale and Growth Rate

Source: IL CONSULTANT



Source: IL CONSULTANT

According to the survey for NAND Flash application the demand of USB flash drive is stable, and the demand of SSD keeps growing.

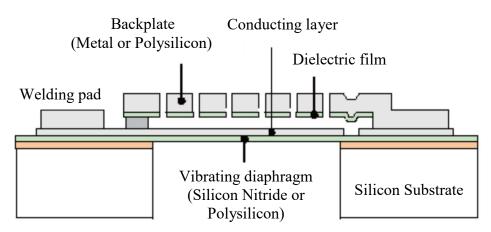


2020~2025 NAND Flash Demand by Applications

#### (2) MEMS microphones

A microphone is a transducer that converts sound into an electrical signal for transmission and processing. Microphones are used in many applications as long as it is required voice pick up, such as smart phones, hearing aids, notebooks, tablet, television, surveillance, intercom, smart applications, voice control, vehicle and other applications.

MEMS Microphone sensing chip structure diagram



Source: National Nano Device Laboratories

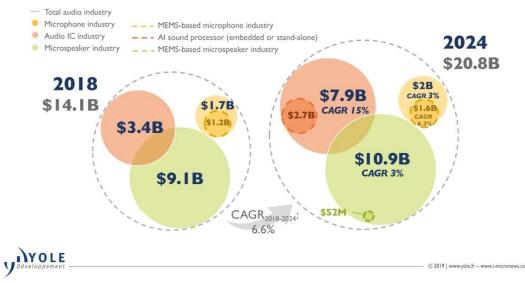
At present, the main types of microphones for sale are ECM electret condenser microphone and MEMS microphone. MEMS means using semiconductor manufacturing processes or other micro-precision technologies to integrate various functions like electronics, motors or

Source: IL CONSULTANT

mechanics into a miniaturized component or device. MEMS microphones are designed to be small in size, low in power consumption, and have the following advantages: better suppression of surrounding environmental interference (temperature changes, electromagnetic interference, power fluctuations, etc.), and monomers are consistent highly in performance indicators, and can be mounted automatically. Furthermore, the MEMS components are formed by silicon wafers and mature semiconductor manufacturing processes, so that they can withstand high temperature up to 260°C by surface mounted SMT without impacting performance.

According to the survey by Yole Development in 2019, the MEMS microphone world market will grow from \$1.2 billion in 2018 to \$1.6 billion in 2024, with a steady growth rate of 6.3% annually.

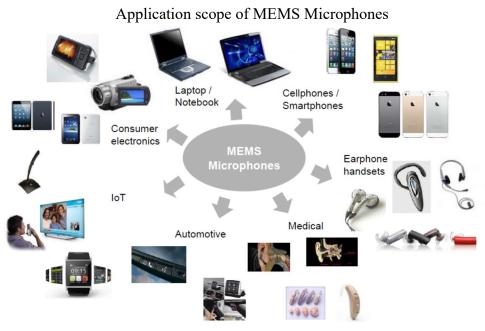
# The audio MEMS industry ecosystem 2018-2024 forecast



(Source: Microphones, Microspeakers and Audio Solutions Market and Technology Trends 2019 report, Yole Développement, 2019)

Source: Yole Development, 2019

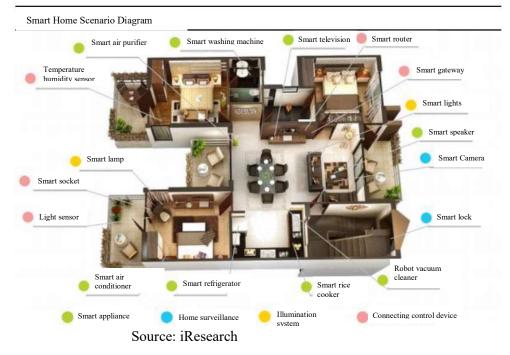
In terms of smartphone applications, according to IDC's Worldwide Quarterly Mobile Phone Tracker, smartphone will reach 1.38 billion units shipped in 2021, and the trend is forecast to continue through 2022. At present, countries have already started to deploy 5G networks, and are continually purchasing 5G equipments, while emerging markets have shown strong demand for mid - to- low-end 4G phones after the impact of COVID-19 has slowed down. IDC expects that single-digit low growth will continue through 2025. At present, the main stream new Mobil Phone models all keep using 2~4 MEMS Microphones, even if the market does not grow significantly, Mobile Phone remains the largest yet most stable application for MEMS Microphones.



Source: Yole Development

True wireless stereo earphones(TWS, Ture Wireless Stereo) is another fast-growing MEMS microphone application in recent years. The market estimates that the shipment of TWS Bluetooth Earphones will reach 1 billion pairs in the next five years. Generally, each pair of TWS uses 2 MEMS Microphones for the basic function, and the use of MEMS Microphone for each pair of the high-end earphones with add-on ANC function will be increased to use  $4 \sim 6$  MEMS Microphones, the demand for MEMS microphones by TWS Bluetooth earphones will reach 2.6 billion.

Notebooks and Chromebooks broke the long term YOY trough to peak cycle of +-3% change in shipments in 2020 with the demand for telecommuting and online teaching driven by the COVID-19. Shipments were expected to exceed 236 million units in 2021, according to TrendForce. While demand for regular notebooks and low-end Chromebooks is expected to decline now, demand for commercial notebooks and high-end Chromebooks is still expected in 2022. On notebooks and Chromebooks, 2 MEMS microphones per unit is the mainstream.



Internet of Things (IoT) devices and wearable devices are applications with great growth in the future. Since many Internet of Things (IoT) devices and wearable devices do not have complete input devices and interfaces, it is the best choice to use voice input through power-saving, small and efficient MEMS Microphone. Since Amazon launched Echo(Alexa) in 2014, the application of cloud voice recognition combined with artificial intelligence personal assistant has brought human imagination of communicating with machines with the most natural voice. Similar products like Google Home (Ok Google), Apple AirPod (Siri), SAMSUNG Bixby), Xiaomi AI speaker (XiaoAI)... will quickly enter human daily life in different forms, such as smart TV, smart speaker, smart headphone, smart watch, smart glasses, VR (Virtual Reality), AR (Augmented Reality), MR (Mixed Reality) and other applications.

Unit: Million units	2020 Shipments	2020 Product Ratio	2024 Shipments	2024 Product Ratio
耳机	234. 3	59.2%	396. 6	62.8%
手表	91.4	23. 1%	156. 0	24. 7%
腕带	67.7	17.1%	74. 4	11.8%
其他	2.6	<mark>0. 6</mark> %	4.8	0.8%
合计	396	100.0%	631. 7	100. 0%

IDC: Global smart wearable devices shipments and forecasts

#### Source: IDC

Driven by artificial intelligence AI and 5G, voice-controlled devices can be used to trigger/execute commands anywhere from wearable devices to smart homes. The voice input function is also caught up with the trend of electric vehicles, according to Voicebot.ai report on the on-board voice assistant in 2019, up to 57.6% of people believe that the proportion of onboard voice assistant will be higher and higher, voice control and active noise cancelling in the car will be the basic function in the future.

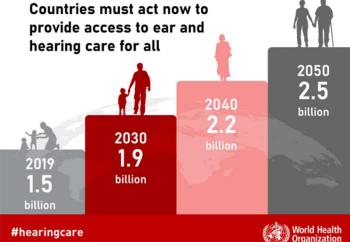
(3) Market of ANC headphones solution

After the popularity of mobile phones and smart phones, apart from making calls and listening to music, there are more users watching videos, which greatly increases the service time of headphones and promotes a new growth in the headphone market. After Apple launched airpods pro noise-cancelling headphones in October 2019, other major brand manufacturers such as SONY, Sennheiser, Audio-Technica, Philips, Xiaomi, Huawei, OPPO... successively followed up, establishing ANC headphones as one of the mainstream products in the market.

The WHO Global Hearing Report in March 2021 pointed out that 1.5 billion people in the world currently have hearing loss problems. Without any actions, it is estimated that the number of people with hearing loss will reach 2.5 billion in 2050, which is equivalent to 1 in 4 people will suffer from hearing loss, and one in three of these people will require hearing rehabilitation assistance. Excessive exposure to loud noise is one of the main reasons.

Appropriate early prevention can reduce the number of people with hearing loss in the future. WHO emphasizes that half of the hearing loss population can be avoided. It is estimated that there are 1.1 billion young people aged between 12 and 35 worldwide who are at high risk of hearing loss in the future because of improper use of headphones. Remind them to control the volume of headphones is a good way to effectively reduce the number of hearing loss. The WHO's official website mentions that using noise-canceling headphones can effectively reduce the possibility of hearing loss in the future.

# Hearing loss is on the rise





sing noise-cancelling headphones allows people to enjoy listening to music without increasing the volume too much, especially in noisy environments, such as in flight, subways, coffee houses, etc. Users do not need to turn up the volume of headphones to suppress external noise, the sound played by the headphone can be clearly heard at a lower volume, without exerting too much sound pressure on the ear to damage their hearing. In addition, even without listening to music, wearing ANC headphones can still reduce the volume of external noise, reduce the pressure on the ears and relieve one's mood. This is why WHO proposes that the use of ANC headphones can reduce the number of people with hearing loss.

(4) USB Audio IC

It is estimated that the global headphone market is expected to grow to US\$77.76 billion between 2021 and 2025, with a compound annual growth rate of 8% during the period. The main factors for market growth are the popularity of smart devices and the increased use of headphones in games and AR-VR applications.



2017-2023年全球耳机市场规模走势图(单位:亿美元)

数据来源:公开资料整理

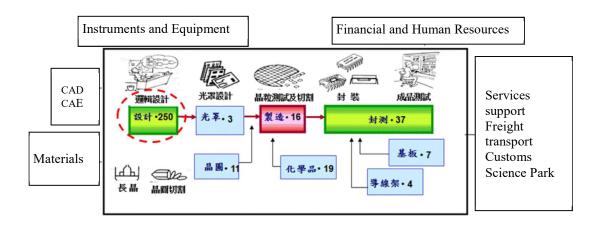
In 2021, the USB audio headphone market is still a dynamic industry with significant business development opportunities, and the current COVID-19 will continue to drive up the demand of telecommuting, online teaching and net meeting etc., also the game market still maintains good growth due to changes in related lifestyles.

2. The Links between the Upstream, Midstream, and Downstream Segments of the Industry Supply Chain

The IC design industry was originally at the forefront of the semiconductor industry system, no upstream. Its midstream and downstream industries were wafer foundry, wafer manufacturing, assembly and testing. Taiwan's IC industry is different from foreign manufacturers in vertical integration of design, manufacturing, assembly and testing. In each production link individual manufacturers join in and have their own specialties, forming a horizontal division of labor system. Taiwan's IC industry ranks first in the world in both wafer foundry and packaging testing, second only to the United States in THE IC design industry, and has become the most important supply chain for the global IC industry.

IC design companies, whose main business is to sell self-designed products or accept designs commissioned by customers, are brain-intensive industries, which require far less capital than wafer manufacturers. IC design industry is an upstream industry in the industrial value chain. Before completing the final product, firstly it must be manufactured into semi-finished wafer products by professional wafer foundry or IDM factory (integrated device manufacturer who is engaged in design, manufacturing, packaging, testing and sales), are then performed a front-end test. Then, it will be transferred to a professional packaging factory for dice cutting and packaging. Finally, the professional testing factory does the post-testing, and after the test, the finished product is sold to the system manufacturers through the sales channel to be a system product.

The correlation diagram of the IC design industry between upstream, midstream and downstream is as follows:



Source: Industrial Technology Research Institute IEK(2013/07)

- 3. Trends of Products
  - (1) Flash Data Storage Industry

Flash Controller is the most important SOC key component in the Flash Data Storage industry besides NAND Flash, and the development direction of the whole industry will also lead the development of Flash Controller.

A. Application of portable digital consumer electronics products

Driven by Apple and Intel's new chip sets, USB 3.x has become the built-in standard interface for personal computers. The supply ratio of USB 3.x flash drives in the market has also gradually increased. Type C interface is also widely used in mobile phones, tablets and note books, and the demand for flash drives with Type C interface is also gradually increasing.

B. The storage device replacement effect in notebook and desktop computers

SSD uses a random access mechanism. It surpasses the semi-sequential and semi-random access modes of hard disk drives, and can speed up program execution and data reading and writing, which is a great advantage for the operating system. SSD becomes a standard storage for notebooks. SSD has the characteristics of low power consumption, fast startup, good reliability, good efficiency, low noise, thin and short, and is the best weapon to improve the working efficiency of computers. Since 2016, the market for notebooks and desktop computers has significantly replaced hard disk drives with SSD. Because of the sufficient supply of NAND flash in 2018, NAND flash and SSD price went down accordingly which led to an increased quantity and expanded capacity for the SSD shipment. SSD has become the mainstream storage in the notebooks , and the interface has gradually migrated from SATA to PCIe. This market would keep growing in the following years.

C. Storage in network server

SSD doesn't have read-write arm, magnetic head and motor as the hard disk drive does. It owns advantages of low operating current, low power consumption, lower operatrional temperature, and fast access speed...,ext. SSD has become the best choice for the fastest cache storage in the new generation of giant data center (Data Center) network server data storage hierarchy.

D. Application in other industries

For special requirements (including automobile industry, tool machine industry) under harsh environment (Environment Tolerance), SSD will still be the potential storage candidate. Devices of Edge Computing IOT application also needs to store data locally which will be another potential market.

#### (2) MEMS Microphone Industry

Microphone is a basic sound input component, which is widely used everywhere in various products, such as smart phones, toys, mobile phones, headsets, computers, hearing aids, digital cameras, video cameras and stereos, etc. Compared with traditional ECM microphones, MEMS microphones have the advantages of thin and short, tolerable to high and low temperatures, high signal-to-noise ratio, high resistance to electromagnetic interference, excellent high-frequency response, and consistent quality. It has greatly replaced traditional ECM microphones in 3C products application, and the market growth trend is clear.

From the perspective of market application trend, voice input is current mainstream trend, and it is the most direct and convenient way for manmachine interface input. In recent years, voice recognition has made a great leap in cloud data and big data algorithms. In addition, MEMS microphone IC manufactured by semiconductor process can provide the characteristics of higher signal-to-noise ratio (SNR), more consistent Sensitivity and phase quality. Combined with advanced audio source separation, array pointing and other technologies, it can provide higher radio quality for back-end voice recognition and processing. It is remarkable and has become a new development direction of man-machine interface. Now it has been widely used in various applications like smart appliances, smart homes, security monitoring, vehicle and so on, and the market is growing rapidly.

The MEMS microphones will develop towards high performance and diversified applications in the future. Various applications have different requirements of specifications: high SNR, high AOP, frequency response, phase consistency, highly tolerable to special harsh environment and special sensitivity.

(3) Active Noise-Canceling (ANC) Industry

Smart phones are a big driving force for the rapid growth of the headset market. Headsets provide passive noise reduction, so that consumers can still enjoy a high-quality listening environment in a noisy environment. While ANC active noise-cancelling headsets can provide consumers with a clearer listening environment in the case of high volume damage to hearing, which is the main reason why active noise-cancelling headsets are popular among consumers. With the use environment of smart phones, it is light and easy to wear, high battery life, to improve the convenience of operation and function connection between headsets and mobile phones, high cost performance etc. ANC headsets will be the development trend in the future.

(4) USB Audio IC Industry

From audio playback equipments to smart platforms, and from mobile phone accessories to independent terminals, audio terminals represented by speakers and headsets are going through three transformations:

- a. Wireless connection: the first step towards an independent terminal. On the one hand, with the development of Bluetooth technology, with the improvement of transmission rate and bandwidth, it has evolved from wired to wireless headsets/speakers, realizing the wireless connection of audio terminals and audio sources; On the other hand, due to the great stability and practicability of wired audio equipment, it is still widely used in most application scenarios, so it is hard to replace in the short term.
- b. Intelligent interface: The computing power of the audio main chip is improved to the platform level, the voice wake-up + active noisecancelling is fitted as a standard. With the computing power and functional integration requirements of the audio (headset/speaker) main chips greatly increased, the audio chips had evolved gradually from simply completing the data transmission (Connectivity) of Bluetooth/WiFi to an developing independent intelligent computing platform. In addition, the headset terminal integrates voice wake-up to further free users' hands and realize a more natural man-machine interface.
- c. Terminal diversification: smart audio Terminals are not only headsets and speakers, but also endless possibilities of diversification in the future. In the short- to medium term, smart headsets will be an effective means for diversified competition by mobile phone manufacturers, and with the possibility to be a standard configuration in mid-to-high-end mobile phones. Smart speakers benefit from the continuous increase in the penetration rate of the home end, and will evolve to either poles of "heavyweight scene interaction center" or "featherweight voice entrance". In the medium and long term, on the one hand, the headset/speaker terminal will further evolve to multifunction, scene customization, and relatively stand-alone. On the other hand, with the penetration of intelligent scenarios, the audio entrance will also break through the form of headset/speaker and develop diversified appearences.

After 2020, 5G+AI technology upgrades will drive audio as an important entrance to the era of Internet of all things, which is an important indicator of future development. For the current main product USB Audio, under the interface of USB 1.1 / 2.0, it can provide users with multi-channel and 32/24 bit and 48/96/192/384/768KHz output or input, which is competitive compares to other wired interfaces. Because the digital interface has the inherent advantages of no distortion and easy anti-noise interference in transmission, the overall effect can be even better. Since USB Audio provides users with a solution that is more convenient, higherlevel and even the only sound upgrade means in some cases, it has created a new external sound effect market. At the same time, with the sharp rise of various hand-held devices in recent years, especially the rise of smart phones and tablets, it has also played a subtle ebb and flow effect on the PC and NB markets. Fortunately, although these new hand-held devices do not necessarily directly retain the USB slot interface, they all have the same function to continue to support USB audio, and can still easily use the sound effect of USB audio through various adapter ports. USB device is a good extensible device for all kinds of devices, and is also compatible with more advanced TYPEC interface. Furthermore, in 2.4/5.8GHz related wireless products, USB is often an important bridge between TX end and device, which can expand USB audio related market.

4. Product Competition

At present, NAND flash memory major makers are Samsung, KIOXIA (Toshiba)/ Western Digital(Sandisk), Intel, Micron, and Hynix. Now all of them have introduced 3D structure, which has become the key point for growth and competition. YMTC (mainland China) with strong capital background, has begun to aggressively build R&D and manufacturing, and penetrate into this market gradually. Flash memory controller vendors are also facing fierce competition. Due to the general direction of localization of Controller IC usage in mainland China, several domestic USB Controller IC design companies of mainland China have founded and fulfilled China's internal demand. In addition to SSD Controller IC design companies located in the United States and Taiwan, several SSD Controller IC design companies have been established in mainland China, and the competition becomes even fierce.

MEMS microphones are developed by using foundry offered typical MEMS process. 3S has successfully launched several Digital /analog MEMS microphones are suitable for different applications with different packaging forms. At present, there are many MEMS microphone suppliers in a fiercely competitive market, but there are few manufacturers that actually develop both MEMS sensor and pre-amp ASIC which is the only way to meet the diversified application needs and ensure the stability of product characteristics and supply. Some of MEMS microphone suppliers purchase MEMS sensors, or ASIC, or both, and only engage in packaging and sales. The company is the only MEMS microphone supplier in Taiwan capable of developing products with its own technology and patents on both MEMS Sensor and ASIC. In terms of global market competition, there are roughly five types of suppliers:

Classification	MEMS Senso	ASIC	Representative enterprises
Type 1	Self- developed	Self-developed	<ul> <li>Knowles (MEMS Sony, ASIC AMS)</li> <li>Infineon (MEMS Infineon, ASIC Infineon)</li> <li>Solid State System Co., Ltd. (3S) (MEMS UMC, ASIC X-fab+UMC)</li> <li>MEM Sensing (MEMS CRMICRO, ASIC SMIC)</li> <li>STMicron (MEMS Omron, ASIC STM)</li> </ul>
Type 2	MEMS sensors / ASICs used in high-end products are purchased from Infineon,		<ul> <li>Goertek</li> <li>AAC (buy out the production of Omron MEMS Microphone in SMIC)</li> </ul>

Classification	MEMS Sense	ASIC		Representative enterprises
	and self-devel	loped MEMS		
	sensors / ASICs are used for			
	low-end produ	ucts		
Type 3	Supply MEM	S Sensor		New Japan Radio
	separately or outsource ASIC			Fortemedia
	for sale after testing and			GMEMS
	sealing			
Type 4	Outsourcing	Self-developed		Zilltek
		and sells ASIC		Navosense
Type 5	Outsourcing	Outsourcing	A nu	mber of mainland-based
			manı	ufacturers

These five different types of suppliers all exist in the competitive global market. At present, Infineon is the top one in technology and has the bestselling in MEMS chips market, Knowles has the highest market share in MEMS Microphone, 3S market positioning is high SNR and stable quality, and 3S takes advantage of capabilities of self-developed MEMS Sensor and ASIC, can quickly adapt to new MEMS sensor or ASIC to meet application specifications required by customers, and gradually replaces the market of European and American brands.

For USB audio, there are some similar type of products in the market, however, they are in different market positioning. 3S's USB Audio market positioning is mainly high universality, good compatibility, high cost-performance ratio, with high stability based on a pure hardware architecture. 3S's postion is quite different from some similar products in the market which focus more on the developments of DSP and algorithm, 3S's USB Audio mainly focuses on entry-level, easy-to-use and effective product lines, reduces the manpower needs of engineering support and the burden of excessive resources required for customized firmware, and minimizes the dilemma of several IDM manufacturers developing the same type of products to reach brand customers. Most customers believe that our products are substantially different from other brands.

- (III) Overview of Technologies and R&D Work
  - 1. R&D expenditures during the most recent fiscal year or during the current fiscal year up to the date of publication of the annual report

		Unit: NT\$ thousand
Item/Fiscal Year	2021	2022 Q1
R&D Expenses	135,756	34,914
Net Operating Revenue	692,352	116,115
Percentage of R&D Expenses to Net Operating Revenue (%)	19.61	30.07

The Company's R&D expenses are mainly invested in analyzing future market development trends and application technologies for new product promotion, and assisting customers in solving production and design problems, so as to improve the ability of the overall solution. R&D expenses mainly include personnel salary expenses, project expenses and various depreciation and amortization.

2. Technologies or products successfully developed during the most recent fiscal year or during the current fiscal year up to the date of publication of the annual report

Fiscal Year	R&D results
2021	USB 3.2 Gen 1 NAND Flash Controller IC with Vccq 1.2V NAND Flash: Mass Production SATA 3.0 DRAM-less NAND Flash Controller IC Soluton with new NAND support: Mass Production. Launched a variety of analog dual-chip MEMS microphones Launched a variety of digital dual-chip MEMS microphones
2022 Q1	Launched TWS noise-canceling headset solution Launched USB Cap-less Headphone Drive 24bit/96K Hi-Res Audio IC Launched USB2.0 entry-level NAND Flash Controller with 1.2V NAND Flash interface

(IV) Long-term and Short-term Business Development Plans

1. Short-term Business Development Plans

Since the most advanced process of NAND Flash has migrated as the structure of 3D TLC/QLC. We should consider the characteristics of 3D NAND Flash into the design of our Flash controller ICs and solutions. Our company keeps developing NAND Flash controller ICs and solutions to support the latest generation of 3D TLC/QLC. We continuously strengthen product competitiveness, reduce product costs, improve customer service quality, stabilize existing customers, and prudently develop new customers in existing markets and mainland China to enhance the revenue.

In terms of MEMS microphone IC products, the Company will independently develop MEMS Sensor and ASIC chips, design microphone packaging structure, and develop mass production testing equipment to ensure product quality consistency and stable supply, with an emphasis on the considering different application requirements from the chip development stage, to develop the products closest to market demand. At the same time, based on long-term close cooperation with wafer foundries, the Company can maintain stable supply during the period of tight production capacity, and expand market share.

In terms of USB Audio, in the short term, we will continuously expand our customer base which has been stabilized in the past two years due to the shortage of consumer IC market with new products. We will continue to improve product functions and cost-effectiveness, maintain a consistent reputation of high quality customer service as well as stable market supply. In

addition, we will actively develop new product R&D plan, hoping to make a product improvement and upgrade plan in 2022.

2. Long-term Business Development Plans

3D NAND Flash has become the mainstream usage, and the application markets are expansible in the long term. We aim to stabilize the overall gross margin in USB NAND Flash controller in the consumer market. In information products, we will continue the development of high-speed SSD controller ICs, and continuously and prudently review and distribute existing markets and other rapidly emerging regional markets.

In terms of MEMS microphone IC products, we will target products applicable for seven application areas, including ANC active noise-canceling headsets, AI intelligent applications, security monitoring, automotive, notebook computers, TWS Bluetooth headsets and mobile phones. We have long been operating with brand customers in these seven application fields, and assisting agents to develop various types of customers on the client side. On the other hand, we have conducted in-depth cooperation with the back-end main chip manufacturers to jointly develop the market.

In terms of USB Audio, our long-term goal will be the focus on the development of wireless Audio products, optimize and improve existing products in the market to create differentiated new products and improve the experience for manufacturers and consumers, and gradually establish a plan to take USB Audio products as the products of AI generation for import and export in the future.

- II. Overview of Market, Production and Sale
  - (I) Market Analysis
    - 1. Geographic Areas where the main Products and Services are Provided and Supplied

			Unit: N15 thousand
Fisca	l Year	202	1
Sales Region	Γ	Amount	%
Domestic Sales		152,525	22.03
Foreign Sales		539,827	77.97
Total		692,352	100.00

IL. A. NITO the sugar of

2. Market Share

The Company is a professional IC design manufacturer. Its main products include NAND Flash control ICs, MEMS microphones and audio application ICs, as well as related integrated circuit design and technical services. According to the latest report by the market research agency IC Insights, the output value of global overall IC design industry in 2021 has reached US\$177,718 million, or approximately NT\$4,915.7 billion. While the net consolidated operating income of the Company was NT\$692 million in 2021, accounting for about 0.014% of the total output value. Although the overall IC design market share is currently small, the Company will continue to further develop the NAND Flash control IC product line and customer base in the

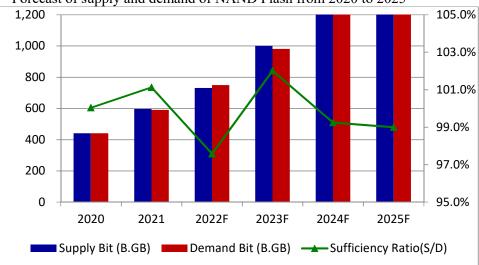
future, and expand the MEMS microphone IC product line. Therefore, there will be considerable room for growth in the future.

	Unit: NT\$ million; %
Item	2021
The Company's operating revenue (A)	692
Output value of global IC design industry (B)	NT\$4,915.7billion
Market share of IC design industry $(A)/(B)$	0.014%

Source: Department of Statistics

- 3. Supply and Demand in the Market and Possible Future Growth
  - (1) NAND Flash

According to IL CONSULTANT, NAND Flash has become the main storage for all kinds of electronic products. After 2020, the sufficiency ratio maintained at a level of 2-3% difference between supply and demand except the contamination issue of KIOXIA and WD production lines in February, 2022. Although the NAND Flash industry has some oversupply or shortages at certain time points, the overall supply and demand is still in a healthy balance and is still growing steadily. Since 2020, many people work from home because of COVID-19 pandemic. This impacted the global economics with the difference ways. In the short team, the demands have changed dramatically and rapidly. In the long run-term, market research estimates that the overall NAND Flash Memory market will continue to grow from 2020 to 2025. From the application point of view, NAND Flash applications have spread rapidly. In addition to UFS or eMMC for smartphones and eMMC for tablets, the demand for solid-state drives (SSD) for notebooks and data centers is also increasing rapidly. According to market research reports, SSD consumed 50% of the global NAND in 2020/2021. In the long term, SSD is the primary application market for capacity growth, and our company also puts major engineering effort and support on SSD.



Forecast of supply and demand of NAND Flash from 2020 to 2025

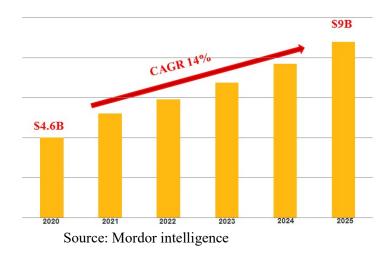
Source: IL CONSULTANT

(2) MEMS microphones

According to data released by the market research agency Yole Development in 2019, the global MEMS microphone market will grow from US\$1.2 billion in 2018 to US\$1.6 billion in 2024. On the supply side, the Sensor for MEMS microphones requires special semiconductor equipment and manufacturing processes, which would become the most important supply limitation. Generally, semiconductor foundries are unable to manufacture and mass produce unless they invest in special equipment and coinvest in process development with MEMS microphone manufacturers. Currently, there are limited semiconductor factories with mass production capacity, such as Sony, Omron, NJR in Japan, Infineon in Germany and Malaysia, SMIC and CSMC Microelectronics in Mainland China, and UMC in Taiwan and other 8 inch/6 inch semiconductor manufacturers. The current supply is still said to be sufficient. In the coming years, the demand for MEMS microphones will continue to grow strongly under the new application trend of Cloud Voice Recognition in combination with artificial intelligence functions, and Edge Voice Recognition with terminal artificial intelligence. Continued investment in new capacity for 8-inch semiconductors could be a bottleneck.

(3) Noise-canceling headsets

According to the 2020 report of Mordor Intelligence, the market size of noise-canceling headsets will grow from US\$ 4.6 billion in 2020 to US\$9 billion in 2025, with a compound annual growth rate of 14%. Mordor Intelligence, in its January 2021 update report, also forecasted a 14% compound annual growth rate from 2021 to 2026; While Technavio predicts that noise-canceling headsets will be a US\$10.2 billion market by 2026.



(4) USB Audio IC

USB Audio market has entered the Audio ecological stage following traditional Audio and digital Audio. In 2019, the size of the audio market reached NT\$8.772 billion, an increase of 56.5% compared with 2018. The growth was mainly due to factors such as mature users' audio usage habits, multi-point development of audio content products, and the promotion of

users' payment for audio live broadcasts. In the future, the incremental market space will be further opened with the gradual maturity of audio products and profit models, and the improved efficiency of audio ecology. Particularly after 2020, the upgrade of 5G+AI technology will promote audio as an important entrance in the era of the Internet of Everything, and the market boundary will be greatly expanded. The overall market size is expected to exceed NT\$34 billion by 2023.

In view of the current market environment, the overall industry chain should focus on the integration of wafer foundry capacity, packaging and testing. Given that the global wafer foundries are currently fully loaded in capacity, and the packaging and testing capacity is also insufficient. Although the supply of the product is slightly delayed due to the overall environmental impact, it can still meet the short-term market demand for supply and shipment as a whole. However, under the effect of the launch of new products, the growth of new development projects in 2021 will accelerate. In the future, the market share is still to be increased by release of production capacity of wafer foundries, packaging and testing manufacturers.

- 4. Competitive Niches
  - (1) Close cooperation with upstream and downstream industries

Our Company is major in chip design and solution development. In the NAND Flash controller IC, we get the latest technical information from upstream strategic partner(NAND maker) KIOXIA and market demand from downstream strategic partner(Module House) Kingston to develop the right flash controller IC. Our controller ICs could support the newest NAND generation, and USB/SSD finished goods could be mass production smoothly. In SSD product line, Our company also cooperates with the advanced hardware vendors, and we provide SSD Turnkey Solution with our firmware strength and the mass production experience of finished goods to serve our customers.

In terms of MEMS microphone IC products, the Company has long cooperated with semiconductor manufacturers to develop MEMS Sensor process, with packaging plants to develop packaging process, and with equipment plants to develop automatic testing equipment, mastering the process from semiconductor process, packaging process to automated testing equipment. Based on the market demand, we emphasize considering the application demand from the chip development stage, developing the products closest to the market demand, and providing customers with the most suitable products with close cooperation between the upstream and downstream of the entire industry to create a win-win situation.

The USB Audio product line has long been closely related to the upstream and downstream of the industry chain. In the future, the Company will deepen its relationship with the upstream and downstream of the industrial chain to maintain better product yield and cost advantages. (2) Master key core technologies

In addition to the key core technologies accumulated in NAND Flash control IC products, the Company is also actively developing new MEMS microphone IC products. From the early launch of the world's only singlechip CMOS MEMS microphone that entered mass production, to the separate design of ASIC and MEMS Sensor in response to mainstream market demand, the Company has launched dual-chip MEMS microphones, accumulated technologies and patents for process components, circuit design, acoustic mechanism and packaging and testing, and fully grasped the relevant key core technologies thereof.

(3) Complete layout of intellectual property rights and patents

Patent value is an important factor for international competitiveness and sustainable management capability, and it is of vital importance for IC design companies. Each product line of the Company is relatively early invested in R&D at home and abroad. Except for some outsourcing intellectual property (IP), they are all developed independently based on innovation. The Company has accumulated a considerable number of patents in the United States, Europe, mainland China, Japan and Taiwan and other regions, and has established a complete patent layout through strategic cooperation and cross-licensing, which can reassure sales customers from worry about being interfered by patent litigation, and significantly reduce royalty payment costs. The Company was awarded as one of the "Top 50 TWSE/TPEx Listed Companies in US Patent Value" by the Science & Technology Law Institute in 2013, and has established a clear patent award system and a complete training system to encourage employees to innovate, which shows that the Company attaches great importance to the intellectual property rights of enterprises. In addition to obtaining some basic invention patents for the calculation of Flash Controller ahead of the world, the Company has obtained key core patents including related component process, circuit design, acoustic mechanism, packaging and testing for most MEMS microphone related patents, as mentioned above. Some of these patents are among the world's leading applications and certifications.

- 5. Positive and Negative Factors for Future Development, and the Company's Response to Such Factors
  - (1) Positive Factors:
    - A. Flash Controller
      - a. NAND Flash supply and its application markets continue to growing strongly

In recent years, NAND Flash makers have turned to the development of 3D structure design and manufacturing technology NAND Flash technology migrated from TLC (3-bit-per-cell) to QLC (4-bit-per-cell) to improve the demand for capacity and keep expanding the overall industry in the following years. Except mobile and computing platforms, SSD which

replaces hard disk drive will also consume the huge flash capacity. SSD provides high-speed and low-power data access on high-end servers, or provides<del>ing</del> light, thin, small, power-saving and less noisy data access on notebook and desktop computers to replace hard disk drives. IOT rapid expansion accompanies the enhancement of embedded memory demand. the market is poised for growth. We can expect the huge growth of NAND Flash demand.

b. Long-term accumulated firmware and mass production experience on NAND Flash applications finished goods.

Our company works hard on NAND Flash application market many years. We support the latest NAND Flash technology from SLC(1-bit-per-cell) to MLC(2-bit-per-cell), then to TLC(3-bitper-cell) majorly used now, then to the newest QLC(4-bit-percell). Along with the more layers process of NAND Flash, we design Flash controller ICs to support them, and assist the mass production of NAND Flash storage finished goods. These years, NAND Flash progresses 3D structure. We continue releasing USB 2.0 and USB 3.x flash controller ICs to support them for USB Flash Disk at the module house. With our own firmware development and finished goods mass production experience, we co-operate with the international IC design company. We use their advanced SSD controller IC to provide our firmware and software solution to get into rapid growth SSD market. SSD's core technology is included of firmware ability and the mass production experience of NAND Flash finished goods except the advanced process node of SSD hardware. Since we have the ability and experience, we have the change to get into this rapid growth SSD market in the short term under the absence condition of SSD hardware.

c. Close cooperation with upstream and downstream industries

We deeply look into the change of the industry environment, and strengthen the cooperative relationship between upstream company KIOXIA (3S strategy partner) and downstream company Kingston (3S strategy partner). KIOXIA is the worldwide NAND Flash company from Japan. Kingston is the worldwide memory module company, and ships their own brand products globally. Its market share is No. 2 in the world, and it plays a important role in the memory module industry.

- B. MEMS microphones
  - a. The MEMS microphone market will continue to grow strongly

Voice recognition brings humans the most natural voice and the convenience of communicating with machines. Combined with increasingly sophisticated AI technologies, the market for MEMS microphones will continue to grow strongly. All kinds of Cloud Applications and terminal Applications Edge Applications have been launched continuously, liberating human hands and vision, improving human efficiency and enabling people to work on multiple matters at the same time. There will also be breakthroughs in human hearing applications. As a result, the development of voice-related applications would be full of imagination, and the market for MEMS microphones will continue to grow strongly with the popularity of voice applications.

b. Continue to introduce dual-chip digital/analog MEMS microphones for different applications

The Company initially adopted the standard CMOS process for the mass production of single-chip CMOS MEMS microphones. In response to the mainstream market trend, the Company switched to a special MEMS process for the development of dualchip MEMS microphones. It has successively launched a variety of digital/analog models suitable for different applications and in different packaging forms. By 2021, three Sensors with different structures and with different sizes of 1100um x 1100um, 850um x 850um, 700um x 700um, and multiple digital/analog ASICs with different demands have been launched, together with a portfolio of digital/analog MEMS microphones for a wide variety of applications. In the near future, the Company will introduce a sensor with a smaller area to meet the demand for low-cost TWS headset calls, and a sensor with a larger area and an improved structure to meet the market demand for higher SNR. The future development trend of MEMS microphones will be towards high performance and diversified applications. Various applications require different specifications, some of which are met by ASIC circuit design, some are solved by MEMS Sensor structure design or different processes, different materials, and some are related to packaging structure design. Therefore, suppliers who do not carry out self-development and do not have enough technology accumulation will face great pressure in response to the requirements of different applications of customers.

c. Manufacturers planning for new investment are challenged by the MEMS microphone market

Different from general semiconductor process, MEMS processes require special equipment investments such as Double Side alignment, Deep RIE... and other special process equipment. General semiconductor foundries will first evaluate the investment risk and then the feasibility of the process technology, and then invest the process development personnel to cooperate with MEMS Microphone design, and continue to invest manpower and time to improve the yield. The reliability issue can only be verified successively after the product is put on the market. It can be a huge challenge for manufacturers planning for new investment in terms of determination and technology.

In addition to the R&D of MEMS microphone components, the Company has also long been developing MEMS microphonerelated applications, and has established and accumulated system application technologies as its foundation such as ANC (Active Noise Cancellation, DOA (Direction of Arrival), Beamformer (directional microphone), etc. By investing in the application market, we can peep and grasp the demands and trends of future product development.

C. Noise-canceling headsets:

Noise reduction has become a necessary feature of headsets and there is a huge demand for them. In terms of the supply of noise-canceling headsets, most headset manufacturers still rely on solution providers to provide solutions for noise-canceling headsets, while most solution providers lack good noise-canceling system design capabilities, and have no experience in electro-acoustic system integration. At present, the manufactured products are still plagued by insufficient noise reduction rate, unstable noise reduction rate and low yield rate in mass production, which affect product cost and consumer product trust among brand customers.

The Company has its own algorithm technology, which can be applied to different IC platforms to achieve noise reduction function, to meet the needs of different customers and different product positioning. The noise reduction adjustment equipment developed by the Company can provide more stable noise reduction rate and high mass production yield, which is beneficial for customers to control costs and improve the competitiveness of product solutions

D. USB Audio

USB Audio products are irreplaceable after passing the relevant certification, unless the customer is willing to redesign and re-certify the entire finished product. However, the cost of finished product certification is extremely high. Generally, customers do not easily replace the certified products unless there is a long-term shortage or cost problems, which is an extremely favorable factor for us, who currently occupy the position of entry-level products in the client side for a long time.

The official shipment of new products launched this year has effectively filled our long-term disadvantage of lacking practical products with mid-level specifications. Under a good customer relationship, the new product effectively prompts customers to develop new solutions and products. Once the new product design scheme is certified, it can enter a good cycle that is not easy to be replaced, which can also increase the adhesion of customers to us.

(2) Harmful Factors and Countermeasures

#### A. NAND Flash Controller

NAND Flash controller ICs market grows substantially. Our domestic IC design companies face fierce competition. So, the price and gross profit of some Controller ICs declined year by year. From the perspective of NAND Flash supply, it is harmful for NAND Flash finished goods sales as NAND Flash price increases. At that time, it will impact Sales of NAND Flash controller ICs. The unchangeable rule is that our NAND Flash controller ICs support all kinds of NAND our customers use in time to overcome the big change in this market. Since 2020, the logic wafer supply shortage has resulted into the decline of Controller IC's sales. Wafer foundries and assembly houses suffered the insufficient capacity and the cost-up of the internal material, and they increase the manufacture price to cause the pressure of our profit margin.

#### Countermeasures:

Keep strengthening the cooperation relationship with the strategic partners on USB Flash Controller IC, and enhance the additional value of the controller ICs together. For the controller IC design, we choose the cost-effective process, simplify design, enhance the error correction ability to slow down the cost, enhance product features and keep product competitive. To reduce NAND Flash supply variation to the sales impact of SSD Turnkey Solution, we keep supporting all kinds of Flash, and the customers who can get Flash steadily in the long term. Since 2020, wafer shortage and wafer price-up are the big challenge for our company. It needs some time to recover. We will contact with wafer foundry closely, and grasp the chance to gain more wafer quota. For the wafer and material price-up, it is hard to change in the short term. We will find methods for the cost control from many aspects aggressively, and depend on the market acceptance to negotiate with the customers about the cost-up issue.

B. MEMS microphones

At present, many MEMS microphone suppliers on the market are international manufacturers. Infineon and Knowles are leading in technology development and market share, ranking the top two in the world. STM has lost its market share, while TDK continues to develop. In the dual-chip MEMS microphone market, the Company is relatively lagging behind the market.

#### Response Strategies:

The MEMS microphones is developing towards high performance and diversified applications in the future. In response to this trend, the Company will make full use of its own technology development advantages to introduce in a flexibly manner a variety of MEMS Sensors with different characteristics, ASICs with different performances and different packages, with a combination of MEMS microphones with advanced, medium and low-end product application specifications as required by customers. In areas with more mature market applications, such as notebook and mobile phone applications, the market supply and demand situation is also more mature. The Company will strive for opportunities of standby suppliers based on product quality and cost performance. In new application fields such as AI intelligent application, surveillance and vehicle-mounted, the Company will continue to increase its market share by strategically and flexibly expanding diversified products to brand customers.

C. Negative factors and response strategies of noise-canceling headset scheme

The Company is a technology design company, and it does not have the resources for mass production of headsets and the production technology for micro speakers.

#### Response Strategies:

Cooperate deeply with micro speaker manufacturers and headset manufacturers with chips from different manufacturers, to jointly develop noise-canceling headset solutions and provide customer with mass production services to support trading customers such as regional brands, e-commerce channel brands or traders. For the headset brands that have their own supply chain, the Company will also cooperate with their ODM or EMS factories to achieve the mass production of headsets with ideal high noise reduction rate and high yield with the Company's noise-canceling headset solution and adjustment equipment.

D. USB Audio

In the short term, the biggest negative factor is the rise of similar products in mainland China, which may cause a short-term decline in inventory and sales quantity in a specific period of time, as a result of the shortage of consumer ICs and materials and the difficulty of wafer production for two consecutive years caused by the US-China trade war and COVID-19. In addition to the original competitors and customers increasing a large number of their upstream orders and accumulating inventories, some other manufacturers has put the USB AUDIO ICs that had been discontinued in the early years back into production and grab such out-of-stock markets through mainland solution providers, and several mainland IC design companies have newly developed new products such as USB AUDIO DSP or ICs to join the war.

#### Response Strategies:

USB Audio IC was originally one of the overall AUDIO market, and there are not so many manufacturers who develop deeply in this field. But the overall market has actually been fairly stable for more than 20 years. In the early stage, the market was dominated by TI and other American manufacturers, and the 3S USB Audio product line was actually not rich in projects. However, over the past 10 years, although we have been exposed to every unfavorable factor in the market, the Company still has been able to truly understand the needs of customers, make products that are truly differentiated from other manufacturers, and provide good customer service. Only by continuously developing Audio-related technologies, launching products suitable for customers reasonably and efficiently, and maintaining a good market price positioning, can we continue to develop in the fierce competition.

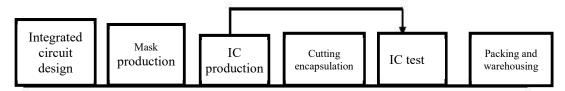
(II) Usage and Manufacturing Processes for Main Products

Important Applications of Main Products		
Type of Main Products	Important Applications of Functions	
NAND Flash control IC	Data access with USB Flash Disk through the computer data security control, data storage in mobile device, main data storage for desktop computers and servers, data storage for Edge Computing IOT Device	
Audio IC	Phone headsets, gaming headsets, headsets and microphones for desktop and notebook computers, TYPE-C headsets, audio converters, computer recording equipment, smart home appliances, online live streaming and song-related products, POS and IPC-related audio source devices	
MEMS microphone IC	TWS Bluetooth headsets, ANC active noise- canceling headsets, smart applications, notebooks, surveillance, vehicle and mobile phones	

1. Important Applications of Main Products

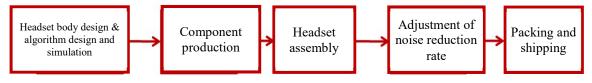
- 2. Manufacturing Processes for Main Products
  - a. IC (NAND controller) & MEMS microphone

The Company is an IC design company, and its wafer manufacturing is commissioned to the foundry. After the initial testing, the wafer produced by the foundry will be sent to the packaging and testing factory for packaging and complete IC function testing.



b. Noise-canceling headsets

The Company designs and simulates the algorithm of noise-canceling headsets based on the exhibit design proposed by the customer. After the design is confirmed, it is handed over to the cooperative headset manufacturer for production and assembly. Finally, the headsets will be adjusted by the Company's automatic noise reduction rate adjustment equipment to ensure that the products meet the specifications.



#### (III) Supply Situation for Major Raw Materials

Since the third quarter of 2020, the production capacity of foundry production and packaging and testing available to the Company has been limited due to the increase in global wafer demand. The Company is currently actively working with major suppliers to increase production capacity and seeking new capacity cooperation with other foundries.

Main Raw Materials	Main Suppliers
Wafer	Company A
Wafer	Company B

(IV) List of Major Suppliers/Customers

1. Information on Major Suppliers for the Most Recent Two Years

Unit: NT\$ thousand; %

			2020		2021			
Item	Name	Amount	Percentage of Annual Net Purchases (%)	Relationship with the Issuer	Name	Amount	Percentage of Annual Net Purchases (%)	Relationship with the Issuer
1	Company A	159,342	53.66	None	Company A	122,526	47.80	None
2	Company B	113,881	38.35	None	Company B	113,392	44.24	None
	Others (Note)	23,752	7.99	None	Others (Note)	20,421	7.96	None
	Net purchase	296,975	100.00	N/A	Net purchase	256,339	100.00	N/A

Note: All suppliers accounting for 10 percent or more of the Company's total procurement amount.

### 2. Information on Major Customers for the Most Recent Two Fiscal Years

Unit: NT\$ thousand; %

			2020		2021			
Item			Percentage of	Relationship			Percentage of	Relationship
	Name	Amount	Annual Net	with the	Name	Amount	Annual Net	with the
			Sales (%)	Issuer			Sales (%)	Issuer
1	KIC	93,624	14.39	Corporate	KIC	99,926	14.43	Corporate
1	IXIC.	95,024	14.39	Director	×ic 99,9		<i>33,32</i> 0 14.43	

2	KDIL	258,980	39.81	Subsidiaries of Corporate Director		266,021	38.42	Subsidiaries of Corporate Director
3	Company A	118,745	18.25	None	Company A	147,348	21.28	None
4	Others (Note)	179,155	27.55	None	Others (Note)	179,057	25.87	None
	Net sales	650,504	100.00		Net sales	692,352	100.00	

Note: All customers accounting for 10 percent or more of the Company's total sales amount.

#### (V) Production Volume and Value for the Most Recent Two Fiscal Years

Fiscal Year Output		2020		2021		
Main Products	Production	Production	Production	Production	Production	Production
Ivialii Floducis	Capacity	Volume	Value	Capacity	Volume	Value
Control IC	(Note)	29,338	181,531	(Note)	28,221	197,108
Audio IC and others	(Note)	85,757	242,605	(Note)	116,637	375,027
Total	(Note)	115,095	424,136	(Note)	144,858	572,135

Note: The Company is an IC design company, with all production activities, thus it is not applicable.

(VI)	Sales Volume	and Value for	the Most Recent	t Two Fiscal Years
------	--------------	---------------	-----------------	--------------------

				Onit: IV	1 \$ thousa	iiu, iiiousu	ind pieces	ruoret set	
Year		20	20		2021				
Sales Volume	Domest	Domestic Sales Foreign Sales		n Sales	Domestic Sales		Foreign Sales		
Main Products	Volume	Value	Volume	Value	Volume	Value	Volume	Value	
Control IC	(72)	(46)	29,917	313,324	0	0	25,392	308,320	
Audio IC and others	12,477	119,039	71,751	168,029	14,723	152,525	57,872	187,701	
Revenue from design services	0	0	1,812	50,158	0	0	66	43,806	
Total	12,405	118,993	103,480	531,511	14,723	152,525	83,330	539,827	

Unit: NT\$ thousand; thousand pieces /tablet/set

Note: For other products, it means the service income from provision of technology.

III. Information on Employees for the Most Recent Two Fiscal Years and during the Current Fiscal Year Up to the Date of Publication of the Annual Report

Year		2020	2021	As of Apr 30,2022	
R &	è D	86	68	66	

Year		2020	2021	As of Apr 30,2022
Numb	Sales	23	33	34
er of	manager	20	21	20
	manufacturing staff	3	4	4
emplo yees	Total	132	126	124
I	Average age	42.49	43.4	43.5
Average	e years of seniority	8.14	8.9	9.3
Educati	PhD	0.8	0	0
onal	Master	50.8	49.2	46.8
level	College	47.6	50.8	53.2
(%)	High school	0.8	0	0

#### IV. Disbursements for Environmental Protection

The Company is an IC design company, with its production by outsourced processing. In addition to entrusting the production to a qualified processing third party that has passed the inspection and meets the requirements of environmental protection laws and regulations, the Company also requires such third party to meet the environmental protection testing requirements in terms of production process. There is no any losses and disposition suffered by the Company in the most recent fiscal year and up to the annual report publication date due to environmental pollution incidents.

- V. Labor Relations
  - 1. Employee Benefit Plans, Continuing Education, Training, and Retirement Systems and the Status of Their Implementation, and the Status of Labor-management Agreements and Measures for Preserving Employees' Rights and Interests
    - (1) Employee benefit plans

In addition to the employee's labor insurance, national health insurance and pension contribution, the Company also provides group insurance for employees and their spouses and children (including life insurance, accident insurance, inpatient medical insurance and cancer insurance) to strengthen the security of employees' work and life. A vacation system better than that specified by the Labor Standard Act and two days a week off, a flexible commuting system in line with humanized management, praise for senior employees, provide free coffee/tea and the provision of overtime meal. Set up an employee welfare committee to coordinate welfare funds, plan and implement various employee welfare projects and activities, such as annual travel, family day, dinner party and lucky draw, etc. The Company also provides subsidies for clubs and sports clubs in the park to encourage colleagues to promote employees' physical and mental health.

(2) Employee training

The Company attaches great importance to the professional talents in various fields. In order to enhance the overall competitiveness of the Company and cultivate talents for the Company's sustainable development, the Company has established an education and training program to provide complete pre-service and in-service training, regularly organizes internal training based on the Company's development priorities or internal needs, and encourages colleagues to participate in a variety of external training courses, including short-term study courses and long-term training courses, to meet the Company's business needs and personal development needs.

The Company provides general, professional and management training courses for employees of different positions in a systematically manner, including:

- 2.1 Management training: The Company plans relevant courses according to the management skills and responsibilities of executives at all levels.
- 2.2 General training: It refers to the general training activities throughout the whole company or at all levels, such as: stress adjustment, health management, career development courses and quality audit courses.
- 2.3 Professional/functional training: It refers to the technical and professional training required by each functional unit.
- 2.4 New employee training: It includes guidance and basic training for new employees.
- (3) Retirement System and Its Implementation

For employees formally employed by the Company who joined the Company before July 1, 2005, the Company allocates 2% of the employee's total monthly salary as employee retirement reserve to the deposit account with the Central Trust Of China in accordance with Article 2 of the Regulations for the Allocation and Management of the Workers' Retirement Reserve Funds promulgated by the Ministry of the Interior. In accordance with the accounting treatment standards for pensions, the Company appoints qualified a qualified actuary to carry out the pension actuarial. For the part applicable to defined contribution method, the Company contributes 6% of the employees' insured salary to the individual pension account with the Bureau of Labor Insurance every month in accordance with the provisions of the Labor Pension Act.

(4) Labor-management agreements and measures for preserving employees' rights and interests

The Company has always maintained a harmonious labor-management relationship. It holds a "labor-management meeting" on a quarterly basis to fully establish communication channels between labor and management. There was no dispute between labor and management, thus no coordination was required.

(5) Protection measures for work environment and employees' personal safety

The Company emphasizes "people-oriented" and stipulates the protection measures for work environment and personal safety of employees in the relevant provisions of its Code of Labor Safety and Health, including the environmental requirements for fire fighting, work safety and health, etc. To provide all colleagues a good office working environment, the Company has set up a 24-hour access control management system to control the entry and exit, and regularly carries out comprehensive fire equipment inspection and fire escape drill to ensure the safety of employees, and performs office disinfection and air conditioning equipment overhaul and maintenance to maintain the employees' health.

- 2. Any Losses Suffered by the Company in the Most Recent Two Fiscal Years and up to the Annual Report Publication Date due to Labor Disputes, and Disclosing an Estimate of Possible Expenses that could be Incurred Currently and in the Future and Measures Being or to be Taken. If a Reasonable Estimate Cannot be Made, an Explanation of the Facts of Why It Cannot be Made Shall be Provided:
  - (1) Any losses suffered by the Company in the most recent two fiscal years and up to the annual report publication date due to labor disputes: None.
  - (2) Possible expenses that could be incurred in the future and measures to be taken:

The Company attaches great importance to the welfare of its employees and maintains harmonious labor relations. There has been no labor dispute in the most recent two fiscal years and up to the annual report publication date. It is expected that there will be no major labor dispute in the future.

- VI. Cyber Security Management:
  - (I) Describe the cyber security risk management framework, cyber security policies, concrete management programs, and investments in resources for cyber security management.

The Company attaches great importance to information security and personal data protection management. The Company has established an information security organization to review various information security policies, assess information system risks, plan appropriate response measures and emergency recovery procedures. The Company conducts data backup and restoration tests on a regular basis, and regularly reviews and drills the emergency response and recovery procedures of the system. The Company has established a personal data protection enforcement team to ensure the compliance of protection and management of personal data with laws and regulations. The Company takes inventory of personal data by category to protect the personal data of employees and external customers and manufacturers. The Company promotes information security to internal colleagues from time to time, and establishes the concept of information security and personal information protection among employees. The Company prevents employees from being attacked by the network when operating the computer information system due to employees' lack of security concept, and prevents the system from being hacked or infected by computer viruses.

The Company has not suffered from any significant cyber security incidents in the most recent two fiscal years and up to the annual report publication date.

(II) The Company has not suffered from any losses in the most recent two fiscal years and up to the annual report publication date due to significant cyber security incidents.

## VII. Important Contracts

Supply/distribution contracts, technical cooperation contracts, engineering/construction contracts, long-term loan contracts, and other contracts that would affect shareholders' equity, where said contracts were either still effective as of the date of publication of the annual report, or expired in the most recent fiscal year.

Terme of Country of	Contracting Douties	Commencement and	Maian Cantan	Restrictive
Type of Contract	Contracting Parties	Expiration Date	Major Conten	Clauses
Lease contract	Yu Long Construction Co., Ltd.	2020.08.01~2022.07.31	Plant lease	None
Lease contract	Hao Peng Investment Co., Ltd. Huang Wei Investment Co., Ltd.	2020.06.03~2025.06.30	Plant lease	None
Credit contract	Mega International Commercial Bank	2021.10.23~2022.10.22	Loan	None
Credit contract	Chang Hwa Commercial Bank, Ltd.	2021.10.26 ~2022.11.30	Loan	None
Credit contract	Land Bank of Taiwan	2021.12.10 ~ 2022.12.10	Loan	None

# Chapter 6. Financial Overview

- I. Condensed Balance Sheets and Statements of Comprehensive Income for the Most Recent Five Fiscal Years
  - (I) Condensed Balance Sheet and Statement of Comprehensive Income

Condensed Balance Sheet- Consolidated

Unit: NT\$ thousand

							NT\$ thousand		
	Fiscal Year	Financial	Financial Information for the Most Recent Five Fiscal Years (Note 1)						
Item			31,2022						
		2017	2018	2019	2020	2021			
Current Assets		401,714	488,286	306,000	359,630	596,135	540,359		
Property, Plant, ar	nd Equipment	195,449	198,647	186,218	95,330	84,392	82,787		
Intangible Asset	s	20,360	23,644	30,114	26,437		16,710		
Other Assets		38,841	42,226	46,060	75,411	63,540	61,098		
Total Assets		656,364	752,803	568,392	556,808	764,354	700,954		
Current	Before Distribution	66,840	182,861	118,443	168,650	104,218	67,387		
Liabilities	After Distribution	66,840	182,861	118,443	168,650	Not yet distributed	Not yet distributed		
Non-current Lial	bilities	309	1,320	1,299	16,023	9,330	8,558		
m , 1 , 1 , 1 , 1 , 1 , .	Before Distribution	67,149	184,181	119,742	184,673	113,548	75,945		
Total Liabilities	After Distribution	67,149	184,181	119,742	184,673	Not yet distributed	Not yet distributed		
Equity Attributa	ble to	589,215	568,622	448,650	372,135	650,806	625,009		
Owners of the Pa	arent	000,210	000,022		0,_,100		0_0,000		
Capital Stock		808,596	808,596	808,596	646,877	746,877	746,877		
Capital Surplus		0	0	0	0	176,995	176,995		
Retained	Before Distribution	(219,381)	(239,974)	(359,946)	(274,742)	(273,066)	(298,863)		
Earnings	After Distribution	(219,381)	(239,974)	(359,946)	(274,742)	Not yet distributed	Not yet distributed		
Other Equity		0	0	0	0	0	0		
Treasury Stock		0	0	0	0	0	0		
Non-controlling	Interests	0	0	0	0	0	0		
Total Equity	Before Distribution	589,215	568,622	448,650	372,135	650,806	625,009		
	After Distribution	589,215			372,135	distributed	Not yet distributed		

Note 1. Financial information from 2017 to 2021 has been audited and attested by the CPAs.

Note 2. Financial information as of March 31, 2022 has been reviewed by the CPAs.

Fiscal Year         Financial Information for the Most Recent Five Fiscal Years (Note 1)           Item         2017         2018         2019         2020         2021           Operating Revenue         611,896         739,621         633,419         650,504         692,35           Gross Profit         202,885         255,238         177,083         146,116         229,48           Operating Income         (75,676)         (28,316)         (118,989)         (140,295)         (3,438           Non-operating Income and         (3,821)         2,845         (1,196)         66,592         4,75           Expenses         Income before Tax         (79,497)         (25,471)         (120,185)         (73,703)         1,32           Net Income for the Period from Continuing Operations         (78,428)         (20,159)         (120,178)         (78,355)         1,15           Loss from Discontinued         0         0         0         0         0         0           Net Income (Loss) for the         (78,428)         (20,159)         (120,178)         (78,355)         1,15	As Mar
Item20172018201920202021Operating Revenue611,896739,621633,419650,504692,35Gross Profit202,885255,238177,083146,116229,48Operating Income(75,676)(28,316)(118,989)(140,295)(3,438Non-operating Income and(3,821)2,845(1,196)66,5924,75Expenses2(1,196)66,5924,75(1,196)1,120,185)(73,703)1,32Net Income for the Period from Continuing Operations(78,428)(20,159)(120,178)(78,355)1,15Loss from Discontinued000000	
Operating Revenue         611,896         739,621         633,419         650,504         692,35           Gross Profit         202,885         255,238         177,083         146,116         229,48           Operating Income         (75,676)         (28,316)         (118,989)         (140,295)         (3,438           Non-operating Income and         (3,821)         2,845         (1,196)         66,592         4,75           Income before Tax         (79,497)         (25,471)         (120,185)         (73,703)         1,32           Net Income for the Period from Continuing Operations         (78,428)         (20,159)         (120,178)         (78,355)         1,15           Loss from Discontinued         0         0         0         0         0         0	31,2022
Gross Profit       202,885       255,238       177,083       146,116       229,48         Operating Income       (75,676)       (28,316)       (118,989)       (140,295)       (3,438         Non-operating Income and       (3,821)       2,845       (1,196)       66,592       4,75         Expenses       1       (79,497)       (25,471)       (120,185)       (73,703)       1,32         Net Income for the Period       (78,428)       (20,159)       (120,178)       (78,355)       1,15         Loss from Discontinued       0       0       0       0       0	
Operating Income         (75,676)         (28,316)         (118,989)         (140,295)         (3,438)           Non-operating Income and         (3,821)         2,845         (1,196)         66,592         4,75           Expenses         Income before Tax         (79,497)         (25,471)         (120,185)         (73,703)         1,32           Net Income for the Period from Continuing Operations         (78,428)         (20,159)         (120,178)         (78,355)         1,15           Loss from Discontinued         0         0         0         0         0         0	2 116,115
Non-operating Income and Expenses         (3,821)         2,845         (1,196)         66,592         4,75           Income before Tax         (79,497)         (25,471)         (120,185)         (73,703)         1,32           Net Income for the Period from Continuing Operations         (78,428)         (20,159)         (120,178)         (78,355)         1,15           Loss from Discontinued Operations         0         0         0         0         0	8 32,740
Expenses         (3,227)         <	) (28,311)
Net Income for the Period from Continuing Operations(78,428)(20,159)(120,178)(78,355)1,15Loss from Discontinued00000Operations00000	9 2,514
from Continuing Operations(78,428)(20,159)(120,178)(78,355)1,15Loss from Discontinued00000Operations00000	1 (25,797)
Operations 0 0 0 0	8 (25,797)
Net Income (Loss) for the $(78,428)$ (20,159) (120,178) (78,355) 1.15	0 0
Current Period	8 (25,797)
Other Comprehensive Income1,026(434)2061,84051for the Current Period (Net of Tax)71717171	8
Total Comprehensive Income or         (77,402)         (20,593)         (119,972)         (76,515)         1,67           Loss for the Period         (77,402)         (20,593)         (119,972)         (76,515)         1,67	6 (25,797)
Net Income Attributable to Shareholders of the Parent(78,428)(20,159)(120,178)(78,355)1,15	8 (25,797)
controlling Interests	0 0
Comprehensive Income(77,402)(20,593)(119,972)(76,515)1,67Parent(77,402)(20,593)(119,972)(76,515)1,67	6 (25,797)
Comprehensive IncomeAttributable to Non-controlling000Interests000	0 0
Earnings per Share(0.97)(0.25)(1.86)(1.21)0.0	2 (0.35)

## Condensed Comprehensive Income Statement-Consolidated

Note 1. Financial information from 2017 to 2021 has been audited and attested by the CPAs.

Note 2. Financial information as of March 31, 2022 has been reviewed by the CPAs.

Condensed Balance Sheet-Parent C	Company Only
----------------------------------	--------------

Unit: NT\$ t	housand
--------------	---------

<u> </u>	Fiscal Year	ear Financial Information for the Most Recent Five Fiscal Years						
Item	Fiscal Year	Financial I	niormation I	(Note 1)	lecent Five Fi	scal rears		
		2017	2018	2019	2020	2021		
Current Assets		397,968	484,825	303,528	357,337	593,926		
Property, Plant, and I	Equipment	195,449	198,647	186,218	95,330	84,392		
Intangible Assets		20,094	23,481	29,999	26,437	20,287		
Other Assets		42,811	45,806	48,607	77,658	65,707		
Total Assets		656,322	752,759	568,352	556,762	764,312		
	Before Distribution	66,798	182,817	118,403	168,604	104,176		
Current Liabilities	After Distribution	66,798	182,817	118,403	168,604	Not yet distributed		
Non-current Liabili	ties	309	1,320	1,299	16,023	9,330		
	Before Distribution	67,107	184,137	119,702	184,627	113,506		
Total Liabilities	After Distribution	67,107	184,137	119,702	184,627	Not yet distributed		
Equity Attributable of the Parent	to Owners	0	0	0	0	0		
Capital Stock		808,596	808,596	808,596	646,877	746,877		
Capital Surplus		0	0	0	0	0		
	Before Distribution	(219,381)	(239,974)	(359,946)	(274,742)	(273,066)		
Retained Earnings	After Distribution	(219,381)	(239,974)	(359,946)	(274,742)	Not yet distributed		
Other Equity		0	0	0	0	0		
Treasury Stock		0	0	0	0	0		
Non-controlling Interests		0	0	0	0	0		
Total Equitar	Before Distribution	589,215	568,622	448,650	372,135	650,806		
Total Equity	After Distribution	589,215	568,622	448,650	372,135	Not yet distributed		
	1							

Note: Financial information from 2017 to 2021 has been audited and attested by the CPAs.

				Unit:	NT\$ thousand			
Fiscal Year	Financial Information for the Most Recent Five Fiscal Years							
Item	(Note 1)							
Itelli	2017	2018	2019	2020	2021			
Operating Revenue	611,890	739,460	633,337	650,506	692,359			
Gross Profit	202,874	255,066	176,998	146,109	229,462			
Operating Income	(75,125)	(27,912)	(117,947)	(139,990)	(3,357)			
Non-operating Income and Expenses	(4,372)	2,441	(2,238)	66,287	4,678			
Net Income (Net Loss) before Tax	(79,497)	(25,471)	(120,185)	(73,703)	1,321			
Income or Loss from Continuing Operations	(78,428)	(20,159)	(120,178)	(78,355)	1,158			
Profit or Loss from Discontinued Operations	0	0	0	0	0			
Net Income (Loss) for the Period	(78,428)	(20,159)	(120,178)	(78,355)	1,158			
Other Comprehensive Income for the Period	1,026	(434)	206	1,840	518			
Total Comprehensive Income or Loss for the Period	(77,402)	(20,593)	(119,972)	(76,515)	1,676			

Condensed Comprehensive Income Statement-Parent Company Only

Note 1: Financial report audited and attested by the CPAs.

Name of CPAs and Audit Opinions for the Wost Recent Five Tears						
Fiscal Year	Accounting Firm	Name of CPAs	Audit Opinion			
2017	KPMG Taiwan	Huan, Hai-Ning and Alen Yu	Unqualified opinion			
2018	KPMG Taiwan	Grace Lu and Alen Yu	Unqualified opinion			
2019	KPMG Taiwan	Grace Lu and Alen Yu	Unqualified opinion			
2020	KPMG Taiwan	Grace Lu and Alen Yu	Unqualified opinion			
2021	KPMG Taiwan	Grace Lu and Alen Yu	Unqualified opinion			

(II) Name of CPAs and Audit Opinions for the Most Recent Five Years

## II. Financial Analysis for the Most Recent Five Fiscal Years

Financial Analysis – Consolidated							
Fiscal Year (Note 1)		2017	2018	2019	2020	2021	As Mar 31,2022
Analysis Item							
	Debt to assets ratio (%)	10.23	24.47	21.07	33.17	14.86	10.83
Financial structure (%)	Ratio of long-term capital to property, plant, and equipment (%)	301.63	286.91	241.62	407.17	782.23	765.30
	Current ratio (%)	601.01	267.03	258.35	213.24	572.01	801.87
Solvency	Quick ratio (%)	399.07	130.63	123.77	99.01	249.39	283.77
%	Times interest earned (%)	(610.52	(100.88	(86.66)	(80.53)	2.03	(485.74)
	Accounts receivable turnover (times)	7.27	6.57	6.13	9.28	9.65	7.86
	Average collection days	50.21	55.56	59.54	39.33	37.82	46.44
	Inventory turnover (times)	3.19	2.56	2.27	2.91	1.76	0.98
Operating performance	Accounts payable turnover (times)	35.51	14.61	12.71	14.78	12.02	14.50
	Average days in sale	114.42	142.58	160.79	125.42	207.38	372.45
	Property, plant, and equipment turnover (times)	3.19	3.75	3.29	4.62	7.70	5.56
	Total assets turnover (times)	0.89	1.05	0.96	1.16	1.05	0.63
	Return on total assets (%)	(11.33)	(2.83)	(18.03)	(13.80)	0.33	(7.03)
	Return on equity (%)	(12.49)	(3.48)	(23.63)	(19.09)	0.23	(16.18)
Profitability	Ratio of income before tax to paid-in capital (%)	(9.83)	(3.15)	(14.86)	(11.39)	0.18	(13.82)
	Net profit margin (%)	(12.82)	(2.73)	(18.97)	(12.05)	0.17	(22.22)
	Earnings per share (NT\$)	(0.97)	(0.25)	(1.49)	(1.21)	0.02	(0.35)
Cash flow	Cash flow ratio (%)	(111.94)	(50.05)	26.18	(28.45)	(126.23)	(25.71)
	Cash flow adequacy ratio (%)	(111.80)	(96.76)	(72.89)	(65.98)	(66.79)	(43.13)
	Cash reinvestment ratio (%)	(11.68)	(14.25)	5.76	(11.02)	(18.16)	(3.26)
Leverage	Operating leverage	(1.89)	(6.93)	(1.09)	(0.8)	(66.03)	12.34
	Financial leverage	1.00	0.99	0.99	0.99	0.73	1.00

Reasons for changes in financial ratios for the most recent two fiscal years: (Analysis is not be required if such changes are within 20%.)

1. The decrease in the ratio of liabilities to assets was mainly due to the decrease in the ratio of liabilities caused by accounts payable and repayment of short-term borrowings.

2. The increase in current ratio and quick ratio was mainly due to the increase in cash and inventory and the decrease in short-term borrowings and accounts payable.

3. The decrease in inventory turnover was mainly due to the provision for the sluggish MEMS old products, which was completed in 2020 and due to the increase in inventory resulting from the advance stocking for the insufficient global FAB capacity in 2021.

- 4. The increase in returns on assets and shareholders' equity was mainly due to the change from loss to profit.
- 5. The decrease in the cash flow ratio was mainly due to the increase in net cash outflow from operating activities.
- 6. The decrease in operating leverage was mainly due to the decrease in variable operating costs and expenses.
- Note 1. Financial information from 2017 to 2021 has been audited and attested by the CPAs.
- Note 2. Financial information as of March 31, 2022 has been reviewed by the CPAs.
- 1. Financial structure
  - (1) Debt to assets ratio = total liabilities / total assets.
  - (2) Ratio of long-term capital to property, plant and equipment = (total equity + non-current liabilities) / net property, plant and equipment.

### 2. Solvency

- (1) Current ratio = current assets / current liabilities.
- (2) Quick ratio = (current assets inventory prepaid expenses) / current liabilities.
- (3) Times interest earned = Earnings before tax and interest expenses / current interest expenses.
- 3. Operating performance
  - (1) Accounts receivable (including accounts receivable and notes receivable arising from business activities) turnover = Net sales / Average accounts receivable balance (including accounts receivable and notes receivable arising from business activities).
  - (2) Average collection days = 365 / accounts receivable turnover.
  - (3) Inventory turnover = cost of goods sold / average inventory.
  - (4) Accounts payable (including accounts payable and notes payable arising from business activities) turnover = cost of goods sold / average accounts payable balance (including accounts payable and notes payable arising from business activities).
  - (5) Average days in sales = 365 / inventory turnover.
  - (6) Property, plant and equipment turnover = net sales / average net property, plant and equipment.
  - (7) Total asset turnover = net sales / average total assets.
- 4. Profitability
  - (1) Return on total assets = (net income + interest expenses \* (1 effective tax rate))/average total assets.
  - (2) Return on equity = net income after tax / average total equity.
  - (3) Net profit margin = net income after tax / net sales.
  - (4) Earnings per share = (income attributable to owners of parent preferred stock dividends) / weighted average number of shares outstanding. (Note 4)
- 5. Cash Flow
  - (1) Cash flow ratio = net cash flows from operating activities / current liabilities.
  - (2) Net cash flow adequacy ratio = 5-year sum of net cash flow from operating activities / 5-year sum of (capital expenditures + increases in inventory + cash dividends).
  - (3) Cash reinvestment ratio = (cash from operating activities cash dividends) / (gross property, plant and equipment + long-term investments + other non-current assets + working capital). (Note 5)
- 6. Leverage:
  - (1) Operating leverage = (net operating revenue variable operating costs and expenses) / operating income (Note 6).
  - (2) Financial leverage = operating income / (operating income interest expenses).

	Fiscal Year (Note)	Financial A	1 0	•	cent Five Fis	scal Years
Analysis Item		2017	2018	2019	2020	2021
<b>D</b> <sup>1</sup> · 1	Debt to assets ratio (%)	10.22	24.46	21.06	33.16	14.85
Financial structure (%)	Ratio of long-term capital to property, plant, and equipment (%)	301.47	286.91	241.62	407.17	782.23
~ 1	Current ratio (%)	595.78	265.20	256.35	211.94	570.12
Solvency (%)	Quick ratio (%)	394.29	129.00	121.78	97.71	247.43
(70)	Times interest earned (%)	(610.52)	(100.88)	(86.66)	(80.53)	2.03
	Accounts receivable turnover (times)	7.27	6.57	6.13	9.28	9.65
	Average collection days	50.21	55.56	59.54	39.33	37.82
Operating	Inventory turnover (times)	3.19	2.56	2.27	2.91	1.76
performance	Average days in sale	114.42	142.58	160.79	125.43	207.39
	Property, plant, and equipment turnover (times)	3.19	3.75	3.29	4.62	7.70
	Total assets turnover (times)	0.89	1.05	0.96	1.16	1.05
	Return on total assets (%)	(11.33)	(2.83)	(18.03)	(13.79)	0.33
	Return on equity (%)	(12.49)	(3.48)	(23.63)	(19.09)	0.23
Profitability	Ratio of income before tax to paid- in capital (%)	(9.83)	(3.15)	(14.86)	(11.39)	0.18
	Net profit margin (%)	(12.82)	(2.73)	(18.98)	(12.05)	0.17
	Earnings per share (NT\$)	(0.97)	(0.25)	(1.49)	(1.21)	0.02
	Cash flow ratio (%)	(111.17)	(49.87)	26.95	(28.36)	126.19
Cash flow	Cash flow adequacy ratio (%)	(111.16)	(96.28)	(72.20)	(73.41)	(73.40)
	Cash reinvestment ratio (%)	(11.69)	(14.27)	5.95	(11.04)	(18.20)
Leverage	Operating leverage	(1.91)	(7.04)	(1.09)	(0.8)	(64.01)
	Financial leverage	1.00	0.99	0.99	0.99	0.72

## Financial Analysis-Parent Company Only

Reasons for changes in financial ratios for the most recent two fiscal years: (Analysis is not be required if such changes are within 20%.)

- 1. The decrease in the ratio of liabilities to assets was mainly due to the decrease in the ratio of liabilities caused by accounts payable and repayment of short-term borrowings.
- 2. The increase in current ratio and quick ratio was mainly due to the increase in cash and inventory and the decrease in short-term borrowings and accounts payable.
- 3. The decrease in inventory turnover was mainly due to the provision for the sluggish MEMS old products, which was completed in 2020 and due to the increase in inventory resulting from the advance stocking for the insufficient global FAB capacity in 2021.
- 4. The increase in returns on assets and shareholders' equity was mainly due to the change from loss to profit.
- 5. The decrease in the cash flow ratio was mainly due to the increase in net cash outflow from operating activities.
- 6. The decrease in operating leverage was mainly due to the decrease in variable operating costs and expenses.

Note: Financial information from 2017 to 2021 has been audited and attested by the CPAs.

- 1. Financial structure
  - (1) Debt to assets ratio = total liabilities / total assets.
  - (2) Ratio of long-term capital to property, plant and equipment = (total equity + non-current liabilities) / net property, plant and equipment.
- 2. Solvency
  - (1) Current ratio = current assets / current liabilities.
  - (2) Quick ratio = (current assets inventory prepaid expenses) / current liabilities.
  - (3) Times interest earned = Earnings before tax and interest expenses / current interest expenses.
- 3. Operating performance
  - (1) Accounts receivable (including accounts receivable and notes receivable arising from business activities) turnover = Net sales / Average accounts receivable balance (including accounts receivable and notes receivable arising from business activities).
  - (2) Average collection days = 365 / accounts receivable turnover.
  - (3) Inventory turnover = cost of goods sold / average inventory.
  - (4) Accounts payable (including accounts payable and notes payable arising from business activities) turnover = cost of goods sold / average accounts payable balance (including accounts payable and notes payable arising from business activities).
  - (5) Average days in sales = 365 / inventory turnover.
  - (6) Property, plant and equipment turnover = net sales / average net property, plant and equipment.
  - (7) Total asset turnover = net sales / average total assets.
- 4. Profitability
  - (1) Return on total assets = (net income + interest expenses \* (1 effective tax rate)) / average total assets.
  - (2) Return on equity = net income after tax / average net equity.
  - (3) Net profit margin = net income after tax / net sales.
  - (4) Earnings per share = (net income after tax preferred stock dividends) / weighted average number of shares outstanding. (Note 4)
- 5. Cash flow
  - (1) Cash flow ratio = net cash flows from operating activities / current liabilities.
  - (2) Net cash flow adequacy ratio = 5-year sum of net cash flow from operating activities / 5-year sum of (capital expenditures + increases in inventory + cash dividends).
  - (3) Cash reinvestment ratio = (cash from operating activities cash dividends) / (gross property, plant and equipment + long-term investments + other non-current assets + working capital). (Note 5)
- 6. Leverage:
  - (1) Operating leverage = (net operating revenue variable operating costs and expenses) / operating income (Note 6).
  - (2) Financial leverage = operating income / (operating income interest expenses).

- III. Audit Committee's Review Report on Financial Statements for the Most Recent Fiscal Year: Please refer to Page 125.
- IV. Financial Statement for the Most Recent Fiscal Year: Please refer to Pages 126-179.
- V. Parent Company Only Financial Statements for the Most Recent Year Audited and Attested by CPAs: Please refer to the Chinese version Annual Report Pages 144-198.
- VI. If the Company or its Affiliates have Experienced Financial Difficulties in the Most Recent Fiscal Year or During the Current Fiscal Year up to the Date of Publication of the Annual Report, the Annual Report shall Explain how Said Difficulties will Affect the Company's Financial Situation: None.

# Chapter 7. Review and Analysis of Financial Position and Financial Performance, and Risk Issues

Linit. NTC thousand

Unit. NTS thousand

Unit: N1\$ thousa						
2021	2020	Difference				
2021	2020	Amount	%			
596,135	359,630	236,505	66			
84,392	95,330	(10,938)	(11)			
20,287	26,437	(6,150)	(23)			
63,540	75,411	(11,871)	(16)			
764,354	556,808	207,546	37			
104,218	168,650	(64,432)	(38)			
9,330	16,023	(6,693)	(42)			
113,548	184,673	(71,125)	(39)			
746,877	646,877	100,000	15			
176,995	-	176,995	100			
(273,066)	(274,742)	1,676	1			
650,806	372,135	278,671	75			
	84,392 20,287 63,540 764,354 104,218 9,330 113,548 746,877 176,995 (273,066)	596,135         359,630           84,392         95,330           20,287         26,437           63,540         75,411           764,354         556,808           104,218         168,650           9,330         16,023           113,548         184,673           746,877         646,877           176,995         -           (273,066)         (274,742)	$\begin{array}{c c c c c c c c c c c c c c c c c c c $			

I. Analysis of Financial Position

Explanation of increase (decrease) of 20% or more:

(1) The increase in current assets was mainly due to the increase during inventory resulting from the advance stocking for the insufficient global FAB capacity in 2021.

(2) The decrease in intangible assets during the current period was mainly due to the completion of amortization of some software and expertise.

(3) The decrease in current liabilities was mainly due to the decrease in short-term borrowings resulting from the cash increase to repay the borrowings in 2021.

(4) The decrease in non-current liabilities during the current period was mainly due to the decrease in lease liabilities resulting from the reduction of the remaining lease term over time.

			Om	: IN I 5 thousand
Fiscal Year Item	2021	2020	Amount of Increase (Decrease)	Rate of Change (%)
Operating Revenue	692,352	650,504	41,848	6
Operating Costs	462,864	504,388	(41,524)	(8)
Gross Profit	229,488	146,116	83,372	57
Operating Expenses	232,926	286,411	(53,485)	(19)
Net Operating Loss	(3,438)	(140,295)	136,857	98
Non-operating Income and Expenses	4,759	66,592	(61,833)	(93)
Net Profit (loss) before Tax	1,321	(73,703)	75,024	102
Income Tax Expense	163	4,652	(4,489)	(96)
Net Income (Loss) for the Period	1,158	(78,355)	79,513	101

## II. Analysis of Financial Performance

Explanation of increase (decrease) of 20% or more:

(1) The increase in gross profit for the current period was mainly due to the decrease in operating costs resulting from the provision for the sluggish MEMS old products in 2020.

- (2) The decrease in non-operating income and expenses was mainly due to the sale of property in 2020.
- (3) The decrease in income tax expenses for the current period was mainly due to the sale of land and the payment of land value-added tax in 2020.
- III. Cash Flow Analysis
  - (I) Analysis of Changes in Cash Flows in the Most Recent Fiscal Year

Fiscal Year Item	2021	2020	Rate of Change (%)
Operating Activities	(131,555)	(47,978)	(174)
Investing Activities	(16,853)	100,620	(117)
Financing Activities	225,937	(17,973)	1,357
Total	77,529	34,669	124

Analysis:

1. The increase in net cash outflow from operating activities during the current period was mainly due to the increase in inventory.

- 2. The decrease in net cash inflow from investing activities during the current period was mainly due to the sale of property in 2020.
- 3. The increase in net cash inflow from financing activities during the current period was mainly due to the increase in capital increase by cash.
  - (II) Corrective Measures to be Taken in Response to Illiquidity: The Company does not expect to experience illiquidity and therefore it is not applicable.
  - (III) Cash Liquidity Analysis for the Coming Year: It is estimated that there would be no big deviation between the cash flow in coming year and that in 2021.
- IV. Effect on Financial Operations of Any Major Capital Expenditures during the Most Recent Fiscal Year: None.
- V. Reinvestment Policy for the Most Recent Fiscal Year, Main Reasons for Profits/Losses Generated Thereby, Plan for Improving Reinvestment Profitability, and Investment Plans for the Coming Year

Description Investee	Investment Income	Policies	Main Reasons for Profit or Loss	Improvement Plan	Other Future Investment Plan
VICHIP Corporation Limited	(78)	MEMS IC to	currently sells private	We will continue to investment plans bas strategic investments	ed on long-term

- VI. Risk Analysis and Assessment
  - (I) Effect on the Profit (Loss) of Interest and Exchange Rate Fluctuations and Changes in the Inflation Rate, and Response Measures to Be Taken in the Future
    - 1. Effect on the Profit (Loss) of Changes in Interest Rate and Response Measures to Be Taken in the Future
      - (1) Effect on the profit (loss) of changes in interest rate

Unit	NT\$	thousand;	%

	Unit: NI\$ thousand; %
Item/Fiscal Year	2021
Interest Expense(A)	1,280
Net Operating Revenue(B)	692,352
Net Profit (Loss) before Tax(C)	1,321
Interest Expense/Operating	0.18%
Revenue(A)/(B)	
Interest Expense/Net Profit (loss) before	96.90%
Tax(A)/(C)	

The Company's interest expense was NT\$1,280 thousand in 2021, which accounted for approximately 0.00% of the operating revenue. The changes in interest rate did not have a material impact on the Company's operations.

(2) Specific measures taken by the Company in response to changes in interest rate

The Company always pays attention to the changes in domestic and foreign economic environment and interest rate, and keeps close contact with banks for more favorable interest rate terms.

- 2. Effect on the Profit (Loss) of Changes in Exchange Rate and Response Measures to Be Taken in the Future
  - (1) Effect on the profit (loss) of changes in exchange rate

	Unit: NT\$ thousand; %
Item/Fiscal Year	2021
Net Exchange Gain (Loss)	(13)
Net Operating Revenue	692,352
Net Profit (loss) before Tax	1,321
Ratio of Net Exchange Gain (Loss) to Net	0.00%
Operating Revenue	
Ratio of Net Exchange Gain (Loss) to Net	0.98%
Profit (loss) before Tax	

The products sold by the Company were mainly denominated in US dollars, and the purchases were also mainly denominated in US dollars. Therefore, the trend of US dollar exchange rate is quite correlated with the change of the Company's exchange gains and losses. The Company's exchange loss was NT\$13 thousand in 2021, which accounted for approximately 0.00% of the net operating revenue. The changes in exchange rate did not have a material impact on the Company's earnings.

(2) Specific measures taken by the Company in response to changes in exchange rate

The specific measures taken by the Company in response to the risk of exchange rate fluctuations mainly focused on offsetting the foreign currency payable due to purchase and short-term foreign currency bank loans by the increase in foreign currency receivable from the US dollar transactions, so as to achieve the effect of Natural Hedge. In addition, the financial department collects exchange rate information on a daily basis to analyze the future trends of exchange rate, and purchases forward exchange to hedge the net foreign currency position remained after natural hedging in accordance with the Company's Operation Procedures for Acquisition or Disposal of Assets, so as to reduce the risk of exchange rate fluctuations.

- 3. Effect on the Profit (Loss) of Changes in the Inflation Ration an Response Measures to Be Taken in the Future
  - A. Effect on the profit (loss):

The Company is always aware of fluctuations in market prices and has not

suffered from any significant impact on profit and loss due to inflation.

B. Response measures to be taken in the future:

The Company pays close attention to the changes in the relevant economic environment and market conditions, keeps a good interaction with suppliers and customers to ensure stable prices for raw materials, and seeks diversified suppliers to reduce the significant impact on profit and loss due to inflation.

- (II) Policy regarding High-risk Investments, Highly Leveraged Investments, Loans to Other Parties, Endorsements/Guarantees, and Derivatives Transactions, Main Reasons for the Profit (Loss) Generated Thereby, and Response Measures to Be Taken in the Future
  - 1. The Company has formulated its Operation Procedures for Acquisition and Disposal of Assets, Operation Procedures for Loaning Funds to Others and the Operation Procedures for Endorsements and Guarantees, which have been adopted by the resolution of the shareholders' meeting for compliance. During the current fiscal year and up to the date of publication of the annual report, the Company have carefully evaluated all its investments, and it did not engage in high-risk investments, highly leveraged investments, loans to other parties, endorsements or guarantees.
  - 2. The Company's policy regarding derivatives transactions; the main reasons for the profits/losses generated thereby; and response measures to be taken in the future
    - (1) The Company conducts trading and management of derivatives in accordance with the Operation Procedures for Acquisition and Disposal of Assets adopted by the board of shareholders.

- (2) The Company mainly trades derivatives for non-trading purposes, mainly in the form of forward exchange contracts, to avoid the risk of assets or liabilities denominated in foreign currencies arising from exchange rate fluctuations.
- (3) The Company conducts operation in a conservative and prudent manner and will continue to hedge its foreign exchange position and avoid inappropriate risky transactions.
- (III) R&D Work to Be Carried Out in the Future and Further Expenditures Expected for R&D Work

I Init.	NT\$	thousand
Unit:	IN I D	inousand

	1			r	Unit: N15 thousand
	Products Description	Current Progress	Expected R&D Expenditure	Expected Mass Production Time	Major Factors Influencing the Success of Future R&D
1	New PCIe4x4 SSD Flash Controller For 3D NAND Flash	Under Development	30,000	2023.2Q	<ol> <li>Product architecture design</li> <li>Finished product compatibility</li> <li>Product read-write speed and high debugging efficiency</li> </ol>
2	New High Speed USB3.2 Controller for 3D NAND Flash	Under Development	50,000	2023.1Q	<ol> <li>Product architecture design</li> <li>Finished product compatibility</li> <li>Product read-write speed</li> </ol>
3	Compact Size High SNR MEMS Microphone	Under Development	15,000	2022.4Q	<ol> <li>MEMS diaphragm design</li> <li>Analog high SNR circuit design</li> <li>Mass production yield</li> </ol>
4	High performance Digital MEMS Microphone (SNR>65dB)	Under Development	15,000	2022.4Q	<ol> <li>High SNR circuit design</li> <li>High power rejection ratio circuit design</li> </ol>
5	Hybrid ANC Solution	Under Development	10,000	2021.4Q	1. Hybrid ANC scheme design with high NRR

(IV) Effect on the Financial Operations of Important Policies Adopted and Changes in the Legal Environment at Home and Abroad, and Measures to Be Taken in Response

The Company abides by national policies and laws. Relevant units pay close attention to changes in important policy and legal environment, and coordinate with the adjustment of the Company's internal system and business activities to ensure smooth operation of the Company. The Company will continue to keep an eye on the changes in important policy and legal environment at home and abroad in the future, and evaluate and respond to the changes as appropriate.

(V) Effect on the Financial Operations of Developments in Science and Technology (Including Cyber Security Risks) as well as Industrial Change, and Measures to Be Taken in Response

The Company attaches great importance to technical support manpower and capabilities, and actively develops deeply in the market to quickly respond to industrial changes. In the future, it will continue to keep eye on the changes and developments in science and technology related to the industry in which it operates, so as to launch products that meet market trends.

The Company has established a comprehensive network and computer-related information security protection measures, including network firewalls, spam attacks, computer anti-virus and anti-hacking, and remote backup of important data. The Company always pays close attention to the new types of information security threats and hardware and software vulnerability attacks, and introduces security equipment as appropriate.

The Corporation continuously reviews and evaluates information security policies and procedures to ensure their appropriateness and effectiveness.

(VI) Effect on the Crisis Management of Changes in the Corporate Image, and Measures to Be Taken in Response

Since its establishment, the Company has been adhering to the business philosophy of integrity, professionalism, quality and innovation, and has moved towards the vision of a world-class manufacturer, actively strengthened internal management and improved management quality and performance, and maintained harmonious labor relations to maintain a good corporate image. No any event that damage the corporate image occurred during the current fiscal year and up to the date of publication of the annual report.

(VII) Expected Benefits and Possible Risks Associated with Any Mergers and Acquisitions, and Measures to Be Taken in Response

The Company has no merger or acquisition plans during the current fiscal year up to the date of publication of the annual report. If any, we will prudently evaluate and consider whether the merger will bring benefits to ensure shareholders' equity.

(VIII) Expected Benefits and Possible Risks Associated with Any Plant Expansion, and Measures to Be Taken in Response

The Company had no plans for plant expansion during the most recent year up to the date of publication of the annual report.

- (IX) Risks Associated with Any Consolidation of Sales or Purchasing Operations, and Measures to Be Taken in Response
  - 1. Purchase:

Since 2021, the production capacity of foundry production and packaging and testing available to the Company has been limited due to the increase in global wafer demand. The Company is currently actively working with major

suppliers to increase production capacity and seeking new capacity cooperation with other foundries.

2. Sale:

Based on the characteristics of the industry, each major memory manufacturer supports each IC design company under strategic cooperation, forming the industrial competition alignment. Due to the industrial characteristics of the main products and the business model of the Company, there is sales consolidation of KIOXIA and KDIL. KIOXIA is the second largest Flash Maker in the world, KDIL is a subsidiary of Kingston, and Kingston is the largest Flash Module House in the world, which is an important customer that the Company strives for. Orders from such customers are of significant benefit to the Company's performance. For the Company, the biggest risk of sales consolidation currently comes from order transfers by customers, which has resulted in a large loss of performance. Since the Company and KIOXIA and KDIL are strategic partners, as long as the Company continues to take the lead in technology and product launch, there would be little risk of order transfers by customers. The Company's response measures for sales consolidation are as follows:

- (1) Continue to deeply develop technology and do a good job of product planning, and provide customers with the best products in a timely manner.
- (2) Strengthen strategic alliances with equity policies (e.g. private placement).
- (3) Expand customer base to diversify customer concentration by adding the following products.
  - A. Add control IC products that support NAND Flash applications, such as SSD.
  - B. Add control IC products that support different NAND Flash companies, such as Micron and YMTC.
- (4) Strengthen sales of MEMS microphone IC and USB Audio to increase product lines and diversify product risks.
- (5) Develop customers in the Greater China region and expand the customer base to diversify the risk of customer consolidation.
- (X) Effect upon and Risk to the Company in the Event a Major Quantity of Shares Belonging to a Director, or Shareholder Holding Greater than a 10 Percent Stake in the Company has been Transferred or has otherwise Changed Hands, and Mitigation Measures being or to be Taken: None
- (XI) Effect upon and Risk to Company Associated with Any Change in Governance Personnel or Top Management, and Mitigation Measures being or to be Taken

There has been no change in management control over the Company as there was no significant change in the Company's equity and business team or in its business strategy and policy during the most recent fiscal year up to the date of publication of the annual report.

- (XII) Litigation or Non-litigation: None.
- (XIII) Other Important Risks, and Mitigation Measures being or to be Taken: None.
- (XIV) Organization and Operation of Risk Management

The Company's risk management policy is to define various risks in accordance with the Company's operating policy, prevent possible losses, increase shareholder value, and optimize resource allocation within the scope of tolerable risks, so as to reasonably ensure the achievement of the Company's strategic objectives.

The Company's risk response organization is convened by the President according to the risk management measures established by the Board of Directors of the Company and its subsidiaries, to coordinate and direct the promotion and operation of the risk management plan, with the participation of the management and employees of each department.

1. Board of Directors:

The Board of Directors of the Company and its subsidiaries shall be the highest authority in risk management of the Company. The Board of Directors aims to comply with laws and regulations, promote and implement the overall risk management of the Company, clearly understand the risks faced by the Company's operations, ensure the effectiveness of risk management, and assume the ultimate responsibility for risk management.

2. Auditing Office:

The auditing office of the Company performs risk monitoring and reports to the Board of Directors to ensure the effectiveness of risk management.

3. President's Office:

The President's Office of the Company is responsible for risk assessment of business decisions and implementation of mitigation strategies and human resources allocation and contingency.

4. Finance Department:

The Finance Department of the Company is responsible for the assessment of financial risks.

5. Business and management units:

All department heads and unit heads shall carry out risk assessment and control in their daily management operations, emphasize comprehensive risk control by all staff, and implement multi-level prevention at ordinary times to effectively manage risks.

munugement system.				
Risk				
Management	Operation of Risk Management			
Hierarchy				
Tier 1	Heads of functional departments or their undertakers are			
	responsible for initial risk detection, assessment and			
responsibility	control, design and prevention.			
Tier 2	The President is responsible for making decisions on			
	feasibility and assessing, reporting and dealing with			
responsibility	various risks.			
Tier 3	Audits, reports by the Auditing Office and deliberation			
responsibility	by the Board of Directors.			

Risk management is implemented in accordance with the three-tier risk management system:

Establish information security risk management:

The Company attaches great importance to information security and personal data protection management. The Company has established an information security organization to review various information security policies, assess information system risks, plan appropriate response measures and emergency recovery procedures. The Company conducts data backup and restoration tests on a regular basis, and regularly reviews and drills the emergency response and recovery procedures of the system. The Company has established a personal data protection enforcement team to ensure the compliance of protection and management of personal data with laws and regulations. The Company takes inventory of personal data by category to protect the personal data of employees and external customers and manufacturers. The Company promotes information security to internal colleagues from time to time, and establishes the concept of information security and personal information protection among employees. The Company prevents employees from being attacked by the network when operating the computer information system due to employees' lack of security concept, and prevents the system from being hacked or infected by computer viruses.

VII. Other Important Matters: None.

# Chapter 8. Special Disclosure

- I. Information on Affiliates
  - (I) Consolidated Business Report of Affiliated Companies
    - 1. Organizational Structure of Affiliated Companies Investment Chart of Solid State System Co., Ltd.

Date: December 31, 2021

Solid State System Co., Ltd.

Shareholding

ratio of 100%

VICHIP Corporation Limited

2. Basic Information of Affiliated Companies

Name of Affiliate	Date of	Address	Paid-in Capital	Major Lines of Business
	Incorporation			or Products
VICHIP	2003.02.27	5F1, No. 22, Taiyuan	NT\$5,005	Audio product sales
Corporation		St., Zhubei City,	thousand	rualo product sules
Limited		Hsinchu County 302082,		
		Taiwan (R.O.C.)		

- 3. The Shareholders in Common of Companies Presumed to have a Relationship of Control and Subordination: Not applicable.
- 4. The Industries Covered by the Business Operated by the Affiliates Overall:

The Company and its affiliates are engaged in the research and development, production and sales of integrated circuits, related consulting services and sales of audio products.

5. Directors, Supervisors, and Presidents of Affiliated Companies:

Date:2021.12.31

		Nama an	Number of Shares Held			
Name of Affiliate	Title	Title Name or Representative		Shareholding Ratio		
VICHIP Corporation	Representative of	Jeffrey Lin				
Limited	Corporate, Chairman					
VICHIP Corporation	1	Flink Chiu	500,492 shares held			
Limited	Corporate, Director			1000/		
VICHIP Corporation	Representative of	Shih-Meng Chang	by Solid State System Co., Ltd.	100%		
Limited	Corporate, Director		C0., Etd.			
VICHIP Corporation	Representative of	Joepye Tseng				
Limited	Corporate, Supervisor					

December 31, 2021; Unit: NT\$ thousand unless otherwise indicated									
Name of Affiliate	Paid-in Capital	Total Assets	Total Liabilities	Net Worth	Operating Revenue for the Current Period	Operating Profit for the Current Period	Profit or Loss (after Tax)	Earnings per Share (NT\$) (after Tax)	
VICHIP Corporation Limited	5,005	2,216	42	2,174	89	(82)	(78)	(0.02)	

## 6. Operations Overview of Affiliates

## (II) Consolidated Financial Statements of Affiliated Companies:

As the "companies" in the business reports of affiliated enterprises are all the same as companies required to be included in the consolidated financial statements of parent and subsidiary companies as provided in the International Financial Reporting Standards No.10 (IFRS 10) approved by the Financial Supervisory Commission (FSC), and relevant information that should be disclosed in the consolidated financial statements of affiliates has all been disclosed in the proceeding consolidated financial statements of parent and subsidiary companies, thus the Company is not required to prepare separate consolidated financial statements of affiliates. Please refer to Page 128 of the Consolidated Financial Statements for the Company's Statement.

- (III) Affiliation Reports: The Company does not fall as the subordinate company as stipulated in the affiliated enterprises chapter of the Company Act, so it is not applicable.
- II. Private Placement of Securities during the Most Recent Fiscal Year and during the Current Fiscal Year Up to the Date of Publication of the Annual Report: None.
- III. Holding or Disposal of Shares in the Company by Subsidiaries during the Most Recent Fiscal Year and during the Current Fiscal Year Up to the Date of Publication of the Annual Report: None.
- IV. Other Supplementary Information: None.
- V. Any Event That Has A Significant Impact on Shareholders' Equity or Securities Prices as Prescribed by Article 36, Paragraph 3, Subparagraph 2 of the Securities and Exchange Act That Have Occurred in the Most Recent Fiscal Year and during the Current Fiscal Year Up to the Date of Publication of the Annual Report: None.

# Audit Committee's Review Report

The Audit Committee approved the financial statements of the Company for the year 2021, which had been approved by the Board of Directors, and was also audited and attested by KPMG Taiwan appointed by the Board of Directors, with an audit report issued.

In addition, the Company's annual business report and loss recovery proposal prepared by the Board of Directors have been reviewed by the Audit Committee and found to be in conformity with the relevant provisions of the Company Act. The Audit Committee hereby reported in accordance with Article 14-4 of the Securities and Exchange Act and Article 219 of the Company Act as above.

Please review.

Sincerely,

2022 General Shareholders' Meeting, Solid State System Co., Ltd.

Convenor of the Audit Committee: Cheermore Huang

March 3, 2022

## Statement

In 2021 (from January 1, 2021 to December 31, 2021), the "companies" required to be included in the consolidated financial statements of affiliates under the Criteria Governing Preparation of Affiliation Reports, Consolidated Business Reports and Consolidated Financial Statements of Affiliated Enterprises, are all the same as companies required to be included in the consolidated financial statements of parent and subsidiary companies as provided in the International Financial Reporting Standards No.10 (IFRS 10) approved by the Financial Supervisory Commission (FSC), and relevant information that should be disclosed in the consolidated financial statements of affiliates has all been disclosed in the proceeding consolidated financial statements of parent and subsidiary companies, thus the Company is not required to prepare separate consolidated financial statements of affiliates.

Sincerely,

Company Name: Solid State System Co., Ltd.

Chairman: Jeffrey Lin

Date: March 3, 2022

## Independent Auditors' Report

To the Board of Directors of Solid State System Co., Ltd.:

### Opinion

We have audited the consolidated financial statements of Solid State System Co., Ltd.( "3S") and its subsidiaries (together referred to as the "Company"), which comprise the consolidated statements of financial position as of December 31, 2021 and 2020, the consolidated statements of comprehensive income, changes in equity and cash flows for the years ended December 31, 2021 and 2020, and notes to the consolidated financial statements, including a summary of significant accounting policies.

In our opinion, the accompanying consolidated financial statements present fairly, in all material respects, the consolidated financial position of the Company at of December 31, 2021 and 2020, and its consolidated financial performance and its consolidated cash flows for the years then ended in accordance with the Regulations Governing the Preparation of Financial Reports by Securities Issuers and with the International Financial Reporting Standards ("IFRSs"), International Accounting Standards ("IASs"), Interpretations developed by the International Financial Reporting Interpretations Committee ("IFRIC") or the former Standing Interpretations Committee ("SIC") endorsed and issued into effect by the Financial Supervisory Commission of the Republic of China.

#### **Basis for Opinion**

We conducted our audit in accordance with the Regulations Governing Auditing and Certification of Financial Statements by Certified Public Accountants and the auditing standards generally accepted in the Republic of China. Our responsibilities under those standards are further described in the Auditors' Responsibilities for the Audit of the Consolidated Financial Statements section of our report. We are independent of the Company in accordance with the Certified Public Accountants Code of Professional Ethics in Republic of China ("the Code"), and we have fulfilled our other ethical responsibilities in accordance with the Code. We believe that the audit evidence we have obtained is sufficient and appropriate to provide a basis of our opinion.

## Key Audit Matters

Key audit matters are those matters that, in our professional judgment, were of most significance in our audit of the consolidated financial statements for the year ended December 31, 2021. These matters were addressed in the context of our audit of the consolidated financial statements as a whole, and in forming our opinion thereon, and we do not provide a separate opinion on these matters. Based on our judgment, the key audit matters should be reflected in our report are as follow:

#### 1. Valuation of inventories

Please refer to Note 4(8) "Summary of Significant Accounting Policies -Inventories", Note5(1) "Major Sources of Accounting Judgments, Estimations and Assumptions of Uncertainty—Valuation of inventories", and Note 6(3) "Description of Significant Accounts—Inventories" of the consolidated financial statements.

Description of key audit matters:

The Company's main products included NAND Flash controller IC and Audio IC, wherein its inventories are measured at the lower of cost and net realizable value. Due to the rapid changes in electronic industry, the old models produced by the Company may quickly be replaced by new ones or may fail to meet the market demand resulting in a risk in which the carrying value of inventories may be higher than its net realizable value. The net realizable value of the inventory is mainly determined based on the assumptions of the estimated selling price of the products within a specific time horizon which might be subject to significant fluctuations. Therefore, the valuation of inventories is one of the key audit matters for our audit.

How the matter was addressed in our audit:

Our principal audit procedures included: Obtaining the inventory ageing report and checking the accuracy with the general ledger; testing the accuracy of the ageing of inventory based on the available documents of the last valid transaction. Inspecting the inventory ageing report and analyzing the difference in the inventory aging in comparison to prior periods. Understanding and evaluating the management's judgment on the calculation of the net realizable value, and testing the relevant documents to assess the rationality for ageing inventories under 6 months; as well as challenging the management's assumptions on the completeness of inventory provisions, making an assessment of their adequacy for ageing inventories exceeding 6 months of age and/or obsolescence of inventory, and assessing the reasonableness and accuracy of the provisioning methodology; Testing the appropriateness of the inventory valuation, evaluating the management's calculations for inventory loss with reference to historical trends to ensure their appropriateness and considering the adequacy of the Company's disclosures in the accounts.

### 2. Impairment assessment on non-financial assets

Please refer to Note 4(12) "Summary of Significant Accounting Policies – Impairment of non-financial assets", Note 5(2) "Major Sources of Accounting Judgments, Estimations and Assumptions of Uncertainty – – Impairment Assessment on non-financial assets", and Notes 6(4), (5) and (6) "Description of Significant Accounts – Property, plant and equipment", "Description of Significant Accounts – Right-of-use assets" and "Description of Significant Accounts – Intangible assets", respectively, of the consolidated financial statements.

Description of key audit matters:

The Company has performed poorly in operation in recent years, resulting in a risk in which the impairment loss of non-financial assets and the recoverable amount of assets may become lower than the carrying value of assets. The valuation of the impairment loss of assets that are based on the cash flow in the future is subject to the management' s judgment which has significant uncertainty, and the audit team needs to discuss the matter with the management to evaluate the adequacy of the valuation. Therefore, the impairment assessment on non-financial assets is one of the key audit matters for our audit.

How the matter was addressed in our audit:

Our principal audit procedures included: Assessing the methodology and assumptions used by management to determine whether the assets are impaired. Conducting retrospective testing to compare the historical forecast cash flows with actualities if there is significant difference. Performing sensitivity analysis for the key assumptions which are used in the impairment model with reference to historical forecast cash flows. Consulting with our internal valuation specialist to evaluate the appropriateness of the weighted average cost of capital applied, and obtaining the subsequent financial information to assess the rationality of the evaluation of impairment.

## **Other Matter**

Solid State System Co., Ltd. has additionally prepared its parent-company-only financial statements as of and for the years ended December 31, 2021 and 2020, on which we have issued an unqualified opinion.

# Responsibilities of Management and Those Charged with Governance for the Consolidated Financial Statements

Management is responsible for the preparation and fair presentation of the consolidated financial statements in accordance with the Regulations Governing the Preparation of Financial Reports by Securities Issuers and with the IFRSs, IASs, IFRIC or SIC endorsed and issued into effect by the Financial Supervisory Commission of the Republic of China, and for such internal control as management determines is necessary to enable the preparation of consolidated financial statements that are free from material misstatement, whether due to fraud or error.

In preparing the consolidated financial statements, management is responsible for assessing the Company's ability to continue as a going concern, disclosing, as applicable, matters related to going concern and using the going concern basis of accounting unless management either intends to liquidate the Company or to cease operations, or has no realistic alternative but to do so.

Those charged with governance (including the Audit Committee) are responsible for overseeing the Company's financial reporting process.

### Auditor's Responsibilities for the Audit of the Consolidated Financial Statements

Our objectives are to obtain reasonable assurance about whether the consolidated financial statements as a whole are free from material misstatement, whether due to fraud or error, and to issue an auditor' s report that includes our opinion. Reasonable assurance is a high level of assurance, but is not a guarantee that an audit conducted in accordance with the auditing standards generally accepted in the Republic of China will always detect a material misstatement when it exists. Misstatements can arise from fraud or error and are considered material if, individually or in the aggregate, they could reasonably be expected to influence the economic decisions of users taken on the basis of these consolidated financial statements.

As part of an audit in accordance with auditing standards generally accepted in the Republic of China, we exercise professional judgment and maintain professional skepticism throughout the audit. We also:

- 1. Identify and assess the risks of material misstatement of the consolidated financial statements, whether due to fraud or error, design and perform audit procedures responsive to those risks, and obtain audit evidence that is sufficient and appropriate to provide a basis for our opinion. The risk of not detecting a material misstatement resulting from fraud is higher than for one resulting from error, as fraud may involve collusion, forgery, intentional omissions, misrepresentations, or the override of internal control.
- 2. Obtain an understanding of internal control relevant to the audit in order to design audit procedures that are appropriate in the circumstances, but not for the purpose of expressing an opinion on the effectiveness of the Company' s internal control.
- 3. Evaluate the appropriateness of accounting policies used and the reasonableness of accounting estimates and related disclosures made by management.
- 4. Conclude on the appropriateness of management' s use of the going concern basis of accounting and, based on the audit evidence obtained, whether a material uncertainty exists related to events or conditions that may cast significant doubt on the Company' s ability to continue as a going concern. If we conclude that a material uncertainty exists, we are required to draw attention in our auditors' report to the related disclosures in the consolidated financial statements or, if such disclosures are inadequate, to modify our opinion. Our conclusions are based on the audit evidence obtained up to the date of our auditors' report. However, future events or conditions may cause the Company to cease to continue as a going concern.
- 5. Evaluate the overall presentation, structure and content of the consolidated financial statements, including the disclosures, and whether the consolidated financial statements represent the underlying transactions and events in a manner that achieves fair presentation.

6. Obtain sufficient and appropriate audit evidence regarding the financial information of the entities or business activities within the Company to express an opinion on the consolidated financial statements. We are responsible for the direction, supervision and performance of the Company audit. We remain solely responsible for our audit opinion.

We communicate with those charged with governance regarding, among other matters, the planned scope and timing of the audit and significant audit findings, including any significant deficiencies in internal control that we identify during our audit.

We also provide those charged with governance with a statement that we have complied with relevant ethical requirements regarding independence, and to communicate with them all relationships and other matters that may reasonably be thought to bear on our independence, and where applicable, related safeguards.

From the matters communicated with those charged with governance, we determine those matters that were of most significance in the audit of the consolidated financial statements of the current period and are therefore the key audit matters. We describe these matters in our auditors' report unless law or regulation precludes public disclosure about the matter or when, in extremely rare circumstances, we determine that a matter should not be communicated in our report because the adverse consequences of doing so would reasonably be expected to outweigh the public interest benefits of such communication.

The engagement partners on the audit resulting in this independent auditors' report are Chien-Hui Lu and Wan-Yuan Yu.

KPMG

Taipei, Taiwan (Republic of China) March 3, 2022

#### Notes to Readers

The accompanying consolidated financial statements are intended only to present the consolidated statement of financial position, financial performance and its cash flows in accordance with the accounting principles and practices generally accepted in the Republic of China and not those of any other jurisdictions. The standards, procedures and practices to audit such consolidated financial statements are those generally accepted and applied in the Republic of China.

The independent auditors' report and the accompanying consolidated financial statements are the English translation of the Chinese version prepared and used in the Republic of China. If there is any conflict between, or any difference in the interpretation of the English and Chinese language independent auditors' report and consolidated financial statements, the Chinese version shall prevail.

## (English Translation of Consolidated Financial Statements Originally Issued in Chinese.) Solid State System Co., Ltd. and Subsidiaries Consolidated Balance Sheets December 31, 2021 and 2020 (Expressed in Thousands of New Taiwan Dollars)

	Decembe	December 31, 2021 December 31, 2020				
Assets Amount		nt	%	Amount	%	Liabilities and Equity
Current assets:						Current liabilities:
Cash and cash equivalents (note 6(1))	\$ 1	71,771	22	94,242	17	Short-term borrowings (notes 6(7))
Current contract assets (note 6(14))	-		-	1,413	-	Current contract liabilities (notes 6(14
Accounts receivable, net (note 6(2))		21,643	3	13,937	3	Accounts payable
Accounts receivable from related parties, net (notes 6(2) and 7)		58,774	8	49,117	9	Accrued payroll and bonus
Inventories (note 6(3))	3	34,848	44	191,348	34	Other accrued expenses
Other current assets (note 8)		9,099	1	9,573	1	Current lease liabilities (note 6(8))
	5	96,135	78	359,630	64	Other current liabilities
Non-current assets:						
Property, plant and equipment (note 6(4))	:	84,392	11	95,330	17	Non-current liabilities:
Right-of-use assets (note 6(5))		21,847	3	32,360	6	Deferred tax liabilities (note 6(10))
Intangible assets (note 6(6))		20,287	3	26,437	5	Non-current lease liabilities (note 6(8
Deferred tax assets (note 6(10))		29,860	4	29,860	5	Guarantee deposits received
Refundable deposits (note 8)		7,095	1	8,264	2	
Net defined benefit asset, non-current (note 6(9))		4,205	-	3,545	1	Total liabilities
Other non-current assets		533		1,382		<b>Equity</b> (notes 6(11) and (12)):
	1	68,219	22	197,178	36	Common stock
						Capital surplus
						Accumulated deficits
						Total equity
Fotal assets	\$ 7	64,354	100	556,808	100	Total liabilities and equity

D	ecember 31, 20	)21	December 31, 2020			
	Amount	%	Amount	%		
\$	-	-	34,416	6		
	1,297	-	4,204	1		
	25,800	4	51,241	9		
	17,324	2	17,170	3		
	44,636	6	45,742	8		
	7,150	1	9,069	2		
	8,011	1	6,808	1		
	104,218	14	168,650	30		
	861	-	729	-		
	7,851	1	14,367	3		
	618		927			
	9,330	1	16,023	3		
	113,548	15	184,673	33		
	746,877	98	646,877	116		
	176,995	23	-	-		
	(273,066)	(36)	(274,742)	(49)		
	650,806		372,135	67		
<u>\$</u>	764,354	<u>   100   </u>	556,808			

## (English Translation of Consolidated Financial Statements Originally Issued in Chinese.) Solid State System Co., Ltd. and Subsidiaries

## **Consolidated Statements of Comprehensive Income**

## For the years ended December 31, 2021 and 2020

## (Expressed in Thousands of New Taiwan Dollars, Except for Earnings Per Share)

	For the year ended Decem2021202			ed December 2020	31,
	A	mount	%	Amount	%
<b>Operating revenues</b> (notes 6(14) and 7)	\$	692,352	100	650,504	100
<b>Operating costs</b> (notes 6(3) and 8)		462,864	67	504,388	77
Gross profit		229,488	33	146,116	23
<b>Operating expenses</b> (notes 6(8), 7 and 12):					
Selling		65,500	9	77,008	12
General and administrative		31,670	5	39,198	6
Research and development		135,756	20	170,205	26
Total operating expenses		232,926	34	286,411	44
Net operating loss		(3,438)	(1)	(140,295)	(21)
Non-operating income and expenses (note 6(16)):					
Interest income		232	-	292	-
Other gains and losses		-	-	1,693	-
Other gains and losses		5,807	1	65,511	10
Finance costs (note 6(8))		(1,280)		(904)	
Total non-operating income and expenses		4,759	1	66,592	10
Profit expenses (loss) before tax		1,321	-	(73,703)	(11)
Income tax Profit expenses (note 6(10))		163		4,652	1
Net profit (loss) for the period		1,158		(78,355)	(12)
Other comprehensive income:					
Items that may not be reclassified subsequently to profit or loss					
Remeasurements of defined benefit plans(note6(9))		648	-	2,300	-
Income tax related to components of other comprehensive income that will not be reclassified to profit or loss (note 6(10))		130		460	
Total items that may not be reclassified subsequently to profit or loss		518		1,840	
Other comprehensive income for the period (after tax)		518		1,840	
Total comprehensive income for the period	<u>\$</u>	1,676		(76,515)	(12)
Earnings per share (New Taiwan Dollars) (note 6(13))					
Basic earnings per share	\$		0.02		(1.21)
Diluted earnings per share	<u>\$</u>		0.02		(1.21)

See accompanying notes to consolidated financial statements.

# (English Translation of Consolidated Financial Statements Originally Issued in Chinese.) Solid State System Co., Ltd. and Subsidiaries Consolidated Statements of Changes in Equity For the years ended December 31, 2021 and 2020

(Expressed in Thousands of New Taiwan Dollars)

		ommon stock	Capital surplus	Accumulat ed deficits	Total equity
Balance as of January 1, 2020	\$	808,596	-	(359,946)	448,650
Net loss for the period		-	-	(78,355)	(78,355)
Other comprehensive income for the period	. <u> </u>	-		1,840	1,840
Total comprehensive income for the period			-	(76,515)	(76,515)
Capital reduction to offset accumulated deficits		(161,719)	-	161,719	-
Balance as of December 31, 2020		646,877	-	(274,742)	372,135
Net income for the period		-	-	1,158	1,158
Other comprehensive income for the period			-	518	518
Total comprehensive income for period			-	1,676	1,676
Due to donated assets received		-	868	-	868
Issue of shares		100,000	171,320	-	271,320
Compensation cost of employee subscription for cash capital increase			4,807		4,807
Balance as of December 31, 2021	<u>\$</u>	746,877	176,995	(273,066)	650,806

## (English Translation of Consolidated Financial Statements Originally Issued in Chinese.) Solid State System Co., Ltd. and Subsidiaries

## **Consolidated Statements of Cash Flows**

## For the years ended December 31, 2021 and 2020

## (Expressed in Thousands of New Taiwan Dollars)

	For the year ended December		
	2021	2020	
Cash flows from operating activities:			
Profit (loss) before income tax	\$ 1,321	(73,703)	
Adjustments:			
Adjustments to reconcile profit (loss):			
Depreciation	35,703	40,514	
Amortization	15,335	12,471	
Expected credit loss (gain)	17	(164)	
Interest expense	1,280	904	
Interest income	(232)	(292)	
Compensation cost of employee subscription for cash capital increase	4,807	-	
Gain on disposal of property, plant and equipment	(3,192)	(72,451)	
Property, plant and equipment transferred to expenses	-	10,401	
Provision for inventory devaluation (reversed) loss	(1,197)	62,561	
Others		2,195	
Total adjustments to reconcile profit (loss)	52,521	56,139	
Changes in operating assets and liabilities:			
Changes in operating assets:			
Accounts receivable	(7,723)	8,591	
Accounts receivable from related parties	(9,657)	5,665	
Inventories	(142,303)	(98,731)	
Other operating assets	2,728	4,571	
Total changes in operating assets	(156,955)	(79,904)	
Changes in operating liabilities:		· · · ·	
Accounts payable	(25,441)	34,258	
Other operating liabilities	(1,770)	20,462	
Total changes in operating liabilities	(27,211)	54,720	
Total changes in operating assets and liabilities	(184,166)	(25,184)	
Total adjustments	(131,645)	30,955	
Cash flows used in operations	(130,324)	(42,748)	
Interest received	228	297	
Interest paid	(1,298)	(904)	
Income taxes paid	(1,250) (161)	(4,632)	
Income taxes received	(101)	(4,052)	
Net cash flows used in operating activities	(131,555)	(47,978)	
Cash flows from investing activities:	(151,555)	(+/,)/0)	
Acquisition of property, plant and equipment	(19,108)	(28,469)	
		· · · · · · · · · · · · · · · · · · ·	
Proceeds from disposal of property, plant and equipment Decrease (increase) in refundable deposits	10,271 1,169	138,415 (285)	
Acquisition of intangible assets	(9,185)	(9,041)	
	(16,853)	100,620	
Net cash flows (used in) from investing activities	(10,855)	100,020	
Cash flows from financing activities:	222 212	179.250	
Proceeds from borrowings	333,213	178,359	
Repayments of borrowings	(367,629)	(186,943)	
Decrease in guarantee deposits received	(309)	(123)	
Payment of lease liabilities	(10,658)	(9,266)	
Proceeds from issuing shares	271,320	- (15.052)	
Net cash flows from (used in) financing activities	225,937	(17,973)	
Net increase in cash and cash equivalents for the period	77,529	34,669	
Cash and cash equivalents at beginning of period	94,242	59,573	
Cash and cash equivalents at end of period	<u>\$ 171,771</u>	94,242	

See accompanying notes to consolidated financial statements.

## (English Translation of Consolidated Financial Statements Originally Issued in Chinese.) Solid State System Co., Ltd. and Subsidiaries

## Notes to the Consolidated Financial Statements

#### For the years ended For the years ended December 31, 2021 and 2020

## (Expressed in Thousands of New Taiwan Dollars, Except for Earnings Per Share Information and Unless Otherwise Specified)

#### 1. Company History

Solid State System Co., Ltd. ("3S") was incorporated on November 26, 1998, as a company limited by shares and registered under the Ministry of Economic Affairs of the Republic of China ("R.O.C."). The address of 3S's registered office is 5F-1 No. 22 Tai Yuen Street, Tai Yuen Hi-Tech Industrial Park, Jubei City, Hsinchu 302, Taiwan, R. O. C. 3S's common stocks have been publicly listed on Taipei Exchange since December 24, 2007.

The main activities of 3S and its subsidiaries (hereinafter referred to as "the Company") are the design, research, development, manufacture and sale of integrated circuits (ICs).

#### 2. Approval Date and Procedures of the Consolidated Financial Statements

The consolidated financial statements were reported to the Board of Directors and issue on March 3, 2022.

#### 3. New Standards, Amendments and Interpretations Adopted:

(1) The impact of the International Financial Reporting Standards ("IFRSs") endorsed by the Financial Supervisory Commission, R.O.C. ("FSC") which have already been adopted.

The Company has initially adopted the following new amendments, which do not have a significant impact on its consolidated financial statements, from January 1, 2021:

- Amendments to IFRS 4 "Extension of the Temporary Exemption from Applying IFRS 9"
- Amendments to IFRS 9, IAS39, IFRS7, IFRS 4 and IFRS 16 "Interest Rate Benchmark Reform— Phase 2"
- Amendments to IFRS 16 "Covid-19-Related Rent Concessions beyond June 30, 2021"
- (2) The impact of IFRS issued by the FSC but not yet effective

The Company assesses that the adoption of the following new amendments, effective for annual period beginning on January 1, 2022, would not have a significant impact on its consolidated financial statements:

- Amendments to IAS 16 "Property, Plant and Equipment Proceeds before Intended Use"
- Amendments to IAS 37 "Onerous Contracts–Cost of Fulfilling a Contract"
- Annual Improvements to IFRS Standards 2018–2020
- Amendments to IFRS 3 "Reference to the Conceptual Framework"

# Solid State System Co., Ltd. and Subsidiaries Notes to the Consolidated Financial Statements

(3) The impact of IFRS issued by IASB but not yet endorsed by the FSC

The Company does not expect the following other new and amended standards, which have yet to be endorsed by the FSC, to have a significant impact on its consolidated financial statements:

- Amendments to IFRS 10 and IAS 28 "Sale or Contribution of Assets Between an Investor and Its Associate or Joint Venture"
- IFRS 17 "Insurance Contracts" and amendments to IFRS 17 "Insurance Contracts"
- Amendments to IAS 1 "Classification of Liabilities as Current or Non-current"
- Amendments to IAS 1 "Disclosure of Accounting Policies"
- Amendments to IAS 8 "Definition of Accounting Estimates"
- Amendments to IAS 12 "Deferred Tax related to Assets and Liabilities arising from a Single Transaction"

#### 4. Summary of Significant Accounting Policies

The significant accounting policies applied in the preparation of these consolidated financial statements are summarized as follows. Except for those described individually, the significant accounting policies have been applied consistently to all periods presented in the consolidated financial statements.

(1) Statement of compliance

The consolidated financial statements have been prepared in accordance with the Regulations Governing the Preparation of Financial Reports by Securities Issuers (hereinafter referred to as the "Regulations") and the International Financial Reporting Standards, International Accounting Standards, IFRIC Interpretations, and SIC Interpretations endorsed by the FSC (hereinafter referred to as the "IFRSs endorsed by the FSC").

- (2) Basis of preparation
  - A. Basis of measurement

The consolidated financial statements have been prepared on a historical cost basis except for the following material items in the balance sheet:

- (a) Financial instruments at fair value through profit or loss (FVPTL) are measured at fair value (including derivative financial instruments);
- (b) The net defined benefit assets are measured at fair value of the plan assets, less, the present value of the defined benefit obligation.

# Solid State System Co., Ltd. and Subsidiaries Notes to the Consolidated Financial Statements

B. Functional and presentation currency

The functional currency of each consolidated entity is determined based on the primary economic environment in which it operates. The consolidated financial statements are presented in New Taiwan Dollars ("TWD"), which is the Company's functional currency. All financial information presented in TWD has been rounded to the nearest thousand.

- (3) Basis of consolidation
  - A. Principles of preparation of the consolidated financial statements

The consolidated financial statements comprise 3S and the entities controlled by 3S (its subsidiaries). 3S controls an entity when it is exposed, or has rights, to variable returns from its involvement with the entity and has the ability to affect those returns through its control over the entity.

The financial statements of subsidiaries are included in the consolidated financial statements from the date that control commences until the date that control ceases.

Intra-group balances and transactions, and any unrealized income and expenses arising from intra-group transactions are eliminated in preparing the consolidated financial statements.

The financial statements of subsidiaries have been properly adjusted to bring its accounting policies in line with the accounting policies used by the Company.

B. List of subsidiaries in the consolidated financial statements

			Percentage of own		
Name of			December	December 31,	
investor	Subsidiary	Main activities	31, 2021	2020	
3S	ViCHIP Corporation	Operating electronic components	100%	100%	
	Limited	manufacturing, wholesaling, sales and			
	(ViCHIP)	product design			
		business			

- C. List of subsidiaries which are not included in the consolidated financial statements: None.
- (4) Foreign currencies

Transactions in foreign currencies are translated into the respective functional currencies of the consolidated entities at the exchange rates at the dates of the transactions. At the end of each subsequent reporting period (hereinafter referred to as the reporting date), monetary items denominated in foreign currencies are translated into the functional currencies using the exchange rate at that date.

Non-monetary items denominated in foreign currencies that are measured at fair value are translated into the functional currencies using the exchange rate at the date that the fair value was determined. Non-monetary items denominated in foreign currencies that are measured based on historical cost are translated using the exchange rate at the date of transactions.

## Solid State System Co., Ltd. and Subsidiaries

## Notes to the Consolidated Financial Statements

Exchange differences are generally recognized in profit or loss except for the differences of FVOCI-equity instrument, which are recognized in other comprehensive income.

(5) Classification of current and non-current assets and liabilities

The Company classifies an asset as current when any one of the following requirements is met. Assets that are not classified as current are non-current assets.

- A. It expects to realize the asset, or intends to sell or consume it, in its normal operating cycle;
- B. It holds the asset primarily for the purpose of trading;
- C. It expects to realize the asset within twelve months after the reporting period; or
- D. The asset is cash or cash equivalent unless the asset is restricted from being exchanged or used to settle a liability for at least twelve months after the reporting period.

The Company classifies a liability as current when any one of the following requirements is met. Liabilities that are not classified as current are non-current liabilities.

- A. It expects to settle the liability in its normal operating cycle;
- B. It holds the liability primarily for the purpose of trading;
- C. The liability is due to be settled within twelve months after the reporting period; or
- D. It does not have an unconditional right to defer settlement of the liability for at least twelve months after the reporting period. Terms of a liability that could, at the option of the counterparty, result in its settlement by the issue of equity instruments do not affect its classification.
- (6) Cash and cash equivalents

Cash comprises cash on hand, petty cash and demand deposits. Cash equivalents are short-term, highly liquid investments that are readily convertible to known amounts of cash and which are subject to an insignificant risk of changes in value.

The time deposits, which meet the above definition and are held for the purpose of meeting short-term cash commitments rather than for investment or other purposes are classified as cash equivalents.

(7) Financial instruments

Accounts receivable are initially recognized when they are originated. All other financial assets and financial liabilities are initially recognized when the Company becomes a party to the contractual provisions of the instrument. A financial asset (unless it is an accounts receivable without a significant financing component) or financial liability is initially measured at fair value plus, transaction costs that are directly attributable to its acquisition or issue. Accounts receivables without a significant financing component is initially measured at the transaction price.

# Solid State System Co., Ltd. and Subsidiaries Notes to the Consolidated Financial Statements

#### A. Financial assets

All regular way purchases or sales of financial assets are recognized and derecognized on a trade date basis.

On initial recognition, a financial asset is classified as measured at: amortized cost and FVTPL. Financial assets are not reclassified subsequent to their initial recognition unless the Company changes its business model for managing financial assets, in which case all affected financial assets are reclassified on the first day of the first reporting period following the change in the business model.

(a) Financial assets measured at amortized cost

A financial asset is measured at amortized cost if it meets both of the following conditions and is not designated as at FVTPL:

- it is held within a business model whose objective is to hold assets to collect contractual cash flows; and
- its contractual terms give rise on specified dates to cash flows that are solely payments of principal and interest on the principal amount outstanding.

These assets are subsequently measured at amortized cost, which is the amount at which the financial asset is measured at initial recognition, plus/minus, the cumulative amortization using the effective interest method, adjusted for any loss allowance. Interest income, foreign exchange gains and losses, as well as impairment, are recognized in profit or loss. Any gain or loss on derecognition is recognized in profit or loss.

(b) Financial assets at FVTPL

All financial assets not classified as amortized cost is measured at FVTPL, including derivative financial assets. On initial recognition, the Company may irrevocably designate a financial asset, which meets the requirements to be measured at amortized cost, as at FVTPL if doing so eliminates or significantly reduces an accounting mismatch that would otherwise arise.

These assets are subsequently measured at fair value. Net gains and losses, including any interest or dividend income, are recognized in profit or loss.

(c) Impairment of financial assets

The Company recognizes loss allowances for expected credit losses (ECL) on financial assets measured at amortized cost (including cash and cash equivalents, receivables, other receivables, refundable deposits and other financial assets) and contract assets.

The Company measures loss allowances at an amount equal to lifetime ECL, except for the following which are measured as 12-month ECL:

- debt securities that are determined to have low credit risk at the reporting date ; and
- other debt securities and bank balances for which credit risk (i.e. the risk of default occurring over the expected life of the financial instrument) has not increased significantly since initial recognition.

Loss allowance for accounts receivable and contract assets are always measured at an amount equal to lifetime ECL.

Lifetime ECLs are the ECLs that result from all possible default events over the expected life of a financial instrument.

12-month ECLs are the portion of ECLs that result from default events that are possible within the 12-month after the reporting date (or a shorter period if the expected life of the instrument is less than 12 months).

The maximum period considered when estimating ECLs is the maximum contractual period over which the Company is exposed to credit risk.

When determining whether the credit risk of a financial asset has increased significantly since initial recognition and when estimating ECL, the Company considers reasonable and supportable information that is relevant and available without undue cost or effort. This includes both quantitative and qualitative information and analysis, based on the Company' s historical experience and informed credit assessment as well as forward-looking information.

The Company assumes that the credit risk on a financial asset has increased significantly if it is more than 90 days past due.

The Company considers a financial asset to be in default when the financial asset is more than 180 days past due and the borrower is unlikely to pay its credit obligations to the Company in full.

ECLs are a probability-weighted estimate of credit losses. Credit losses are measured as the present value of all cash shortfalls. The difference between the cash flows due to the Company in accordance with the contract and the cash flows that the Company expects to receive. ECLs are discounted at the effective interest rate of the financial asset.

Loss allowances for financial assets measured at amortized cost are deducted from the gross carrying amount of the assets.

The gross carrying amount of a financial asset is written off either partially or in full to the extent that there is no realistic prospect of recovery. For corporate customers, the Company individually makes an assessment with respect to the timing and amount of write-off based on whether there is a reasonable expectation of recovery. the Company expects no significant recovery from the amount written off. However, financial assets that are written off could still be subject to enforcement activities in order to comply with the Company's procedures for recovery of amounts due.

(d) Derecognition of financial assets

The Company derecognizes a financial asset when the contractual rights to the cash flows from the financial asset expire, or it transfers the rights to receive the contractual cash flows in a transaction in which substantially all of the risks and rewards of ownership of the financial asset are transferred or in which the Company neither transfers nor retains substantially all of the risks and rewards of ownership and it does not retain control of the financial asset.

The Company enters into transactions whereby it transfers assets recognized in its statement of balance sheet, but retains either all or substantially all of the risks and rewards of the transferred assets. In these cases, the transferred assets are not derecognized.

- B. Financial liabilities and equity instruments
  - (a) Classification of debt or equity

Debt and equity instruments issued by the Company are classified as financial liabilities or equity in accordance with the substance of the contractual arrangements and the definitions of a financial liability and an equity instrument.

Equity instruments refer to surplus equities of the assets after the deduction of all the debts for any contracts. Equity instruments issued are recognized as the amount of consideration received, less, the direct cost of issuing.

(b) Financial liabilities

Financial liabilities are classified as measured at amortized cost or FVTPL. A financial liability is classified as at FVTPL if it is classified as held-for-trading, it is a derivative or it is designated as such on initial recognition. Financial liabilities at FVTPL are measured at fair value and net gains and losses, including any interest expense, are recognized in profit or loss.

Other financial liabilities are subsequently measured at amortized cost using the effective interest method. Interest expense and foreign exchange gains and losses are recognized in profit or loss. Any gain or loss on derecognition is also recognized in profit or loss.

(c) Derecognition of financial liabilities

The Company derecognizes a financial liability when its contractual obligation has been discharged or cancelled, or has expired. The Company also derecognizes a financial liability when its terms are modified and the cash flows of the modified liability are substantially different, in which case a new financial liability based on the modified terms is recognized at fair value.

On derecognition of a financial liability, the difference between the carrying amount of a financial liability extinguished and the consideration paid (including any non-cash assets transferred or liabilities assumed) is recognized in profit or loss.

(d) Offsetting of financial assets and liabilities

Financial assets and financial liabilities are offset and the net amount presented in the statement of balance sheet when, and only when, the Company currently has a legally enforceable right to set off the amounts and it intends either to settle them on a net basis or to realize the asset and settle the liability simultaneously.

C. Derivative financial instruments and hedge accounting

The Company holds derivative financial instruments to hedge its foreign currency and interest rate exposures.

Derivatives are initially measured at fair value. Subsequent to initial recognition, derivatives are measured at fair value, and changes therein are generally recognized in profit or loss.

(8) Inventories

Inventories are measured at the lower of cost and net realizable value. The costs of inventories include expenditure incurred in acquiring the inventories, conversion costs, and other costs (weighted-average method) incurred in bringing them to their existing location and condition.

Net realizable value is the estimated selling price in the ordinary course of business, less the estimated costs incurred in acquiring the available-for-sale inventories and selling expenses.

- (9) Property, plant and equipment
  - A. Recognition and measurement

Items of property, plant and equipment are measured at cost less accumulated depreciation and any accumulated impairment losses.

If significant parts of an item of property, plant and equipment have different useful lives, they are accounted for as separate items (major components) of property, plant and equipment.

Any gain or loss on disposal of an item of property, plant and equipment is recognized in profit or loss.

#### B. Subsequent cost

Subsequent expenditure is capitalized only if it is probable that the future economic benefits associated with the expenditure will flow to the Company.

C. Depreciation

Depreciation is calculated on the cost of an asset less its residual value and is recognized in profit or loss on a straight-line basis over the estimated useful lives of each component of an item of property, plant and equipment.

Land is not depreciated.

The estimated useful lives of property, plant and equipment for current and comparative periods are as follows:

- (a) Building: 2 to 10 years
- (c) Office and other equipment: 3 to 10 years

Depreciation methods, useful lives and residual values are reviewed at each reporting date and adjusted if appropriate.

#### (10) Leases

A. Identifying a lease

At inception of a contract, the Company assesses whether a contract is, or contains, a lease. A contract is, or contains, a lease if the contract conveys the right to control the use of an identified asset for a period of time in exchange for consideration. To assess whether a contract conveys the right to control the use of an identified asset, the Company assesses whether:

- the contract involves the use of an identified asset, and the supplier does not have a substantive right to substitute the asset; and
- the Company has the right to obtain substantially all of the economic benefits from use of the asset throughout the period of use; and
- the Company has the right to the direct use of the asset.

At inception or on reassessment of a contract that contains a lease component, the Company allocates the consideration in the contract to each lease component on the basis of their relative stand-alone prices. However, for the leases of land and buildings in which it is a lessee, the Company has elected not to separate these non-lease components, and account for the lease and non-lease components as a single lease component.

#### B. As a lessee

The Company recognizes a right-of-use asset and a lease liability at the lease commencement date. The right-of-use asset is initially measured at cost, which comprises the initial amount of the lease liability adjusted for any lease payments made at, or before, the commencement date, plus any initial direct costs incurred and an estimate of costs to dismantle and remove the underlying asset or to restore the underlying asset or the site on which it is located, less any lease incentives received.

The right-of-use asset is subsequently depreciated using the straight-line method from the commencement date to the earlier of the end of the useful life of the right-of-use asset or the end of the lease term. In addition, the right-of-use asset is periodically reduced by impairment losses, if any, and adjusted for certain remeasurements of the lease liability.

The lease liability is initially measured at the present value of the lease payments that are not paid at the commencement date, discounted using the interest rate implicit in the lease or, if that rate cannot be reliably determined, the Company' s incremental borrowing rate. Generally, the Company uses its incremental borrowing rate as the discount rate.

Lease payments included in the measurement of the lease liability comprise the following:

- fixed payments (including in-substance fixed payments);
- variable lease payments that depend on an index or a rate, initially measured using the index or rate as at the commencement date;
- amounts expected to be payable under a residual value guarantee; and
- payments for purchase or termination options that are reasonably certain to be exercised.

The lease liability is measured at amortized cost using the effective interest method. It is remeasured when:

- there is a change in future lease payments arising from the change in an index or rate; or
- there is a change in the Company's estimate of the amount expected to be payable under a residual value guarantee; or
- there is a change in the assessment regarding the purchase option; or
- there is a change of its assessment on whether it will exercise a purchase, extension or termination option; or
- there are any lease modifications.

When the lease liability is remeasured, other than lease modifications, a corresponding adjustment is made to the carrying amount of the right-of-use asset, or in profit and loss if the carrying amount of the right-of-use asset has been reduced to zero.

When the lease liability is remeasured to reflect the partial or full termination of the lease for lease modifications that decrease the scope of the lease, the Company accounts for the remeasurement of the lease liability by decreasing the carrying amount of the right-of-use asset to reflect the partial or full termination of the lease, and recognize in profit or loss any gain or loss relating to the partial or full termination of the lease.

The Company has elected not to recognize the right-of-use assets and lease liabilities for its parking space and other, which qualifies as short-term assets leases. The Company recognizes the lease payments associated with these leases as an expense on a straight-line basis over the lease term.

For sale and leaseback transactions, the Company applies the requirements for determining when a performance obligation is satisfied in IFRS 15 to determine whether the transfer of an asset is accounted for as a sale of the asset. If the transfer of an asset satisfies the requirement of IFRS 15 to be accounted for as a sale of the asset, the Company derecognizes the transferred asset, then measures the right of use asset arising from the leaseback at the proportion of the previous carrying amount of the asset that relates to the right of use retained. Accordingly, the Company recognizes only the amount of any gain or loss that relates to the rights transferred to the buyer lessor. For leaseback transaction, the Company applies the lessee accounting policy. If the transfer of an asset does not satisfy the requirement of IFRS 15 to be accounted for as a sale of the asset, the Company continues to recognize the transferred asset and recognizes the financial liability equal to the transfer proceeds.

C. As a lessor

When the Company acts as a lessor, it determines at lease commencement whether each lease is a finance lease or an operating lease. To classify each lease, the Company makes an overall assessment of whether the lease transfers to the lessee substantially all of the risks and rewards of ownership incidental to ownership of the underlying asset. If this is the case, then the lease is a finance lease; if not, then the lease is an operating lease. As part of this assessment, the Company considers certain indicators such as whether the lease is for the major part of the economic life of the asset.

If an arrangement contains lease and non-lease components, the Company applies IFRS 15 to allocate the consideration in the contract.

The Company recognize lease payments received under operating leases as income on a straight-line basis over the lease term as rental income.

#### (11) Intangible assets

A. Research and development

Expenditure on research activities is recognized in profit or loss as incurred.

Development expenditure is capitalized only if the expenditure can be measured reliably, the product or process is technically and commercially feasible, future economic benefits are probable and the Company intends to, and has sufficient resources to, complete development and to use or sell the asset. Otherwise, it is recognized in profit or loss as incurred. Subsequent to initial recognition, development expenditure is measured at cost, less accumulated amortization and any accumulated impairment losses.

Other intangible assets that are acquired by the Company and have finite useful lives are measured at cost less accumulated amortization and any accumulated impairment losses.

B. Subsequent expenditure

Subsequent expenditure is capitalized only when it increases the future economic benefits embodied in the specific asset to which it relates.

C. Amortization

Amortization is calculated over the cost of the asset, less its residual value, and is recognized in profit or loss on a straight-line basis over the estimated useful lives of intangible assets from the date that they are available for use.

The estimated useful lives for the current and comparative periods are as follows:

- (a) Software: 1 to 8 years
- (b) Patent and technology fee: 3 to 10 years

Amortization methods, useful lives and residual values are reviewed at each reporting date and adjusted if appropriate.

(12) Impairment of non-financial assets

At each reporting date, the Company reviews the carrying amounts of its non-financial assets (other than inventories, contract assets, and deferred tax assets) to determine whether there is any indication of impairment. If any such indication exists, then the asset's recoverable amount is estimated.

For impairment testing, assets are grouped together into the smallest group of assets that generates cash inflows from continuing use that are largely independent of the cash inflows of other assets or cash-generating units (CGUs). Goodwill arising from a business combination is allocated to CGUs or groups of CGUs that are expected to benefit from the synergies of the combination.

The recoverable amount of an asset or CGU is the greater of its value in use and its fair value less costs to sell. Value in use is based on the estimated future cash flows, discounted to their present value using a pre-tax discount rate that reflects current market assessments of the time value of money and the risks specific to the asset or CGU.

An impairment loss is recognized if the carrying amount of an asset or CGU exceeds its recoverable amount.

For other assets, an impairment loss is reversed only to the extent that the asset's carrying amount does not exceed the carrying amount that would have been determined, net of depreciation or amortization, if no impairment loss had been recognized.

#### (13) Provisions

A provision is recognized if, as a result of a past event, the Company has a present obligation that can be estimated reliably, and it is probable that an outflow of economic benefits will be required to settle the obligation. Provisions are determined by discounting the expected future cash flows at a pre-tax rate that reflects the current market assessments of the time value of money and the risks specific to the liability. The unwinding of the discount is recognized as interest expense.

A provision for warranties is recognized when the underlying products or services are sold, based on historical warranty data and a weighting of all possible outcomes against their associated probabilities.

(14) Revenue from contract with customers

Revenue is measured based on the consideration to which the Company expects to be entitled in exchange for transferring goods or services to a customer. The Company recognizes revenue when it satisfies a performance obligation by transferring control of a good or a service to a customer. The accounting policies for the Company' s main types of revenue are explained below.

A. Sale of goods

The Company's main products included NAND Flash controller IC and Audio IC. The Company recognizes revenue when control of the products has transferred, being when the products are delivered to the customer, the customer has full discretion over the channel and price to sell the products, and there is no unfulfilled obligation that could affect the customer's acceptance of the products. Delivery occurs when the products have been shipped to the specific location, the risks of obsolescence and loss have been transferred to the customer, and either the customer has accepted the products in accordance with the sales contract, the acceptance provisions have lapsed, or the Company has objective evidence that all criteria for acceptance have been satisfied.

B. Rendering of services

Some of the manufacturing and sales contracts of the Company include pre-production activities such as researching, developing, designing and testing of new products. Revenue from providing services is recognized in the accounting period in which the services are rendered. For fixed-price contracts, revenue is recognized based on the actual service provided to the reporting date as a proportion of the total services to be provided. The proportion of services provided is determined based on the actual labor hours spent relative to the total expected labor hours of the transaction.

### Solid State System Co., Ltd. and Subsidiaries

#### Notes to the Consolidated Financial Statements

Estimates of revenues, costs or extent of progress toward completion are revised if circumstances change. Any resulting increases or decreases in estimated revenues or costs are reflected in profit or loss in the period in which the circumstances that give rise to the revision become known by management.

In case of fixed-price contracts, the customer pays the fixed amount based on a payment schedule. If the services rendered by the Company exceed the payment, a contract asset (recorded in other current assets) is recognized. If the payments exceed the services rendered, a contract liability is recognized.

If the contract includes an hourly fee, revenue is recognized in the amount to which the Company has a right to invoice. Customers are invoiced on a monthly basis and consideration is payable when invoiced.

C. Financing components

The Company does not expect to have any contracts where the period between the transfer of the promised goods or services to the customer and payment by the customer exceeds one year. As a consequence, the Company does not adjust any of the transaction prices for the time value of money.

(15) Government grants

The Company recognizes an unconditional government grant related to COVID-19 in profit or loss as other income when the grant becomes receivable.

- (16) Employee benefits
  - A. Defined contribution plans

Obligations for contributions to defined contribution plans are expensed as the related service is provided. Prepaid contributions are recognized as an asset to the extent that a cash refund or a reduction in future payments is available.

B. Defined benefit plans

3S' s net obligation in respect of defined benefit pension plans is calculated separately for each plan by estimating the amount of future benefit that employees have earned in return for their service in the current and prior periods, discounting that amount and deducting the fair value of any plan assets.

The calculation of defined benefit obligations is performed annually by a qualified actuary using the projected unit credit method. When the calculation results in a potential asset for 3S, the recognized asset is limited to the present value of economic benefits available in the form of any future refunds from the plan or reductions in future contributions to the plan. To calculate the present value of economic benefits, consideration is given to any applicable minimum funding requirements.

Remeasurements of the net defined benefit liability, which comprise actuarial gains and losses, the return on plan assets (excluding interest) and the effect of the asset ceiling (if any, excluding interest), are recognized immediately in other comprehensive income, and accumulated in retained earnings within equity. 3S determines the net interest income on the net defined benefit asset for the period by applying the discount rate used to measure the defined benefit obligation at the beginning of the annual period to the defined benefit asset. Net interest expense and other expenses related to defined benefit plans are recognized in profit or loss.

When the benefits of a plan are changed or when a plan is curtailed, the resulting change in benefit that relates to past service or the gain or loss on curtailment is recognized immediately in profit or loss. 3S recognizes gains and losses on the settlement of a defined benefit plan when the settlement occurs.

C. Short-term employee benefits

Short-term employee benefits are expensed as the related service is provided. A liability is recognized for the amount expected to be paid if 3S has a present legal or constructive obligation to pay this amount as a result of past service provided by the employee and the obligation can be estimated reliably.

(17) Share-based payment transactions

The grant-date fair value of equity-settled share-based payment arrangements granted to employees is generally recognized as an expense, with a corresponding increase in equity, over the vesting period of the awards. The amount recognized as an expense is adjusted to reflect the number of awards for which the related service and non-market performance conditions are expected to be met, such that the amount ultimately recognized is based on the number of awards that meet the related service and non-market performance conditions are expected to be met, such that the amount ultimately recognized is based on the number of awards that meet the related service and non-market performance conditions at the vesting date.

For share-based payment awards with non-vesting conditions, the grant-date fair value of the share-based payment is measured to reflect such conditions, and there is no true-up for differences between the expected and the actual outcomes.

The fair value of the amount payable to employees in respect of share appreciation rights, which are settled in cash, is recognized as an expense with a corresponding increase in liabilities, over the period that the employees become unconditionally entitled to payment. The liability is remeasured at each reporting date and at settlement date based on the fair value of the share appreciation rights. Any changes in the liability are recognized in profit or loss.

3S's grant date of a share-based payment award is the date which 3S confirms its employee of the exercise price and number of exercised shares.

(18) Income tax

Income taxes comprise current taxes and deferred taxes. Except for expenses related to business combinations or recognized directly in equity or other comprehensive income, all current and deferred taxes shall be recognized in profit or loss.

Current taxes comprise the expected tax payables or receivables on the taxable profits (losses) for the year and any adjustment to the tax payable or receivable in respect of previous years. The amount of current tax payables or receivables are the best estimate of the tax amount expected to be paid or received that reflects uncertainty related to income taxes, if any. It is measured using tax rates enacted or substantively enacted at the reporting date.

Deferred taxes arise due to temporary differences between the carrying amounts of assets and liabilities for financial reporting purposes and their respective tax bases.

Deferred taxes are measured at tax rates that are expected to be applied to temporary differences when they reserve, using tax rates enacted or substantively enacted at the reporting date.

Deferred tax assets and liabilities may be offset against each other if the following criteria are met:

- A. The entity has the legal right to settle tax assets and liabilities on a net basis; and
- B. the taxing of deferred tax assets and liabilities fulfills one of the scenarios below:
  - (a) Levied by the same taxing authority; or
  - (b) Levied by different taxing authorities, but where each such authority intends to settle tax assets and liabilities (where such amounts are significant) on a net basis every year of the period of expected asset realization or debt liquidation, or where the timing of asset realization and debt liquidation is matched.

Deferred tax assets are recognized for the carry forward of unused tax credits and deductible temporary differences to the extent that it is probable that future taxable profits will be available against which they can be utilized. Deferred tax assets are reviewed at each financial reporting date, and are reduced to the extent that it is no longer probable that the related tax benefits will be realized; such reductions are reversed when the probability of future taxable profits improves.

(19) Earnings per share

3S discloses 3S' s basic and diluted earnings per share attributable to common stockholders of 3S. The calculation of basic earnings per share is based on the profit attributable to the common stockholders of 3S divided by the weighted-average number of common stock outstanding. The calculation of diluted earnings per share is based on the profit attributable to common stockholders of 3S, divided by the weighted-average number of common stock outstanding after adjustment for the effects of all dilutive potential common stock.

(20) Operating segment information

An operating segment is a component of the Company that engages in business activities from which it may earn revenues and incur expenses (including revenues and expenses relating to transactions with other components of the Company). Operating results of the operating segment are regularly reviewed by the Company's chief operating decision maker to make decisions about resources to be allocated to the segment and to assess its performance. Each operating segment consists of standalone financial information.

#### Trotes to the Consolitated I manchar Statements

#### 5. Significant Accounting Assumptions and Judgments, and Major Sources of Estimation Uncertainty

The preparation of the consolidated financial statements in conformity with the Regulations requires management to make judgments, estimations, and assumptions that affect the application of the accounting policies and the reported amount of assets, liabilities, income, and expenses. Actual results may differ from these estimates.

Management continues to monitor the accounting estimations and assumptions. Management recognizes any changes in accounting estimations during the period in which the estimates are revised and in any future periods affected.

The following assumptions and estimated with uncertainties have a significant risk of causing significant adjustments to the carrying amount of assets and liabilities in the next financial year. The relevant information is as follows:

(1) Valuation of inventories

Due to the rapid technological changes, the Company estimates the net realizable value of inventories for obsolescence and unmarketable items at the reporting date, and then writes down the cost of inventories to net realizable value. The net realizable value of the inventory is mainly determined based on the assumptions of future demand within a specific time horizon which might subject to significant fluctuations. Please refer to note 6(3) for further description of the valuation of inventories.

(2) Impairment assessment on non-financial assets

In the process of evaluating the potential assets, the Company is required to make subjective judgments in determining the independent cash flows, useful lives, expected future income and expenses related to the specific asset groups considering of the nature of the industry. Any changes in these estimates based on changed economic conditions or business strategies and could result in significant impairment charges or reversal in future years. Please refer to notes 6(5), (6) and (7) for further description of the impairment assessment on non-financial assets.

#### 6. Explanation of Significant Accounts

(1) Cash and cash equivalents

	Dece	ember 31, 2021	December 31, 2020		
Cash on hand and petty cash	\$	53	129		
Checking and savings accounts		112,018	53,913		
Time deposits		59,700	40,200		
	\$	171,771	94,242		

Please refer to note 6(17) for the disclosure of credit risk and currency risk of the financial assets and liabilities of the Company.

#### (2) Accounts receivable (including receivables from related parties)

	De	ecember 31, 2021	December 31, 2020	January 1, 2020
Accounts receivable (including receivables from related parties)	\$	80,471	63,091	77,347
Less: loss allowance		(54)	(37)	(201)
	<u>\$</u>	80,417	63,054	77,146
Accounts receivable, net	<u>\$</u>	21,643	13,937	22,364
Accounts receivable from related parties, net	t <u>\$</u>	58,774	49,117	54,782

The Company applies the simplified approach to provide for its expected credit losses (ECL), which permit the use of lifetime expected loss provision for all receivables. The ECL on accounts receivable by reference to past default experience of the customers and credit risk characteristics, as well as forward looking information, including macroeconomic and relevant industry information. The expected loss allowance for accounts receivable (including receivables from related parties) was determined as follows:

		<b>December 31, 2021</b>						
	G	ross carrying amount	Weighted-average loss rate	Expected loss allowance				
Not past due	\$	78,256	0.055%	43				
Past due 1~89 days		2,215	0.497%	11				
Total	\$	80,471		54				

	<b>December 31, 2020</b>						
	G	cross carrying amount	Weighted-average loss rate	Expected loss allowance			
Not past due	\$	63,085	0.059%	37			
Past due 1~89 days		6	- %				
Total	<u>\$</u>	63,091		37			

The movement in the allowance for accounts receivable (including receivables from related parties) was as follows:

	For the years ended December 31,			
	2(	)21	2020	
Beginning balance	\$	37	201	
Impairment loss recognized		17	(164)	
Ending balance	<u>\$</u>	54	37	

(3) Inventories

	Dec	December 31, 2021		
Raw materials	\$	2,528	4,302	
Work in process		132,289	139,519	
Finished goods		199,941	47,469	
Merchandise inventory		90	58	
	\$	334,848	191,348	

The details of operating costs were as follows:

	For the years ended December 31,			
		2021	2020	
Cost of goods sold	\$	445,697	434,825	
Technical service cost		14,632	2,447	
Provision for inventory devaluation loss (reversed)		(1,197)	62,561	
Unallocated production overheads		4,831	4,558	
Revenue from sale of scrap		(1,100)	(28)	
Physical inventory losses		1	25	
	<u>\$</u>	462,864	504,388	

#### (4) Property, plant and equipment

				Machinery and	Office and other	
		Land	Buildings	equipment	equipment	Total
Cost:						
Balance as of January 1, 2021	\$	-	-	140,319	35,938	176,257
Additions		-	-	14,917	4,191	19,108
Disposal and write-off		-		(23,991)	(310)	(24,301)
Balance as of December 31, 2021	<u>\$</u>			131,245	39,819	171,064
Balance as of January 1, 2020	\$	34,271	73,851	156,288	17,592	282,002
Additions		-	-	11,633	15,996	27,629
Disposal and write-off		(34,271)	(73,851)	(23,154)	(150)	(131,426)
Reclassification		-		(4,448)	2,500	(1,948)
Balance as of December 31, 2020	<u>\$</u>	-		140,319	35,938	176,257

		Land	Building	Machiner y and equipment	Office and other equipment	Total
Accumulated depreciation:				<u></u>	<u> </u>	
Balance as of January 1, 2021	\$	-	-	65,655	15,272	80,927
Depreciation for the period		-	-	16,857	6,110	22,967
Disposal and write-off		_		(16,912)	(310)	(17,222)
Balance as of December 31, 2021	\$	-		65,600	21,072	86,672
Balance as of January 1, 2020	\$	-	20,703	66,632	8,449	95,784
Depreciation for the period		-	900	22,177	6,973	30,050
Disposal and write-off		-	(21,603)	(23,154)	(150)	(44,907)
Balance as of December 31, 2020	<u>\$</u>	-		65,655	15,272	80,927
Book value:						
Balance as of December 31, 2021	<u>\$</u>	-		65,645	18,747	84,392
Balance as of January 1, 2020	<u>\$</u>	34,271	53,148	89,656	9,143	186,218
Balance as of December 31, 2020	<u>\$</u>			74,664	20,666	95,330

Assets of the Company that have indications of impairment on the reporting date are tested for impairment on the basis of individual assets or their CGUs. According to the test for impairment for 2021 and 2020, the recoverable amount for an asset or a CGU is the higher than its book value. Therefore, the Company did not recognize any impairment loss on property, plant and equipment.

The Company leased buildings as office under sale and leaseback arrangement in June 2020. For the related information, please refer to note 6(8).

#### (5) Right-of-use assets

	Buildings
Cost of right of use assets:	
Balance as of January 1, 2021	\$ 38,698
Additions	2,223
Decreases	(1,167)
Balance as of December 31, 2021	<u>\$ 39,754</u>
Balance as of January 1, 2020	\$ 12,907
Additions	38,698
Decreases	(12,907)
Balance as of December 31, 2020	<u>\$ 38,698</u>

	Buildings
Accumulated Depreciation:	
Balance as of January 1, 2021	\$ 6,338
Depreciation for the period	12,736
Decreases	(1,167)
Balance as of December 31, 2021	<u>\$ 17,907</u>
Balance as of January 1, 2020	\$ 8,781
Depreciation for the period	10,464
Decreases	(12,907)
Balance as of December 31, 2020	<u>\$ 6,338</u>
Book value:	
Balance as of December 31, 2021	<u>\$ 21,847</u>
Balance as of January 1, 2020	4,126
Balance as of December 31, 2020	<u>\$ 32,360</u>

Assets of the Company that have indications of impairment on the reporting date are tested for impairment on the basis of individual assets or their CGUs. According to the test for impairment for 2021 and 2020, the recoverable amount for an asset or a CGU is the higher than its book value. Therefore, the Company did not recognize any impairment loss on right-of-use assets.

#### (6) Intangible assets

		Computer software	Patent and technology license fee	Total
Cost:				
Balance as of January 1, 2021	\$	20,354	33,846	54,200
Additions		7,360	1,825	9,185
Write-off		(2,741)	(960)	(3,701)
Balance as of December 31, 2021	<u>\$</u>	24,973	34,711	<u> </u>
Balance as of January 1, 2020	\$	14,350	34,427	48,777
Additions		6,756	2,285	9,041
Write-off		(752)	(2,619)	(3,371)
Reclassification		-	(247)	(247)
Balance as of December 31, 2020	<u>\$</u>	20,354	33,846	54,200

	Computer software		Patent and technology license fee	Total
Accumulated amortization:				
Balance as of January 1, 2021	\$	12,966	14,797	27,763
Amortization for the period		9,610	5,725	15,335
Write-off		(2,741)	(960)	(3,701)
Balance as of December 31, 2021	<u>\$</u>	19,835	19,562	39,397
Balance as of December 31, 2020	\$	6,306	12,357	18,663
Amortization for the period		7,412	5,059	12,471
Write-off		(752)	(2,619)	(3,371)
Balance as of December 31, 2020	<u>\$</u>	12,966	14,797	27,763
Book value:				
Balance as of December 31, 2021	<u>\$</u>	5,138	15,149	20,287
Balance as of January 1, 2020	<u>\$</u>	8,044	22,070	
Balance as of December 31, 2020	<u>\$</u>	7,388	19,049	26,437

Assets of the Company that have indications of impairment on the reporting date are tested for impairment on the basis of individual assets or their CGUs. According to the test for impairment for 2021 and 2020, the recoverable amount for an asset or a CGU is the higher than its book value. Therefore, the Company did not recognize any impairment loss on intangible assets.

(7) Short-term borrowings

	December 31, 2021	December 31, 2020	
Unsecured bank loans	<u>s                                    </u>	34,416	
Unused credit lines	<u>\$ 110,000</u>	75,930	
Range of interest rates		<u>0.90%~1.37%</u>	

(8) Lease liabilities

The carry amounts of lease liabilities were as follows:

	December 31, 2021	December 31, 2020
Current	<u>\$ 7,1</u>	50 9,069
Non-current	<u>\$ 7,8</u>	51 14,367

For the maturity analysis, please refer to note 6(17) of the financial instruments.

The amounts recognized in profit or loss were as follows:

	For the year ended December 31,		
	20	021	2020
Interest on lease liabilities	\$		207
Expenses relating to short-term leases	<u>\$</u>	5	379

The amounts recognized in the statement of cash flows for the Company was as follows:

	For the years ended December 31,		
	2021		2020
Total cash outflow for leases	\$	10,946	9,852

A. Information of lease

The Company leases buildings and parking space for its office space and staff parking area, with the leases terms that typically run for a period of 1 to 5 years.

B. Sale and leaseback

On June 3, 2020, the Company sold land and buildings and leased the reserved office back for 5 years. The Company has the priority right to lease the buildings at the end of the contract term.

#### (9) Employee benefit

A. Defined benefit plans

The present value of the defined benefit obligation and the fair value of the plan assets of 3S were reconciled as follows:

	December 31, 2021		December 31, 2020	
Present value of the defined benefit obligations	\$	(11,447)	(12,476)	
Fair value of plan assets		15,652	16,021	
Net defined benefit assets	<u>\$</u>	4,205	3,545	

3S makes defined benefit plan contributions to the pension fund account at Bank of Taiwan that provides pensions for employees upon retirement. The plans (covered by the Labor Standards Law) entitle a retired employee to receive an annual payment based on years of service and average salary for the six months prior to retirement.

(a) Composition of plan assets

3S allocates pension funds in accordance with the Regulations for Revenues, Expenditures, Safeguard and Utilization of the Labor Retirement Fund, and such funds are managed by the Bureau of Labor Funds, Ministry of Labor (hereinafter referred to as the Bureau of Labor Funds). Minimum earnings shall be no less than the earnings attainable from two-year time deposits with interest rates offered by local banks.

3S' s Bank of Taiwan labor pension reserve account balance amounted to \$15,652 as of December 31, 2021. For information on the utilization of the labor pension fund assets including the asset allocation and yield of the fund, please refer to the website of the Bureau of Labor Funds.

(b) Movements in present value of the defined benefit obligation

The movements in present value of the defined benefit obligation of 3S for the years ended December 31, 2021 and 2020 were as follows:

	For the years ended Decembe		
	2021		2020
Defined benefit obligation as of January 1	\$	(12,476)	(15,265)
Current service costs and interest		(44)	(106)
Remeasurements of the net defined benefit assets			
<ul> <li>Actuarial loss (gain) arising from changes in financial assumptions</li> </ul>		145	948
- Actuarial losses (gains) arising from experience adjustments		264	804
Benefit paid		664	1,143
Defined benefit obligation as of December 31	<u>\$</u>	(11,447)	(12,476)

(c) Movements in fair value of the defined benefit plan assets

The movements in fair value of the defined benefit plan assets of 3S for the years ended December 31, 2021 and 2020 were as follows:

	For the years ended Dece		
		2021	2020
Fair value of plan assets as of January 1	\$	16,021	16,415
Interest income		56	113
Remeasurements of the net defined benefit assets			
- Return on plan assets (excluding current interest	)	239	548
Benefit paid		(664)	(1,055)
Fair value of plan assets as of December 31	<u>\$</u>	15,652	16,021

(Continued)

(d) Expenses (benefit) recognized in profit or loss

3S' s expenses recognized in profit or losses for the years ended December 31, 2021 and 2020, were as follows:

	For the years end December 31,		
	2	021	2020
Net interest on the net defined benefit assets	\$	(12)	(7)

(e) Remeasurements of the net defined benefit assets recognized in other comprehensive income

3S' s remeasurements of the net defined benefit assets recognized as accumulated in other comprehensive income for the years ended December 31, 2021 and 2020 were as follows:

	For the years end December 31,			
		2021	2020	
Cumulative amount as of January 1	\$	5,128	2,828	
Recognized during the period		648	2,300	
Cumulative amount as of December 31	<u>\$</u>	5,776	5,128	

(f) Actuarial assumptions

The following are 3S' s significant actuarial assumptions of the present value of the defined benefit obligation as of the reporting date:

	December 31, 2021	December 31, 2020
Discount rate	0.4690%	0.3531%
Future salary increases	2.0000%	2.0000%

3S has been approved by the Bureau of Labor Funds to temporarily cease its contribution to the labor fund starting October 2014. Therefore, there were no expected allocation payment to be made by 3S to the defined benefit plans for the one-year period after December 31, 2021.

The weighted-average duration of the defined benefit obligation is 10.9 years.

#### (g) Sensitivity analysis

If there is a change in the actuarial assumptions as of December 31, 2021 and 2020, the impact on the defined benefit obligation would be as follows:

	December 31, 2021			December 31, 2020		
	]	ncrease 0.25%	Decrease 0.25%	Increase 0.25%	Decrease 0.25%	
Discount rate	\$	(304)	315	(353)	366	
Future salary increase rate	<u>\$</u>	306	(297)	356	(345)	

Analysis the affect of change single assumptions base on other assumptions remain unchanged according to the above sensitivity analysis, many changes of assumptions are Interrelated in practice. Sensitivity analysis is used the same methods as calculation of balance sheet net pension.

B. Defined contribution plans

3S allocates 6% of each employee' s monthly wages to the labor pension personal account at the Bureau of Labor Insurance, Ministry of Labor (hereinafter referred to as the Bureau of Labor Insurance) in accordance with the provisions of the Labor Pension Act. Under this defined contribution plan, 3S allocates a fixed amount to the Bureau of Labor Insurance without additional legal or constructive obligations.

3S' s pension costs under the defined contribution method were \$7,205 and \$7,868 and for the years ended December 31, 2021 and 2020, respectively. Payment was made to the Bureau of Labor Insurance.

#### (10) Income tax

A. The amount income tax expense were as follows:

The amount income tax expense for the years ended December 31, 2021 and 2020 were as follows:

	For the years ended December 31		
		2021	2020
Current tax expense	\$	161	4,632
Deferred tax expense			
Origination and reversal of temporary differences		2	20
Income tax expense	<u>\$</u>	163	4,652

#### Solid State System Co., Ltd. and Subsidiaries

#### Notes to the Consolidated Financial Statements

The amount of tax expense recognized in other comprehensive income for the years ended December 31, 2021 and 2020 was as follows:

	For the years ended December 31			
		2021	2020	
Items that will not be reclassified subsequently to profit or loss:	•			
Remeasurements of the defined benefit plans	<u>\$</u>	130		<u>460</u>

The reconciliation of income tax expense and loss before tax for the years ended December 31, 2021 and 2020, is as follows:

	For	For the years ended December 31,		
		2021	2020	
Loss (Income) before tax	\$	1,321	(73,703)	
Income tax using the 3S' s domestic tax rate		264	(14,741)	
Recognized domestic investment losses under the equity methods		16	60	
Tax-exempt income		-	(16,533)	
Changes in unrecognized tax losses		4,001	28,493	
Change in unrecognized deductible temporary differences		(4,262)	2,801	
Non-deductible expenses		(16)	(60)	
Land value increment tax		-	2,978	
Overseas withholding tax		160	1,654	
	<u>\$</u>	163 _	4,652	

#### B. Deferred income tax assets and liabilities

(a) Deferred tax assets have not been recognized in respect of the following items:

	December 31, 2021		December 31, 2020
Tax effect of deductible Temporary Differences	\$	63	4,325
Tax losses		180,560	215,194
	<u>\$</u>	180,623	219,519

According to the R.O.C. Income Tax Act, the previous 10 years' losses of the Company and its domestic subsidiaries as assessed by the tax authorities can offset the current year's net income for income tax purposes.

# Solid State System Co., Ltd. and Subsidiaries

#### Notes to the Consolidated Financial Statements

The deferred tax assets have not been recognized in respect of these items because it is not probable that future taxable profit will be available against which the Company can utilize the benefits there from.

As of December 31, 2021, the unused operating loss carry forwards were as described below:

Unused operating loss					
Year loss occurred 2012 (assessed)	<u>Carry forwards</u> \$ 119,127	Expiration year 2022			
2013 (assessed)	62,056	2023			
2014 (assessed)	125,017	2024			
2015 (assessed)	195,333	2025			
2016 (assessed)	37,418	2026			
2017 (assessed)	70,744	2027			
2018 (assessed)	22,817	2028			
2019 (assessed)	111,742	2029			
2020 (filed)	138,546	2030			
2021 (estimated)	20,002	2031			
<u>\$ 902,802</u>					

(b) Recognized deferred tax assets and liabilities

Changes in the amount of deferred tax assets and liabilities for the years ended December 31, 2021 and 2020 were as follows:

Deferred tax assets:

	Ja	nuary 1, 2020	Recognized in profit or loss	Recognized in other comprehen -sive income	December 31, 2020	Recognized in profit or loss	Recognized in other comprehen -sive income	December 31, 2021
Provision for inventory devaluation								
loss	\$	29,823	-	-	29,823	-	-	29,823
Others		37			37			37
	<u>\$</u>	29,860			29,860			29,860

Deferred tax liabilities:

	January 1, 2020	Recognized in profit or loss	Recognized in other comprehen -sive income	December 31, 2020	Recognized in profit or loss	Recognized in other comprehen -sive income	December 31, 2021
Defined benefit plans	<u>\$ 249</u>	20	460	729	2	130	861

B. 3S ' s income tax returns had been assessed by the tax authorities through 2019.

#### (11) Capital and other equity interest

In order to improve the financial structure of 3S, a resolution was passed during the stockholders' meeting held on June 18, 2020 for the capital reduction of \$161,719 to compensate the deficit, after considering the private placement of common stocks in 2008 and 2013, the capital reduction ratio is 20%. The remaining balance after the reduction amounted to \$646,877. The capital reduction has been approved by the FSC on the July 20,2020, and the date of capital reduction set on July 21, 2020. All related registration procedures had already been completed.

A resolution was approved during the meeting of Board of Directors held on August 18, 2021, for the issuance of 10,000 new shares for cash, and with par value of \$10 (dollars) per share, amounting to \$100,000. 3S has received approval from the FSC No. 110358456 for capital increase on November 23, 2021. The relevant registration procedures had already been completed. In addition, 3S recognized the compensation cost of this cash capital increase reserved for employees to subscribe for shares amounting to \$4,807.

As of December 31, 2021 and 2020, the authorized capital are both \$1,200,000 according to the 3S' s articles of Incorporation (Among the authorized capital, the \$100,000 thousand dollars is used for the issuance of employee stock option certificates), The paid-in capital amounted to \$746,877 and \$646,877 thousand dollars, respectively, and with par value of \$10 per share.

3S' s outstanding capital reconciliation (expressed in thousands of stocks):

	Common stocks			
	For the year ended			
	December 31,			
	2021	2020		
Number of outstanding capitals on January 1	64,688	80,860		
Add: capital increase	10,000	-		
Deduct: capital reduction to offset accumulated deficits		(16,172)		
Number of outstanding capitals on December 31	74,688	64,688		

#### A. Common stock

(a) First private placement of common stock in 2008

In order to appeal to strategic investors for the purpose of strengthening 3S' s stockholder structure and improving competitiveness, on August 8, 2008, based on the resolution of a special stockholders' meeting, the Board of Directors approved the proposal to raise \$100,205 through private placement of 5,726 thousand common stock at a premium price of \$17.5 dollars per share. The premium amounted to \$42,945 and was recognized as capital surplus—additional paid-in capital. The effective date of the capital increase was August 25, 2008, and the required registration process was completed on September 8, 2008.

(b) First private placement of common stock in 2013

In order to appeal to strategic investors for the purpose of strengthening 3S' s stockholder structure and improving competitiveness, on June 4, 2013, based on the resolution of a special stockholders' meeting, the Board of Directors approved the proposal, to raise \$144,000 through private placement of 7,500 thousand common stock at a premium price of \$19.2 dollars per share on November 13, 2013. The premium amounted to \$69,000 and was recognized as capital surplus—additional paid-in capital. The effective date of the capital increase was November 27, 2013, and the required registration process was completed on December 25, 2013.

Except for the restriction on trading as required by the Securities and Exchange Act and the requirement for a public offering could only be made three years after the issuance date whenever 3S meets the profitability requirement announced by the Taipei Exchange in Taiwan, the rights and obligations of participants in this private placement are identical to those of holders of current outstanding common stock. As of the report date, the abovementioned restriction had not yet been lifted.

#### B. Capital surplus

3S' s capital surplus was as follows:

	Dec	ember 31, 2021	December 31, 2020
Donation from shareholders	\$	868	-
Issue of shares		171,320	-
Compensation cost of employee stock options at cash capital increase		4,807	
	<u>\$</u>	176,995	

According to the R.O.C. Company Act, capital surplus can only be used to offset a deficit, and only the realized capital surplus can be used to increase the common stock or be distributed as cash dividends. The aforementioned realized capital surplus includes capital surplus resulting from premium on issuance of capital stock and earnings from donated assets received. According to the Regulations Governing the Offering and Issuance of Securities by Securities Issuers, capital increases by transferring capital surplus in excess of par value should not exceed 10% of the total common stock outstanding

- C. Retained earnings
  - (a) Legal reserve

When a company incurs no loss, it may distribute the amount of the legal reserve that exceeds 25% of issued common stock either by capitalizing its legal reserve and distributing the new shares as stock dividend to its original stockholders in proportion to the number of shares held by each of them or by distributing a cash dividend.

(b) Special reserve

In accordance with Ruling No. 1010012865 issued by the FSC on April 6, 2012, a portion of current period earnings and undistributed prior period earnings shall be reclassified as a special earnings reserve during earnings distribution. The amount to be reclassified should equal the current period total net reduction of other stockholders' equity. Similarly, a portion of undistributed prior-period earnings shall be reclassified as a special earnings reserve (which does not qualify for earnings distribution) to account for cumulative changes to other stockholders' equity pertaining to prior periods. Amounts of subsequent reversals pertaining to the net reduction of other stockholders' equity shall qualify for additional distributions.

(c) Distribution of earnings/deficit compensation

3S' s articles of incorporation require that after-tax earnings shall first be offset against any deficit, and 10% of the remaining balance shall be set aside as legal reserve. The appropriation for legal reserve is discontinued when the balance of the legal reserve equals the total authorized capital. Special reserve may be appropriated for operations or to meet regulations. The remaining earnings, if any, may be appropriated according to the proposal presented in the annual stockholders' meeting by the Board of Directors.

In consideration of financial planning, distribution of profits shall be appropriated by means of stock dividends or cash dividends, or both. The cash dividends should not be lower than 10% of the total dividends.

The deficit compensation for 2020 and 2019 which were approved during the stockholders' meeting held on July 8, 2021 and June 18, 2020, respectively, were consistent with those of the resolution approved by the Board of Directors.

The information is available at the Market Observation Post System website.

The deficit compensation for 2021 was presented for a resolution in the Board of Directors' meeting on March 3, 2022, which are then to be approved in annual stockholders' meeting. The information will be available on the Market Observation Post System website.

#### (12) Share-based payment

Capital increase reserved for employees

The issuance of the capital increase reserved for employee subscription was approved by the Board of Directors on August 18, 2021, and reserved 907 thousand shares as employee subscriptions in accordance with the R.O.C Company Act. If employees are undersubscribed or give up subscription, the shares of 3S shall be authorized by the Board of Directors to negotiate with specific persons to subscribe for them.

3S used the European Option pricing model in measuring the fair value of the share-based payment at the grant date. The measurement inputs were as follows:

	2021 Cash capital increase reserve for employee subscription		
Fair value at grant date	\$	5.30	
Share price at grant date	\$	32.50	
Exercise price	\$	27.20	
Expected volatility (%)		44.694%	
Expected life (Date)		3	
Expected dividend		- %	
Risk-free interest rate (%)		0.629%	

Expected volatility is based on the weighted average of historical volatility, and it is considered when there is additional market information about the volatility. 3S determined the expected dividends and risk-free rate during the life of the option. These rates are determined based on government bonds, and they are in accordance with the regulations.

3S incurred the compensation cost for cash capital increase reserved for employee's subscription right amounting to \$4,807 for the year ended December 31, 2021.

#### (13) Earnings per share

	For the years ended December 31,			
		2021	2020	
Basic and diluted earnings per share:				
Net income (loss) attributable to 3S' s				
stockholders	\$	1,158	(78,355)	
Weighted average common stocks outstanding				
(thousand shares)		65,729	64,688	
Basic and diluted EPS (TWD)	\$	0.02	(1.21)	

There were no dilutive potential ordinary shares for the years ended December 31, 2021 and 2020.

#### (14) Revenue from contracts with customers

#### A. Disaggregation of revenue

	For the years ended December 31,			
		2021	2020	
Primary geographical markets				
America	\$	266,207	277,783	
China		152,731	138,692	
Taiwan		152,525	118,993	
North-east Asia		109,683	94,257	
Others		11,206	20,779	
	\$	692,352	650,504	
Major products				
Revenue from IC	\$	648,546	600,346	
Technical Service Income		43,806	50,158	
	<u>\$</u>	692,352	650,504	

B. Contract balances

	December 31, 2021		December 31, 2020	January 1, 2020
Contract asset:				
Contract asset-service income	<u>\$</u>		1,413	4,347
Contract liabilities:				
Contract liabilities advance receipts	<u>\$</u>	1,297	4,204	1,174

For details on notes and accounts receivable and loss allowance, please refer to note 6(2). The change in the balance of contract assets and contract liabilities is the difference between the time frame in the performance obligation to be satisfied and the payment to be received.

(Continued)

#### Solid State System Co., Ltd. and Subsidiaries

#### Notes to the Consolidated Financial Statements

The amounts of revenue recognized for the years ended December 31, 2021 and 2020 that were included in the contract liability balance at the beginning of the period were \$3,400 and \$58, respectively.

#### (15) Compensation of employees and directors

According to 3S' s articles of incorporation, 3S' s annual net income before tax, after offsetting any accumulated deficit, no less than 10% of the remainder shall be appropriated as employee compensation, and no more than 2% of the remainder shall be appropriated as compensation to directors. The compensation of employee in the form of stock bonuses may also apply to employees of the affiliated companies. The Board of Directors is authorized to set out related terms and conditions. The remuneration to independent directors of 3S are distributed on a monthly fixed term and excluded from the above-mentioned distribution.

For the years ended December 31, 2021, the employees' and directors' remuneration that were estimated, based on the net income before tax, after offsetting the employees' and directors' remuneration and the accumulated deficit, then the remainder was multiplied by the percentage in accordance with the 3S' s Articles of Incorporation. Because there is no remaining amount after offsetting accumulated deficit, there is no remainder shall be appropriated as employees' and directors' remuneration.

Because 3S incurred a net loss for the years ended December 31, 2020, compensation to employees and directors were not accrued. If there are any subsequent adjustments to the actual compensation amounts after the annual stockholders' meeting, the adjustment will be regarded as changes in accounting estimates and will be reflected in profit or loss in the following year.

For related information about the 3S' s compensation to employees and directors will be available at the Market Observation Post System website.

#### (16) Non-operating income and expenses

A. Interest income

	For the years ended December 31				
	2	021	2020		
Interest income from bank deposits	\$	179	219		
Other interest income		53	73		
	<u>\$</u>	232	292		
B. Other income					

	For the years end	ded December 31,
	2021	2020
Rental income	<u>s                                    </u>	1,693

(Continued)

C. Other gains and losses

	For the years ended December 31,			
	_	2021	2020	
Gain on disposals of property, plant and equipment	\$	3,192	72,451	
Loss on sale-leasebacks		-	(10,401)	
Foreign exchange (losses) gains, net		(13)	(3,881)	
Government grants		19	10,219	
Others		2,609	(2,877)	
	\$	5,807	65,511	

D. Finance costs

	For the years ended December 31,			
		2021	2020	
Interest expense-short-term borrowings and other	\$	997	697	
Interest expense – lease liabilities		283	207	
	\$	1.280	904	

#### (17) Financial instruments

A. Credit risk

The carrying amount of financial assets and contract assets represents the maximum amount exposed to cred risk.

The Company's potential credit risk is derived primarily from cash and cash equivalents and receivable (including accounts receivable and receivables from related parties). The Company maintains its cash and cash equivalents in various creditworthy financial institutions. The Company monitors its exposure with these financial institutions; therefore, the Company believes that there is no concentration of credit risk in regard to cash and cash equivalents.

The Company's sales to individual clients constituting over 10% of total sales revenue for the years ended December 31, 2021 and 2020, were 74% and 72%, respectively, of the total sales revenues. To reduce the concentration of credit risk, the Company continuously evaluates the credit status of its customers and the collectability of accounts receivable, and provides for its ECL. It is management's belief that such concentration of credit risk is under control. For the details of aging and ECL, please refer to note 6(2).

No impairment loss was recognized for the years ended December 31, 2021 and 2020. All of these financial assets are considered to have low risk and thus, the impairment provision recognized during the period was limited to 12 months excepted losses. Regarding how the financial instruments are considered to have low credit risk, please refer to note 4(7).

#### B. Liquidity risk

The following are the contractual maturities of financial liabilities (including estimated interest expense):

		arrying mount	Contractual cash flows	Within 1 years	1~5 years
December 31, 2021					
Non-derivative financial liabilities					
Accounts payable	\$	25,800	25,800	25,800	-
Accrued payroll and bonus		17,324	17,324	17,324	-
Other accrued expenses		44,636	44,636	44,636	-
Lease liabilities (included in current and non-current)		15,001	15,286	7,297	7,989
Guarantee deposits received		618	618		618
	<u>\$</u>	103,379	103,664	95,057	8,607
December 31, 2020					
Non-derivative financial liabilities					
Short-term borrowings	\$	34,416	34,509	34,509	-
Accounts payable		51,241	51,241	51,241	-
Accrued payroll and bonus		17,170	17,170	17,170	-
Other accrued expenses		45,742	45,742	45,742	-
Lease liabilities (included in current and non-current)		23,436	23,985	9,334	14,651
Guarantee deposits received		927	927	-	927
	<u>\$</u>	172,932	173,574	157,996	15,578

The Company does not expect that the cash flows included in the maturity analysis could occur significantly earlier or at significantly different amounts.

#### C. Currency risk

(a) Exposure to currency risk

The Company's financial assets and liabilities exposed to exchange rate risk were as follows:

	Dec	ember 31, 202	1	December 31, 2020			
	Foreign currency	Exchange rate	TWD	Foreign currency	Exchange rate	TWD	
Financial assets							
Monetary items							
USD	\$ 3,119	27.66	86,272	2,909	28.48	82,848	

		December 31, 2021			December 31, 2020			
		reign rency	Exchange rate	TWD	Foreign currency	Exchange rate	TWD	
Financial liabi	lities							
Monetary ite	ems							
USD	\$	974	27.66	26,941	2,979	28.48	84,842	

#### (b) Sensitivity analysis

The Company's exposure to foreign currency risk arises from the translation of the foreign currency exchange gains and losses on cash and cash equivalents, receivable (including receivables from related parties), accounts payable and other payables accounts that are denominated in foreign currency.

A 1% depreciation or appreciation of the TWD against the USD as of December 31, 2021 and 2020, would have decreased or increased the net loss by \$475 and \$16, respectively. This analysis is based on foreign currency exchange rate variances that the Company considered to be reasonably possible at the reporting date. The analysis assumes that all other variables remain constant.

The Company's realized and unrealized foreign exchange gains (losses) on the foreign currency monetary items using the functional currency were as follows:

	202	21	2020			
	Foreign		Foreign			
	exchange		exchange			
	gains (losses)	Average rate	gains (losses)	Average rate		
USD	<u>\$ (13)</u>		(3,881)			

- D. Fair value of financial instruments
  - (a) Categories of financial instruments and fair value

The Company's carrying amount and the fair value of financial assets and liabilities (including information for fair value hierarchy, excluding financial instruments whose fair values approximate the carrying amounts and lease liabilities) were as follows:

	<b>December 31, 2021</b>					
	C	arrying				
	A	Amount	Level 1	Level 2	Level 3	Total
Financial assets measured at amortized cost						
Cash and cash equivalents	\$	171,771	-	-	-	-
Accounts receivable (including receivables from related						
parties)		80,417	-	-	-	-
Refundable deposits		7,095	-			
	<u>\$</u>	259,283				
						(a

(Continued)

	December 31, 2021					
	С	arrying				
	1	Amount	Level 1	Level 2	Level 3	Total
Financial liabilities measured at amortized cost						
Accounts payable	\$	25,800	-	-	-	-
Accrued payroll and bonus		17,324	-	-	-	-
Other accrued expenses		44,636	-	-	-	-
Lease libilities (included in current and non-current)		15,001	-	-	-	-
Guarantee deposits received		618	-			
	<u>\$</u>	103,379				
			De	cember 31, 20	20	
	C	arrying		Fair	value	
	A	mount	Level 1	Level 2	Level 3	Total
Financial assets measured at						

Financial assets measured at amortized cost						
Cash and cash equivalents	\$	94,242	-	-	-	-
Accounts receivable (including receivables from related						
parties)		63,054	-	-	-	-
Refundable deposits		8,264				
	\$	165,560				
Financial liabilities measured at amortized cost						
Short-term borrowings	\$	34,416	-	-	-	-
Accounts payable		51,241	-	-	-	-
Accrued payroll and bonus		17,170	-	-	-	-
Other accrued expenses		45,742	-	-	-	-
Lease liabilities (included in						
current and non-current)		23,436	-	-	-	-
Guarantee deposits received		927				
	<u>\$</u>	172,932				

(b) Valuation techniques for financial instruments not measured at fair value

Fair value measurement for financial assets and liabilities measured at amortized cost will be based on the latest quoted price and agreed-upon price if these prices are available in the active markets. When market value is unavailable, the fair value of financial liabilities is evaluated based on the discounted cash flow of the financial assets and liabilities.

Due to the refundable deposits and guarantee deposits received that do not have explicit expiration dates, their fair value is evaluated based on their carrying amounts.

#### (18) Financial risk management

#### A. Overview

The Company is exposed to the following risks due to usage of financial instruments:

- (a) Credit risk
- (b) Liquidity risk
- (c) Market risk

This note presents information about the Company's exposure to each of the above risks, the Company's objectives, policies, and processes for measuring and managing risk, and the Company's management of capital. Further quantitative disclosures are included throughout these consolidated financial statements.

B. Objectives and policies for managing risk

The core business departments are responsible for the management of operational risk. The Company has established appropriate procedures based on the nature of business. Before entering into transactions involving risk, the approval policy must be carried out based on related procedures. Significant contracts are approved by the general counsel, and the potential risks of operations are assessed by the Internal Audit Office as a reference for drafting its annual audit plan.

The Company regularly monitors risks faced by the Company in accordance with the Company' s risk management policies and procedures to reflect changes in market conditions and the Company' s activities. There are three monitoring mechanisms:

- (a) The department or employee responsible establishes a risk management mechanism that can effectively recognize, evaluate, supervise and control risk.
- (b) In addition to the risks approved by the related department or team, the general counsel assists the president to seek improvements of laws and risks.
- (c) The Internal Audit Office monitors risk, as overseen by the directors.
- C. Credit risk

The credit risk information on cash and cash equivalents and receivables is disclosed in Note 6(17). According to the Company' s policy, the Company could only provide financial guarantees for the entities in which it has business relationship with and demand short-term financing support from the Company. As of December 31, 2021 and 2020, the Company did not provide any financial guarantees for any such entities.

#### D. Liquidity risk

Liquidity risk is the risk that the Company will encounter difficulty in meeting the obligations associated with its financial liabilities that are settled by delivering cash or another financial asset. The Company's approach to managing liquidity is to ensure, as far as possible, that it always has sufficient liquidity to meet its liabilities when due, under both normal and stressed conditions, without incurring unacceptable losses or risking damage to the Company's reputation.

Liquidity risk of the Company is monitored through its corporate treasury department which tracks the development of the actual cash flow position for the Company and uses input from a number of sources in order to forecast the overall liquidity position both on a short- and long-term basis. Corporate treasury invests surplus cash in money market deposits and short-term investments with appropriate maturities to ensure sufficient liquidity is available to meet liabilities when due. The Company manages sufficient cash and cash equivalents so as to cope with its operations and mitigate the effects of fluctuations in cash flows. As of December 31, 2021, the Company has unused short-term bank facilities of \$110,000.

#### E. Market risk

Market risk is the risk that changes in market prices, such as foreign exchange rates, will affect the Company' s income or the value of its holdings of financial instruments. The objective of market risk management is to manage and control market risk exposures within acceptable parameters, while optimizing the return.

The Company buys and sells derivatives, and also incurs financial liabilities, in order to manage market risks. All such transactions are carried out within the guidelines set by the Board of Directors and are subject to the monitor from internal audit office. Generally the Company seeks to apply hedge accounting in order to manage volatility in profit or loss.

The Company is exposed to currency risks on foreign currency denominated financial assets and liabilities arising from its operating, financing and investing activities.

The Company is exposed to currency risk on sales, purchases and borrowings that are denominated in a currency other than the respective functional currencies of the Company's entities, primarily the TWD. The currencies used in these transactions are denominated in TWD, USD, and JPY.

In respect of the valuation of other monetary assets and liabilities denominated in foreign currencies, the Company hedges 50 percent of its net exposure (net cash flows) expected in three months, subject to the situation of which the rate may be adjusted to an acceptable level by buying or selling foreign currencies at spot rates, when there is necessary to address short-term imbalances. The Company uses forward exchange contracts to hedge, with a maturity of less than three months from the reporting date, and therefore, hedge accounting is not applied in these circumstances.

#### (19) Capital management

The board's policy is to maintain a strong capital base so as to maintain investor, creditor and market confidence and to sustain future development of the business. Capital consists of common stock, capital surplus, retained earnings, and non-controlling interests of the Company. The Board of Directors monitors the return on capital as well as the level of dividends to common stockholders.

The Company's approach to capital management during the year ended December 31, 2021, was the same as that in 2020.

	December 31, 2021		December 31, 2020	
Total liabilities	\$	113,548	184,673	
Total equity	<u>\$</u>	650,806	372,135	
Debt-to-capital ratio		17.45%	49.63%	

As of December 31, 2021, the debt-to-adjusted-capital ratio had decreased due to the new issue of common shares in 2021.

#### (20) Financing activities not affecting current cash flow

Reconciliation of liabilities arising from financing activities were as follows:

		ort-term rowings	Lease liabilities	Guarantee deposits received	Total liabilities from financing activities
Balance as of January 1, 2021	\$	34,416	23,436	927	58,779
Cash flows:					
Proceeds from borrowings		333,213	-	-	333,213
Repayments of borrowings		(367,629)	-	-	(367,629)
Payment of lease liabilities		-	(10,658)	-	(10,658)
Interest paid		-	(283)	-	(283)
Decrease in guarantee deposits received Non-cash flow:		-	-	(309)	(309)
			2 2 2 2		2 2 2 2
Increase in lease liabilities		-	2,223	-	2,223
Interest expense		-	283		283
Balance as of December 31, 2021	<u>\$</u>	-	15,001	<u> </u>	15,619

	Short-term borrowings	Lease liabilities	Guarantee deposits received	Total liabilities from financing activities
Balance as of January 1, 2020	\$ 43,000	4,158	1,050	48,208
Cash flows:				
Proceeds from borrowings	178,359	-	-	178,359
Repayments of borrowings	(186,943)	-	-	(186,943)
Payment of lease liabilities	-	(9,266)	-	(9,266)
Interest paid	-	(207)	-	(207)
Increase in guarantee deposits received Non-cash flow:	-	-	(123)	(123)
Increase in lease liabilities	-	28,544	-	28,544
Interest expense		207		207
Balance as of December 31, 2020	<u>\$ 34,416</u>	23,436	<u>927</u>	58,779

#### 7. Related-Party Transactions

(1) Names and relationship with related parties

The followings are entities that have had transactions with related party during the periods covered in the consolidated financial statements.

Name of related parties	<b>Relationship with the Company</b>
Kingston Digital International Ltd (KDIL)	The subsidiary of Kingston Technology Company
KIOXIA Corporation (KIC)	A member of the board of 3S

#### (2) Significant transactions with related parties

A. Sales and service revenue from related parties

	For the year Decembe	
<b>Related Party Category</b>	 2021	2020
Other related-parties:		
KDIL	\$ 266,021	258,980
KIC	 99,926	93,624
	\$ 365,947	352,681

#### Solid State System Co., Ltd. and Subsidiaries

#### Notes to the Consolidated Financial Statements

The collection terms for sales to related parties will be 30 to 45 days or after the month-end; the prices of products sold to related parties were determined by the product specifications and the situation regarding market supply and demand, and there was no obvious difference from those with non-related parties.

B. Accounts receivable from related parties

<b>Related Party Category</b>	Dec	December 31, 2021	
Other related-parties:			
KDIL	\$	40,911	38,067
TMC		17,863	11,050
	<u>\$</u>	58,774	49,117

#### (3) Transactions with key management personnel

Key management personnel compensation comprised:

	For the years ended December 31,		
	_	2021	2020
Short-term employee benefits	\$	5,655	10,847
Post-employment benefits		324	324
Share-based payment		1,431	-
	<u>\$</u>	7,410	11,171

#### 8. Pledged Assets

The carrying values of the the Company's pledged assets are as follows:

Assets	Purpose of Pledged	De	ecember 31, 2021	December 31, 2020
Time deposits (recorded in other current	Customs duty guarantee			
financial assets)		\$	900	300
Refundable deposits	Warranty guarantee		4,336	5,500
		<u>\$</u>	5,236	5,800

#### 9. Commitments and Contingencies

Except for notes 6(8) of the consolidated financial statements, 3S has obtained licenses to use other companies' technology, which requires a monthly royalty payment based on its sales volume. 3S must also guarantee the minimum production capacity required by some outsourcing factories.

#### 10. Losses Due to Major Disasters: None.

# Solid State System Co., Ltd. and Subsidiaries

#### Notes to the Consolidated Financial Statements

#### 11. Subsequent Events: None.

#### 12. Others

A summary of current-period employee benefits, depreciation, and amortization, by function, is as follows:

By function	2021			2020		
	Classified	Classified		Classified	Classified	
	as	as	Total	as	as	Total
By item	Operating Costs	Operating Expenses		Operating Costs	Operating Expenses	
Employee benefits	COStS	Expenses		Costs	Expenses	
Salary	17,127	127,237	144,364	6,726	162,936	169,662
Labor and health insurance	290	11,448	11,738	195	12,166	12,361
Pension	148	7,045	7,193	96	7,765	7,861
Others	561	5,854	6,415	276	6,480	6,756
Depreciation	14,585	21,118	35,703	18,304	22,210	40,514
Amortization	-	15,335	15,335	-	12,471	12,471

#### 13. Segment Information

(1) General information and segment information

The Company is a single reportable segment. The Company is mainly engaged in the research, development, manufacture and sale of integrated circuits (ICs). The operating segment information is consistent with the consolidated financial statements. Please refer to the consolidated statements of comprehensive income for net revenues from external customers and segment profit or loss, and refer to the consolidated balance sheets for segment assets.

(2) Products and services information

Please refer to note 6(14) on information regarding products and services for the years ended December 31, 2021 and 2020.

(3) Geographic information

In presenting information on the basis of geography, segment revenue is based on the geographical location of customers, and segment assets are based on the geographical location of the assets.

	December 31, 2021	December 31, 2020
Non-current assets:		
Taiwan	<u>\$ 126,526</u>	154,127

Please refer to note 6(14) for the revenues from external customers for the years ended December 31, 2021 and 2020.

(4) Major customer information

Sales to individual customers representing greater than 10% of the revenues were as follows:

	For the years end December 31,			
		2020		
KDIL	\$	266,021	258,980	
HTL		147,348	118,745	
KIC		99,926	93,624	
	<u>\$</u>	<u> </u>	471,349	

# Solid State System Co., Ltd. Chairman: Jeffrey Lin